

AMD64 Technology

AMD64 Architecture Programmer's Manual Volume 5: 64-Bit Media and x87 FloatingPoint Instructions

Publication No. Revision Date

26569 3.04 September 2003



© 2002, 2003 Advanced Micro Devices, Inc. All rights reserved.

The contents of this document are provided in connection with Advanced Micro Devices, Inc. ("AMD") products. AMD makes no representations or warranties with respect to the accuracy or completeness of the contents of this publication and reserves the right to make changes to specifications and product descriptions at any time without notice. No license, whether express, implied, arising by estoppel or otherwise, to any intellectual property rights is granted by this publication. Except as set forth in AMD's Standard Terms and Conditions of Sale, AMD assumes no liability whatsoever, and disclaims any express or implied warranty, relating to its products including, but not limited to, the implied warranty of merchantability, fitness for a particular purpose, or infringement of any intellectual property right.

AMD's products are not designed, intended, authorized or warranted for use as components in systems intended for surgical implant into the body, or in other applications intended to support or sustain life, or in any other application in which the failure of AMD's product could create a situation where personal injury, death, or severe property or environmental damage may occur. AMD reserves the right to discontinue or make changes to its products at any time without notice.

Trademarks

AMD, the AMD arrow logo, and combinations thereof, and 3DNow! are trademarks, and AMD-K6 is a registered trademark of Advanced Micro Devices, Inc.

MMX is a trademark of Intel Corporation.

Other product names used in this publication are for identification purposes only and may be trademarks of their respective companies.

Contents

Figur	es
Table	esxi
Revis	sion History
Prefa	cexv
	About This Book xv
	Audience xv
	Contact Information xv
	Organization xv
	Definitionsxvi
	Related Documents xxvii
1	64-Bit Media Instruction Reference 1
	CVTPD2PI
	CVTPI2PD
	CVTPI2PS9
	CVTPS2PI11
	CVTTPD2PI
	CVTTPS2PI17
	EMMS20
	FEMMS21
	FNSAVE
	(FSAVE)
	FRSTOR
	FXRSTOR
	FXSAVE
	MASKMOVQ31
	MOVD33
	MOVDQ2Q
	MOVNTQ
	MOVQ
	PACKSSDW
	PACKSSWB
	PACKUSWB
	PADDB
	PADDD
	PADDQ
	PADDSB
	PADDSW
	PADDUSB60
	PADDUSW

26569–Rev. 3.04–September 2003

PADDW	
PAND	
PANDN	. 68
PAVGB	. 70
PAVGUSB	. 72
PAVGW	. 74
PCMPEQB	. 76
PCMPEQD	. 78
PCMPEQW	. 80
PCMPGTB	. 82
PCMPGTD	. 84
PCMPGTW	. 86
PEXTRW	. 88
PF2ID	. 90
PF2IW	. 92
PFACC	. 95
PFADD	. 98
PFCMPEQ	101
PFCMPGE	
PFCMPGT	107
PFMAX	110
PFMIN	113
${\sf PFMUL}\dots\dots\dots\dots\dots\dots\dots$	116
PFNACC	119
PFPNACC	
PFRCP	
PFRCPIT1	128
PFRCPIT2	
PFRSQIT1	
PFRSQRT	
PFSUB	
PFSUBR	
PI2FD	
PI2FW	
PINSRW	
PMADDWD	
PMAXSW	
PMAXUB	
PMINSW	
PMINUB	
PMOVMSKB	
PMULHRW	
PMULHUW	
PMULHW	
PMULLW	
PMULUDQ	
D∩D	17/

	PSADBW	176
	PSHUFW	
	PSLLD	181
	PSLLQ	183
	PSLLW	
	PSRAD	
	PSRAW	
	PSRLD	
	PSRLQ	
	PSRLW	
	PSUBB	
	PSUBD	
	PSUBQ	
	PSUBSB	
	PSUBSW	
	PSUBUSB	
	PSUBUSW	
	PSUBW	
	PSWAPD	
	PUNPCKHBW	
	PUNPCKHDQ	
	PUNPCKHWD	
	PUNPCKLBW	
	PUNPCKLDQPUNPCKLWD	
	PIINP('KIWI)	111
	PXOR	228
2		228
2	PXOR	228 . 231
2	PXOR	228 . 231 232
2	PXOR	228 . 231 232 234
2	PXOR	228 . 231 232 234
2	PXOR x87 Floating-Point Instruction Reference F2XM1 FABS FADDx FBLD	228 . 231 232 234 236
2	PXOR x87 Floating-Point Instruction Reference F2XM1 FABS FADDx FBLD FBSTP	228 . 231 232 234 239 241
2	PXOR x87 Floating-Point Instruction Reference F2XM1 FABS FADDx FBLD	228 . 231 232 234 236 241 243
2	PXOR x87 Floating-Point Instruction Reference F2XM1 FABS FADDx FBLD FBSTP FCHS. FCLEX	228 . 231 232 234 236 241 243
2	PXOR x87 Floating-Point Instruction Reference F2XM1 FABS FADDx FBLD FBSTP FCHS FCLEX (FNCLEX)	228 . 231 232 234 236 243 243
2	PXOR x87 Floating-Point Instruction Reference F2XM1 FABS FADDx FBLD FBSTP FCHS FCLEX (FNCLEX) FCMOVcc	228 . 231 232 236 236 243 243 245
2	PXOR x87 Floating-Point Instruction Reference F2XM1 FABS FADDx FBLD FBSTP FCHS. FCLEX (FNCLEX) FCMOVcc FCOMx	228 . 231 232 234 236 241 243 245 247
2	PXOR x87 Floating-Point Instruction Reference F2XM1 FABS FADDx FBLD FBSTP FCHS FCLEX (FNCLEX) FCMOVcc FCOMx FCOMIx	228 . 231 232 234 236 239 241 243 245 247
2	PXOR x87 Floating-Point Instruction Reference F2XM1 FABS FADDx FBLD FBSTP FCHS FCHS FCLEX (FNCLEX) FCMOVcc FCOMx FCOMIx FCOMIx FCOS	228 . 231 232 234 236 243 243 245 245 252
2	PXOR x87 Floating-Point Instruction Reference F2XM1 FABS FADDx FBLD FBLD FBSTP FCHS FCHS FCLEX (FNCLEX) FCMOVcc FCOMx FCOMIx FCOS FDECSTP	228 . 231 232 236 236 239 241 243 245 245 252 254
2	PXOR x87 Floating-Point Instruction Reference F2XM1 FABS FADDx FBLD FBSTP FCHS FCHS FCLEX (FNCLEX) FCMOVcc FCOMx FCOMIx FCOS FDECSTP FDIVx	228 . 231 232 234 236 243 247 247 246 256 256
2	PXOR x87 Floating-Point Instruction Reference F2XM1 FABS FADDx FBLD FBSTP FCHS FCHS FCLEX (FNCLEX) FCMOVcc FCOMx FCOMIx FCOS FDECSTP FDIVx FDIVX	228 231 232 234 236 243 245 245 256 258 261
2	PXOR x87 Floating-Point Instruction Reference F2XM1 FABS FADDx FBLD FBSTP FCHS FCHS FCLEX (FNCLEX) FCMOVcc FCOMx FCOMIx FCOS FDECSTP FDIVx FDIVX FFREE	228 . 231 232 236 236 243 245 245 252 254 256 258
2	PXOR x87 Floating-Point Instruction Reference F2XM1 FABS FADDx FBLD FBSTP FCHS FCHS FCLEX (FNCLEX) FCMOVcc FCOMx FCOMIx FCOS FDECSTP FDIVx FDIVx FDIVx FFREE FICOMx	
2	PXOR x87 Floating-Point Instruction Reference F2XM1 FABS FADDx FBLD FBSTP FCHS FCHS FCLEX (FNCLEX) FCMOVcc FCOMx FCOMIx FCOS FDECSTP FDIVx FDIVX FFREE FICOMx FFREE FICOMx FILD	
2	PXOR x87 Floating-Point Instruction Reference F2XM1 FABS FADDx FBLD FBSTP FCHS FCHS FCLEX (FNCLEX) FCMOVcc FCOMx FCOMIx FCOS FDECSTP FDIVx FDIVx FDIVx FFREE FICOMx	

26569-Rev. 3.04-September 2003

(FNINIT)		
FISTx		. 273
FLD		. 276
FLD1		. 278
FLDCW		. 279
FLDENV		. 281
FLDL2E		. 283
FLDL2T		. 285
FLDLG2		. 287
FLDLN2		. 289
FLDPI		. 291
FLDZ		. 293
$\mathrm{FMUL}x$. 294
FNOP		
FPATAN		
FPREM		
FPREM1		
FPTAN		
FRNDINT		
FRSTOR		
FSAVE	• •	.010
(FNSAVE)		312
FSCALE		
FSIN		
FSINCOS		
FSQRT		
FST	• •	. 520
FSTP		322
FSTCW	• •	. 522
(FNSTCW)		325
FSTENV	• •	. 323
(FNSTENV)		327
FSTSW	• •	. 321
(FNSTSW)		329
FSUBx		
FSUBRx		
FTST		
FUCOMx.		
FUCOMIX		
FWAIT	• •	. 541
r waii (WAIT)		242
FXAM		
FXAM		
FXCHFXRSTOR		
FXRSIORFXSAVE		
FXTRACT		
FYL2X		. 355

26569—Rev. 3.04—September 2003	AMD 64-Bit Technology

Contents vii

AMD 64-Bit Technology

26569-Rev. 3.04-September 2003

viii Contents

į		
ĮΨ	ur	
	ч	C 3
 - - -		

Figures ix

26569-Rev. 3.04-September 2003

x Figures

Tables

Table 1-1.	Immediate-Byte Operand Encoding for 64-Bit PEXTRW88
Table 1-2.	Numeric Range for PF2ID Results
Table 1-3.	Numeric Range for PF2IW Results93
Table 1-4.	Numeric Range for PFACC Results
Table 1-5.	Numeric Range for the PFADD Results99
Table 1-6.	Numeric Range for the PFCMPEQ Instruction102
Table 1-7.	Numeric Range for the PFCMPGE Instruction105
Table 1-8.	Numeric Range for the PFCMPGT Instruction108
Table 1-9.	Numeric Range for the PFMAX Instruction
Table 1-10.	Numeric Range for the PFMIN Instruction114
Table 1-11.	Numeric Range for the PFMUL Instruction
Table 1-12.	Numeric Range of PFNACC Results
Table 1-13.	Numeric Range of PFPNACC Result (Low Result)123
Table 1-14.	Numeric Range of PFPNACC Result (High Result)123
Table 1-15.	Numeric Range for the PFRCP Result126
Table 1-16.	Numeric Range for the PFRCP Result
Table 1-17.	Numeric Range for the PFSUB Results141
Table 1-18.	Numeric Range for the PFSUBR Results144
Table 1-19.	Immediate-Byte Operand Encoding for 64-Bit PINSRW \dots 150
Table 1-20.	Immediate-Byte Operand Encoding for PSHUFW 179
Table 2-1.	Storing Numbers as Integers
Table 2-2.	Computing Arctangent of Numbers

Tables xi

26569-Rev. 3.04-September 2003

xii Tables

Revision History

Date	Revision	Description
September 2003	3.04	Clarified x87 condition codes for FPREM and FPREM1 instructions. Corrected tables of numeric ranges for results of PF2ID and PF2IW instructions.
April 2003	303	Corrected numerous typos and stylistic errors. Corrected description of FYL2XP1 instruction. Clarified the description of the FXRSTOR instruction.

Chapter: xiii

26569-Rev. 3.04-September 2003

xiv Chapter:

Preface

About This Book

This book is part of a multivolume work entitled the *AMD64 Architecture Programmer's Manual*. This table lists each volume and its order number.

Title	Order No.
Volume 1, Application Programming	24592
Volume 2, System Programming	24593
Volume 3, General-Purpose and System Instructions	24594
Volume 4, 128-Bit Media Instructions	26568
Volume 5, 64-Bit Media and x87 Floating-Point Instructions	26569

Audience

This volume (Volume 5) is intended for all programmers writing application or system software for a processor that implements the x86-64 architecture.

Contact Information

To submit questions or comments concerning this document, contact our technical documentation staff at AMD64.Feedback@amd.com.

Organization

Volumes 3, 4, and 5 describe the AMD64 architecture's instruction set in detail. Together, they cover each instruction's mnemonic syntax, opcodes, functions, affected flags, and possible exceptions.

The AMD64 instruction set is divided into five subsets:

- General-purpose instructions
- System instructions
- 128-bit media instructions

Preface xv

- 64-bit media instructions
- x87 floating-point instructions

Several instructions belong to—and are described identically in—multiple instruction subsets.

This volume describes the 64-bit media and x87 floating-point instructions. The index at the end cross-references topics within this volume. For other topics relating to the AMD64 architecture, and for information on instructions in other subsets, see the tables of contents and indexes of the other volumes.

Definitions

Many of the following definitions assume an in-depth knowledge of the legacy x86 architecture. See "Related Documents" on page xxvii for descriptions of the legacy x86 architecture.

Terms and Notation

In addition to the notation described below, "Opcode-Syntax Notation" in volume 3 describes notation relating specifically to opcodes.

1011b

A binary value—in this example, a 4-bit value.

F0EAh

A hexadecimal value—in this example a 2-byte value.

[1,2)

A range that includes the left-most value (in this case, 1) but excludes the right-most value (in this case, 2).

7-4

A bit range, from bit 7 to 4, inclusive. The high-order bit is shown first.

128-bit media instructions

Instructions that use the 128-bit XMM registers. These are a combination of the SSE and SSE2 instruction sets.

64-bit media instructions

Instructions that use the 64-bit MMX registers. These are primarily a combination of MMX $^{\text{TM}}$ and 3DNow! $^{\text{TM}}$

xvi Preface

instruction sets, with some additional instructions from the SSE and SSE2 instruction sets.

16-bit mode

Legacy mode or compatibility mode in which a 16-bit address size is active. See *legacy mode* and *compatibility mode*.

32-bit mode

Legacy mode or compatibility mode in which a 32-bit address size is active. See *legacy mode* and *compatibility mode*.

64-bit mode

A submode of *long mode*. In 64-bit mode, the default address size is 64 bits and new features, such as register extensions, are supported for system and application software.

#GP(0)

Notation indicating a general-protection exception (#GP) with error code of 0.

absolute

Said of a displacement that references the base of a code segment rather than an instruction pointer. Contrast with *relative*.

biased exponent

The sum of a floating-point value's exponent and a constant bias for a particular floating-point data type. The bias makes the range of the biased exponent always positive, which allows reciprocation without overflow.

byte

Eight bits.

clear

To write a bit value of 0. Compare set.

compatibility mode

A submode of *long mode*. In compatibility mode, the default address size is 32 bits, and legacy 16-bit and 32-bit applications run without modification.

Preface xvii

commit

To irreversibly write, in program order, an instruction's result to software-visible storage, such as a register (including flags), the data cache, an internal write buffer, or memory.

CPL

Current privilege level.

CR0-CR4

A register range, from register CR0 through CR4, inclusive, with the low-order register first.

CR0.PE = 1

Notation indicating that the PE bit of the CR0 register has a value of 1.

direct

Referencing a memory location whose address is included in the instruction's syntax as an immediate operand. The address may be an absolute or relative address. Compare indirect.

dirty data

Data held in the processor's caches or internal buffers that is more recent than the copy held in main memory.

displacement

A signed value that is added to the base of a segment (absolute addressing) or an instruction pointer (relative addressing). Same as *offset*.

doubleword

Two words, or four bytes, or 32 bits.

double quadword

Eight words, or 16 bytes, or 128 bits. Also called *octword*.

DS:rSI

The contents of a memory location whose segment address is in the DS register and whose offset relative to that segment is in the rSI register.

xviii Preface

EFER.LME = 0

Notation indicating that the LME bit of the EFER register has a value of 0.

effective address size

The address size for the current instruction after accounting for the default address size and any address-size override prefix.

effective operand size

The operand size for the current instruction after accounting for the default operand size and any operand-size override prefix.

element

See vector.

exception

An abnormal condition that occurs as the result of executing an instruction. The processor's response to an exception depends on the type of the exception. For all exceptions except 128-bit media SIMD floating-point exceptions and x87 floating-point exceptions, control is transferred to the handler (or service routine) for that exception, as defined by the exception's vector. For floating-point exceptions defined by the IEEE 754 standard, there are both masked and unmasked responses. When unmasked, the exception handler is called, and when masked, a default response is provided instead of calling the handler.

FF /0

Notation indicating that FF is the first byte of an opcode, and a subfield in the second byte has a value of 0.

flush

An often ambiguous term meaning (1) writeback, if modified, and invalidate, as in "flush the cache line," or (2) invalidate, as in "flush the pipeline," or (3) change a value, as in "flush to zero."

GDT

Global descriptor table.

IDT

Interrupt descriptor table.

Preface xix

IGN

Ignore. Field is ignored.

indirect

Referencing a memory location whose address is in a register or other memory location. The address may be an absolute or relative address. Compare *direct*.

IRB

The virtual-8086 mode interrupt-redirection bitmap.

IST

The long-mode interrupt-stack table.

IVT

The real-address mode interrupt-vector table.

LDT

Local descriptor table.

legacy x86

The legacy x86 architecture. See "Related Documents" on page xxvii for descriptions of the legacy x86 architecture.

legacy mode

An operating mode of the AMD64 architecture in which existing 16-bit and 32-bit applications and operating systems run without modification. A processor implementation of the AMD64 architecture can run in either *long mode* or *legacy mode*. Legacy mode has three submodes, *real mode*, *protected mode*, and *virtual-8086 mode*.

long mode

An operating mode unique to the AMD64 architecture. A processor implementation of the AMD64 architecture can run in either *long mode* or *legacy mode*. Long mode has two submodes, *64-bit mode* and *compatibility mode*.

lsb

Least-significant bit.

LSB

Least-significant byte.

xx Preface

main memory

Physical memory, such as RAM and ROM (but not cache memory) that is installed in a particular computer system.

mask

(1) A control bit that prevents the occurrence of a floatingpoint exception from invoking an exception-handling routine. (2) A field of bits used for a control purpose.

MBZ

Must be zero. If software attempts to set an MBZ bit to 1, a general-protection exception (#GP) occurs.

memory

Unless otherwise specified, main memory.

ModRM

A byte following an instruction opcode that specifies address calculation based on mode (Mod), register (R), and memory (M) variables.

moffset

A 16, 32, or 64-bit offset that specifies a memory operand directly, without using a ModRM or SIB byte.

msb

Most-significant bit.

MSB

Most-significant byte.

multimedia instructions

A combination of 128-bit media instructions and 64-bit media instructions.

octword

Same as double quadword.

offset

Same as displacement.

overflow

The condition in which a floating-point number is larger in magnitude than the largest, finite, positive or negative

Preface xxi

number that can be represented in the data-type format being used.

packed

See vector.

PAE

Physical-address extensions.

physical memory

Actual memory, consisting of main memory and cache.

probe

A check for an address in a processor's caches or internal buffers. *External probes* originate outside the processor, and *internal probes* originate within the processor.

protected mode

A submode of legacy mode.

quadword

Four words, or eight bytes, or 64 bits.

RAZ

Read as zero (0), regardless of what is written.

real-address mode

See real mode.

real mode

A short name for *real-address mode*, a submode of *legacy mode*.

relative

Referencing with a displacement (also called offset) from an instruction pointer rather than the base of a code segment. Contrast with *absolute*.

REX

An instruction prefix that specifies a 64-bit operand size and provides access to additional registers.

RIP-relative addressing

Addressing relative to the 64-bit RIP instruction pointer.

xxii Preface

set

To write a bit value of 1. Compare *clear*.

SIB

A byte following an instruction opcode that specifies address calculation based on scale (S), index (I), and base (B).

SIMD

Single instruction, multiple data. See vector.

SSE

Streaming SIMD extensions instruction set. See 128-bit media instructions and 64-bit media instructions.

SSE2

Extensions to the SSE instruction set. See 128-bit media instructions and 64-bit media instructions.

sticky bit

A bit that is set or cleared by hardware and that remains in that state until explicitly changed by software.

TOP

The x87 top-of-stack pointer.

TPR

Task-priority register (CR8).

TSS

Task-state segment.

underflow

The condition in which a floating-point number is smaller in magnitude than the smallest nonzero, positive or negative number that can be represented in the data-type format being used.

vector

(1) A set of integer or floating-point values, called *elements*, that are packed into a single operand. Most of the 128-bit and 64-bit media instructions use vectors as operands. Vectors are also called *packed* or *SIMD* (single-instruction multiple-data) operands.

Preface xxiii

(2) An index into an interrupt descriptor table (IDT), used to access exception handlers. Compare *exception*.

virtual-8086 mode

A submode of legacy mode.

word

Two bytes, or 16 bits.

*x*86

See *legacy* x86.

Registers

In the following list of registers, the names are used to refer either to a given register or to the contents of that register:

AH-DH

The high 8-bit AH, BH, CH, and DH registers. Compare *AL-DL*.

AL-DL

The low 8-bit AL, BL, CL, and DL registers. Compare *AH–DH*.

AL-r15B

The low 8-bit AL, BL, CL, DL, SIL, DIL, BPL, SPL, and R8B-R15B registers, available in 64-bit mode.

BP

Base pointer register.

CRn

Control register number n.

CS

Code segment register.

eAX-eSP

The 16-bit AX, BX, CX, DX, DI, SI, BP, and SP registers or the 32-bit EAX, EBX, ECX, EDX, EDI, ESI, EBP, and ESP registers. Compare *rAX-rSP*.

EBP

Extended base pointer register.

EFER

Extended features enable register.

xxiv Preface

eFLAGS

16-bit or 32-bit flags register. Compare *rFLAGS*.

EFLAGS

32-bit (extended) flags register.

eIP

16-bit or 32-bit instruction-pointer register. Compare *rIP*.

EIP

32-bit (extended) instruction-pointer register.

FLAGS

16-bit flags register.

GDTR

Global descriptor table register.

GPRs

General-purpose registers. For the 16-bit data size, these are AX, BX, CX, DX, DI, SI, BP, and SP. For the 32-bit data size, these are EAX, EBX, ECX, EDX, EDI, ESI, EBP, and ESP. For the 64-bit data size, these include RAX, RBX, RCX, RDX, RDI, RSI, RBP, RSP, and R8–R15.

IDTR

Interrupt descriptor table register.

IP

16-bit instruction-pointer register.

LDTR

Local descriptor table register.

MSR

Model-specific register.

r8-r15

The 8-bit R8B-R15B registers, or the 16-bit R8W-R15W registers, or the 32-bit R8D-R15D registers, or the 64-bit R8-R15 registers.

rAX-rSP

The 16-bit AX, BX, CX, DX, DI, SI, BP, and SP registers, or the 32-bit EAX, EBX, ECX, EDX, EDI, ESI, EBP, and ESP registers, or the 64-bit RAX, RBX, RCX, RDX, RDI, RSI,

RBP, and RSP registers. Replace the placeholder *r* with nothing for 16-bit size, "E" for 32-bit size, or "R" for 64-bit size.

RAX

64-bit version of the EAX register.

RBP

64-bit version of the EBP register.

RBX

64-bit version of the EBX register.

RCX

64-bit version of the ECX register.

RDI

64-bit version of the EDI register.

RDX

64-bit version of the EDX register.

rFLAGS

16-bit, 32-bit, or 64-bit flags register. Compare *RFLAGS*.

RFLAGS

64-bit flags register. Compare *rFLAGS*.

rIP

16-bit, 32-bit, or 64-bit instruction-pointer register. Compare *RIP*.

RIP

64-bit instruction-pointer register.

RSI

64-bit version of the ESI register.

RSP

64-bit version of the ESP register.

SP

Stack pointer register.

SS

Stack segment register.

xxvi Preface

TPR

Task priority register, a new register introduced in the AMD64 architecture to speed interrupt management.

TR

Task register.

Endian Order

The x86 and AMD64 architectures address memory using littleendian byte-ordering. Multibyte values are stored with their least-significant byte at the lowest byte address, and they are illustrated with their least significant byte at the right side. Strings are illustrated in reverse order, because the addresses of their bytes increase from right to left.

Related Documents

- Peter Abel, *IBM PC Assembly Language and Programming*, Prentice-Hall, Englewood Cliffs, NJ, 1995.
- Rakesh Agarwal, 80x86 Architecture & Programming: Volume II, Prentice-Hall, Englewood Cliffs, NJ, 1991.
- AMD, *AMD-K6*TM *MMX*TM *Enhanced Processor Multimedia Technology*, Sunnyvale, CA, 2000.
- AMD, *3DNow!*TM *Technology Manual*, Sunnyvale, CA, 2000.
- AMD, *AMD Extensions to the 3DNow!*TM *and MMX*TM *Instruction Sets*, Sunnyvale, CA, 2000.
- Don Anderson and Tom Shanley, *Pentium Processor System Architecture*, Addison-Wesley, New York, 1995.
- Nabajyoti Barkakati and Randall Hyde, *Microsoft Macro Assembler Bible*, Sams, Carmel, Indiana, 1992.
- Barry B. Brey, 8086/8088, 80286, 80386, and 80486 Assembly Language Programming, Macmillan Publishing Co., New York, 1994.
- Barry B. Brey, *Programming the 80286*, 80386, 80486, and *Pentium Based Personal Computer*, Prentice-Hall, Englewood Cliffs, NJ, 1995.
- Ralf Brown and Jim Kyle, *PC Interrupts*, Addison-Wesley, New York, 1994.
- Penn Brumm and Don Brumm, 80386/80486 Assembly Language Programming, Windcrest McGraw-Hill, 1993.
- Geoff Chappell, DOS Internals, Addison-Wesley, New York, 1994.

Preface xxvii

- Chips and Technologies, Inc. Super386 DX Programmer's Reference Manual, Chips and Technologies, Inc., San Jose, 1992.
- John Crawford and Patrick Gelsinger, *Programming the* 80386, Sybex, San Francisco, 1987.
- Cyrix Corporation, 5x86 Processor BIOS Writer's Guide, Cyrix Corporation, Richardson, TX, 1995.
- Cyrix Corporation, *M1 Processor Data Book*, Cyrix Corporation, Richardson, TX, 1996.
- Cyrix Corporation, MX Processor MMX Extension Opcode Table, Cyrix Corporation, Richardson, TX, 1996.
- Cyrix Corporation, *MX Processor Data Book*, Cyrix Corporation, Richardson, TX, 1997.
- Ray Duncan, Extending DOS: A Programmer's Guide to Protected-Mode DOS, Addison Wesley, NY, 1991.
- William B. Giles, Assembly Language Programming for the Intel 80xxx Family, Macmillan, New York, 1991.
- Frank van Gilluwe, *The Undocumented PC*, Addison-Wesley, New York, 1994.
- John L. Hennessy and David A. Patterson, *Computer Architecture*, Morgan Kaufmann Publishers, San Mateo, CA, 1996.
- Thom Hogan, *The Programmer's PC Sourcebook*, Microsoft Press, Redmond, WA, 1991.
- Hal Katircioglu, *Inside the 486*, *Pentium, and Pentium Pro*, Peer-to-Peer Communications, Menlo Park, CA, 1997.
- IBM Corporation, 486SLC Microprocessor Data Sheet, IBM Corporation, Essex Junction, VT, 1993.
- IBM Corporation, 486SLC2 Microprocessor Data Sheet, IBM Corporation, Essex Junction, VT, 1993.
- IBM Corporation, 80486DX2 Processor Floating Point Instructions, IBM Corporation, Essex Junction, VT, 1995.
- IBM Corporation, 80486DX2 Processor BIOS Writer's Guide, IBM Corporation, Essex Junction, VT, 1995.
- IBM Corporation, *Blue Lightening 486DX2 Data Book*, IBM Corporation, Essex Junction, VT, 1994.
- Institute of Electrical and Electronics Engineers, *IEEE Standard for Binary Floating-Point Arithmetic*, ANSI/IEEE Std 754-1985.

xxviii Preface

- Institute of Electrical and Electronics Engineers, *IEEE* Standard for Radix-Independent Floating-Point Arithmetic, ANSI/IEEE Std 854-1987.
- Muhammad Ali Mazidi and Janice Gillispie Mazidi, 80X86 IBM PC and Compatible Computers, Prentice-Hall, Englewood Cliffs, N.J., 1997.
- Hans-Peter Messmer, *The Indispensable Pentium Book*, Addison-Wesley, New York, 1995.
- Karen Miller, An Assembly Language Introduction to Computer Architecture: Using the Intel Pentium, Oxford University Press, New York, 1999.
- Stephen Morse, Eric Isaacson, and Douglas Albert, *The* 80386/387 *Architecture*, John Wiley & Sons, New York, 1987.
- NexGen Inc., *Nx586 Processor Data Book*, NexGen Inc., Milpitas, CA, 1993.
- NexGen Inc., *Nx686 Processor Data Book*, NexGen Inc., Milpitas, CA, 1994.
- Bipin Patwardhan, *Introduction to the Streaming SIMD Extensions in the Pentium III*, www.x86.org/articles/sse_pt1/simd1.htm, June, 2000.
- Peter Norton, Peter Aitken, and Richard Wilton, *PC Programmer's Bible*, Microsoft Press, Redmond, WA, 1993.
- PharLap 386\ASM Reference Manual, Pharlap, Cambridge MA, 1993.
- PharLap TNT DOS-Extender Reference Manual, Pharlap, Cambridge MA, 1995.
- Sen-Cuo Ro and Sheau-Chuen Her, *i386/i486 Advanced Programming*, Van Nostrand Reinhold, New York, 1993.
- Jeffrey P. Royer, *Introduction to Protected Mode Programming*, course materials for an onsite class, 1992.
- Tom Shanley, *Protected Mode System Architecture*, Addison Wesley, NY, 1996.
- SGS-Thomson Corporation, 80486DX Processor SMM Programming Manual, SGS-Thomson Corporation, 1995.
- Walter A. Triebel, *The 80386DX Microprocessor*, Prentice-Hall, Englewood Cliffs, NJ, 1992.
- John Wharton, *The Complete x86*, MicroDesign Resources, Sebastopol, California, 1994.
- Web sites and newsgroups:

Preface xxix

- www.amd.com
- news.comp.arch
- news.comp.lang.asm.x86
- news.intel.microprocessors
- news.microsoft

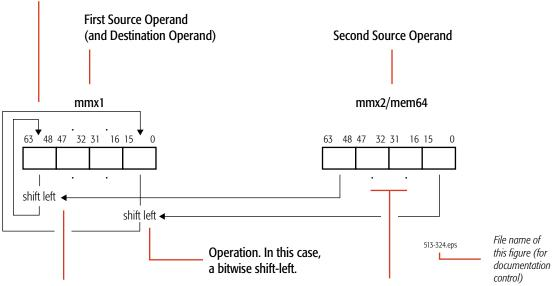
XXX Preface

1 64-Bit Media Instruction Reference

This chapter describes the function, mnemonic syntax, opcodes, affected flags, and possible exceptions generated by the 64-bit media instructions. These instructions operate on data located in the 64-bit MMX registers. Most of the instructions operate in parallel on sets of packed elements called *vectors*, although some operate on scalars. The instructions define both integer and floating-point operations, and include the legacy MMXTM instructions, the 3DNow!TM instructions, and the AMD extensions to the MMX and 3DNow! instruction sets.

Each instruction that performs a vector (packed) operation is illustrated with a diagram. Figure 1-1 on page 2 shows the conventions used in these diagrams. The particular diagram shows the PSLLW (packed shift left logical words) instruction.

Arrowheads going to a source operand indicate the writing of the result. In this case, the result is written to the first source operand, which is also the destination operand.



Arrowheads coming *from* a source operand indicate that the source operand provides a *control function*. In this case, the second source operand specifies the *number* of bits to shift, and the first source operand specifies the *data* to be shifted.

Ellipses indicate that the operation is repeated for each element of the source vectors. In this case, there are 4 elements in each source vector, so the operation is performed 4 times, in parallel.

Figure 1-1. Diagram Conventions for 64-Bit Media Instructions

Gray areas in diagrams indicate unmodified operand bits.

Like the 128-bit media instructions, many of the 64-bit instructions independently and simultaneously perform a single operation on multiple elements of a vector and are thus classified as *single-instruction*, *multiple-data* (SIMD) instructions. A few 64-bit media instructions convert operands in MMX registers to operands in GPR, XMM, or x87 registers (or vice versa), or save or restore MMX state, or reset x87 state.

Hardware support for a specific 64-bit media instruction depends on the presence of at least one of the following CPUID functions:

■ MMX Instructions, indicated by bit 23 of CPUID standard function 1 and extended function 8000_0001h.

- AMD Extensions to MMX Instructions, indicated by bit 22 of CPUID extended function 8000 0001h.
- SSE, indicated by bit 25 of CPUID standard function 1.
- SSE2, indicated by bit 26 of CPUID standard function 1.
- AMD 3DNow! Instructions, indicated by bit 31 of CPUID extended function 8000 0001h.
- AMD Extensions to 3DNow! Instructions, indicated by bit 30 of CPUID extended function 8000 0001h.
- FXSAVE and FXRSTOR, indicated by bit 24 of CPUID standard function 1 and extended function 8000_0001h.

The 64-bit media instructions can be used in legacy mode or long mode. Their use in long mode is available if the following CPUID function is set:

■ Long Mode, indicated by bit 29 of CPUID extended function 8000_0001h.

Compilation of 64-bit media programs for execution in 64-bit mode offers four primary advantages: access to the eight extended, 64-bit general-purpose registers (for a register set consisting of GPR0–GPR15), access to the eight extended XMM registers (for a register set consisting of XMM0–XMM15), access to the 64-bit virtual address space, and access to the RIP-relative addressing mode.

For further information, see:

- "64-Bit Media Programming" in volume 1.
- "Summary of Registers and Data Types" in volume 3.
- "Notation" in volume 3.
- "Instruction Prefixes" in volume 3.

CVTPD2PI

Convert Packed Double-Precision Floating-Point to Packed Doubleword Integers

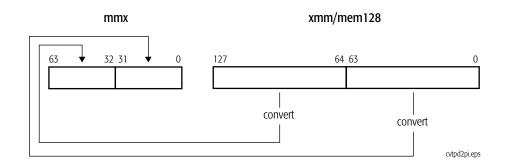
Converts two packed double-precision floating-point values in an XMM register or a 128-bit memory location to two packed 32-bit signed integer values and writes the converted values in an MMX register.

Mnemonic Opcode Description

CVTPD2PI mmx, xmm2/mem128

66 0F 2D /r

Converts packed double-precision floating-point values in an XMM register or 128-bit memory location to packed doubleword integers values in the destination MMX register.



If the result of the conversion is an inexact value, the value is rounded as specified by the rounding control bits (RC) in the MXCSR register. If the floating-point value is a NaN, infinity, or if the result of the conversion is larger than the maximum signed doubleword $(-2^{31} \text{ to } +2^{31} - 1)$, the instruction returns the 32-bit indefinite integer value (8000 0000h) when the invalid-operation exception (IE) is masked.

Related Instructions

CVTDQ2PD, CVTPD2DQ, CVTPI2PD, CVTSD2SI, CVTSI2SD, CVTTPD2DQ, CVTTPD2PI, CVTTSD2SI

rFLAGS Affected

None

4 CVTPD2PI

MXCSR Flags Affected

FZ	R	C	PM	UM	OM	ZM	DM	IM	DAZ	PE	UE	OE	ZE	DE	IE
										М					M
15	14	13	12	11	10	9	8	7	6	5	4	3	2	1	0

Note:

A flag that can be set to one or zero is M (modified). Unaffected flags are blank.

Exceptions

F	D '	Virtual	Durate et 1	Course of Franchisco
Exception	Real	8086	Protected	Cause of Exception
Invalid opcode, #UD	X	X	Х	The SSE2 instructions are not supported, as indicated by bit 26 of CPUID standard function 1.
	X	X	Х	The emulate bit (EM) of CR0 was set to 1.
	Х	X	Х	The operating-system FXSAVE/FXRSTOR support bit (OSFXSR) of CR4 was cleared to 0.
	Х	X	Х	There was an unmasked SIMD floating-point exception while CR4.OSXMMEXCPT = 0. See SIMD Floating-Point Exceptions, below, for details.
D ' ' 'I I WANA				-
Device not available, #NM	X	Х	Х	The task-switch bit (TS) of CR0 was set to 1.
Stack, #SS	Х	Х	Х	A memory address exceeded the stack segment limit or was non-canonical.
General protection, #GP	Х	Х	Х	A memory address exceeded a data segment limit or was non-canonical.
			Х	A null data segment was used to reference memory.
	Х	X	Х	The memory operand was not aligned on a 16-byte boundary.
Page fault, #PF		Χ	Х	A page fault resulted from the execution of the instruction.
x87 floating-point exception pending, #MF	Х	Х	Х	An exception is pending due to an x87 floating-point instruction.
SIMD Floating-Point Exception, #XF	Х	X	Х	There was an unmasked SIMD floating-point exception while CR4.OSXMMEXCPT = 1. See SIMD Floating-Point Exceptions, below, for details.

CVTPD2PI 5

Exception	Real	Virtual 8086	Protected	Cause of Exception
	Point Exceptions			
Invalid-operation exception (IE)	Х	Х	Х	A source operand was an SNaN value, a QNaN value, or ±infinity.
	Х	X	Х	A source operand was too large to fit in the destination format.
Precision exception (PE)	Х	Х	Х	A result could not be represented exactly in the destination format.

6 CVTPD2PI

CVTPI2PD

Convert Packed Doubleword Integers to Packed Double-Precision Floating-Point

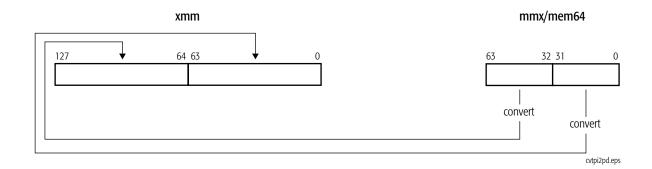
Converts two packed 32-bit signed integer values in an MMX register or a 64-bit memory location to two double-precision floating-point values and writes the converted values in an XMM register.

Mnemonic Opcode Description

CVTPI2PD xmm, mmx/mem64

66 0F 2A /r

Converts two packed doubleword integer values in an MMX register or 64-bit memory location to two packed double-precision floating-point values in the destination XMM register.



Related Instructions

CVTDQ2PD, CVTPD2DQ, CVTPD2PI, CVTSD2SI, CVTSI2SD, CVTTPD2DQ, CVTTPD2PI, CVTTSD2SI

rFLAGS Affected

None

MXCSR Flags Affected

Exceptions

Exception	Real	Virtual 8086	Protected	Cause of Exception
Invalid opcode, #UD	Х	Х	Х	The SSE2 instructions are not supported, as indicated by bit 26 of CPUID standard function 1.
	Х	х	Х	The emulate bit (EM) of CR0 was set to 1.
	Х	Х	Х	The operating-system FXSAVE/FXRSTOR support bit (OSFXSR) of CR4 was cleared to 0.
Device not available, #NM	Χ	Х	Х	The task-switch bit (TS) of CR0 was set to 1.
Stack, #SS	Х	Х	Х	A memory address exceeded the stack segment limit or was non-canonical.
General protection, #GP	Х	Х	Х	A memory address exceeded a data segment limit or was non-canonical.
			Х	A null data segment was used to reference memory.
Page fault, #PF		Х	Х	A page fault resulted from the execution of the instruction.
x87 floating-point exception pending, #MF	Х	Х	Х	An exception was pending due to an x87 floating-point instruction.
Alignment check, #AC		Х	Х	An unaligned memory reference was performed while alignment checking was enabled.

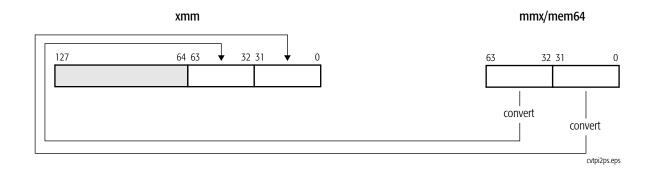
8 CVTPI2PD

CVTPI2PS

Convert Packed Doubleword Integers to Packed Single-Precision Floating-Point

Converts two packed 32-bit signed integer values in an MMX register or a 64-bit memory location to two single-precision floating-point values and writes the converted values in the low-order 64 bits of an XMM register. The high-order 64 bits of the XMM register are not modified.

Mnemonic	Opcode	Description
CVTPI2PS xmm, mmx/mem64	0F 2A /r	Converts packed doubleword integer values in an MMX register or 64-bit memory location to single-precision floating-point values in the destination XMM register.



Related Instructions

CVTDQ2PS, CVTPS2DQ, CVTPS2PI, CVTSI2SS, CVTSS2SI, CVTTPS2DQ, CVTTPS2PI, CVTTSS2SI

rFLAGS Affected

MXCSR Flags Affected

FZ	R	C	PM	UM	OM	ZM	DM	IM	DAZ	PE	UE	OE	ZE	DE	IE
										М					
15	14	13	12	11	10	9	8	7	6	5	4	3	2	1	0

Note:

A flag that can be set to one or zero is M (modified). Unaffected flags are blank.

Exceptions

Exception	Real	Virtual 8086	Protected	Cause of Exception
Invalid opcode, #UD	Х	Х	Х	The SSE instructions are not supported, as indicated by bit 25 of CPUID standard function 1.
	Х	х	Х	The emulate bit (EM) of CR0 was set to 1.
	Х	Х	Х	The operating-system FXSAVE/FXRSTOR support bit (OSFXSR) of CR4 was cleared to 0.
	Х	Х	Х	There was an unmasked SIMD floating-point exception while CR4.OSXMMEXCPT = 0. See SIMD Floating-Point Exceptions, below, for details.
Device not available, #NM	Х	Х	Х	The task-switch bit (TS) of CR0 was set to 1.
Stack, #SS	Х	Х	Х	A memory address exceeded the stack segment limit or was non-canonical.
General protection, #GP	Х	Х	Х	A memory address exceeded a data segment limit or was non-canonical.
			Х	A null data segment was used to reference memory
Page fault, #PF		Х	Х	A page fault resulted from the execution of the instruction.
x87 floating-point exception pending, #MF	Х	Х	Х	An exception was pending due to an x87 floating-point instruction.
Alignment check, #AC		Х	Х	An unaligned memory reference was performed while alignment checking was enabled.
SIMD Floating-Point Exception, #XF	Х	Х	Х	There was an unmasked SIMD floating-point exception while CR4.OSXMMEXCPT = 1. See SIMD Floating-Point Exceptions, below, for details.
		SIN	AD Floating-	Point Exceptions
Precision exception (PE)	Х	Х	Х	A result could not be represented exactly in the destination format.

10 CVTPI2PS

CVTPS2PI

Convert Packed Single-Precision Floating-Point to Packed Doubleword Integers

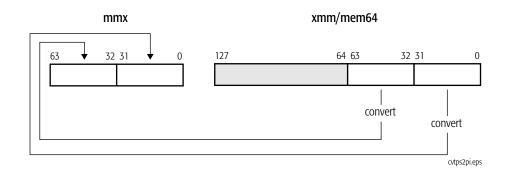
Converts two packed single-precision floating-point values in the low-order 64 bits of an XMM register or a 64-bit memory location to two packed 32-bit signed integers and writes the converted values in an MMX register.

Mnemonic Opcode Description

CVTPS2PI mmx, xmm/mem64

0F 2D /r

Converts packed single-precision floating-point values in an XMM register or 64-bit memory location to packed doubleword integers in the destination MMX register.



If the result of the conversion is an inexact value, the value is rounded as specified by the rounding control bits (RC) in the MXCSR register. If the floating-point value is a NaN, infinity, or if the result of the conversion is larger than the maximum signed doubleword $(-2^{31} \text{ to } +2^{31} -1)$, the instruction returns the 32-bit indefinite integer value (8000_000h) when the invalid-operation exception (IE) is masked.

Related Instructions

CVTDQ2PS, CVTPI2PS, CVTPS2DQ, CVTSI2SS, CVTSS2SI, CVTTPS2DQ, CVTTPS2PI, CVTTSS2SI

rFLAGS Affected

MXCSR Flags Affected

FZ	R	C	PM	UM	OM	ZM	DM	IM	DAZ	PE	UE	OE	ZE	DE	IE
										М					M
15	14	13	12	11	10	9	8	7	6	5	4	3	2	1	0

Note:

A flag that can be set to one or zero is M (modified). Unaffected flags are blank.

Exceptions

Evention	Dool	Virtual	Duetested	Course of Europhian
Exception	Real	8086	Protected	Cause of Exception
Invalid opcode, #UD	Х	X	Х	The SSE instructions are not supported, as indicated by bit 25 of CPUID standard function 1.
	X	X	Х	The emulate bit (EM) of CR0 was set to 1.
	Х	X	х	The operating-system FXSAVE/FXRSTOR support bit (OSFXSR) of CR4 was cleared to 0.
	X	X	Х	There was an unmasked SIMD floating-point exception while CR4.OSXMMEXCPT = 0. See SIMD Floating-Point Exceptions, below, for details.
Device not available, #NM	Х	Х	Х	The task-switch bit (TS) of CR0 was set to 1.
Stack, #SS	Х	X	Х	A memory address exceeded the stack segment limit or was non-canonical.
General protection, #GP	Х	Х	Х	A memory address exceeded a data segment limit or was non-canonical.
			Х	A null data segment was used to reference memory.
Page fault, #PF		Х	Х	A page fault resulted from the execution of the instruction.
x87 floating-point exception pending, #MF	Х	Х	Х	An exception was pending due to an x87 floating-point instruction.
Alignment check, #AC		Χ	Х	An unaligned memory reference was performed while alignment checking was enabled.
SIMD Floating-Point Exception, #XF	Х	Х	Х	There was an unmasked SIMD floating-point exception while CR4.OSXMMEXCPT = 1. See SIMD Floating-Point Exceptions, below, for details.

12 CVTPS2PI

Exception	Real	Virtual 8086	Protected	Cause of Exception
		SIN	ID Floating-P	oint Exceptions
Invalid-operation exception (IE)	Х	Х	Х	A source operand was an SNaN value, a QNaN value, or ±infinity.
	Х	Х	Х	A source operand was too large to fit in the destination format.
Precision exception (PE)	Х	Х	Х	A result could not be represented exactly in the destination format.

CVTTPD2PI

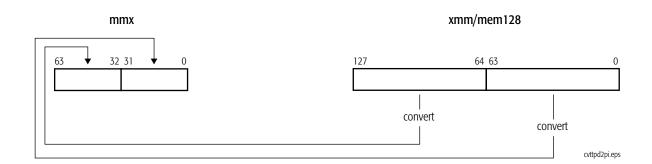
Convert Packed Double-Precision Floating-Point to Packed Doubleword Integers, Truncated

Converts two packed double-precision floating-point values in an XMM register or a 128-bit memory location to two packed 32-bit signed integer values and writes the converted values in an MMX register.

Mnemonic Opcode Description

CVTPD2PI mmx, xmm/mem128 66 0F 2C/r

Converts packed double-precision floating-point values in an XMM register or 128-bit memory location to packed doubleword integer values in the destination MMX register. Inexact results are truncated.



If the result of the conversion is an inexact value, the value is truncated (rounded toward zero). If the floating-point value is a NaN, infinity, or if the result of the conversion is larger than the maximum signed doubleword $(-2^{31} \text{ to } +2^{31} -1)$, the instruction returns the 32-bit indefinite integer value (8000_000h) when the invalid-operation exception (IE) is masked.

Related Instructions

CVTDQ2PD, CVTPD2DQ, CVTPD2PI, CVTPI2PD, CVTSD2SI, CVTSI2SD, CVTTPD2DQ, CVTTSD2SI

rFLAGS Affected

MXCSR Flags Affected

FZ	R	C	PM	UM	OM	ZM	DM	IM	DAZ	PE	UE	OE	ZE	DE	IE
										М					M
15	14	13	12	11	10	9	8	7	6	5	4	3	2	1	0

Note:

A flag that can be set to one or zero is M (modified). Unaffected flags are blank.

Exceptions

Exception	Real	Virtual 8086	Protected	Cause of Exception
Invalid opcode, #UD	X	Х	Х	The SSE2 instructions are not supported, as indicated by bit 26 of CPUID standard function 1.
	Х	Х	Х	The emulate bit (EM) of CR0 was set to 1.
	Х	Х	Х	The operating-system FXSAVE/FXRSTOR support bit (OSFXSR) of CR4 was cleared to 0.
	Х	X	Х	There was an unmasked SIMD floating-point exception while CR4.OSXMMEXCPT = 0. See SIMD Floating-Point Exceptions, below, for details.
Device not available, #NM	Χ	Х	Х	The task-switch bit (TS) of CR0 was set to 1.
Stack, #SS	Х	Х	Х	A memory address exceeded the stack segment limit or was non-canonical.
General protection, #GP	Х	Х	Х	A memory address exceeded a data segment limit or was non-canonical.
			Х	A null data segment was used to reference memory.
	Х	Х	Х	The memory operand was not aligned on a 16-byte boundary.
Page fault, #PF		Х	Х	A page fault resulted from the execution of the instruction.
x87 floating-point exception pending, #MF	Х	Х	Х	An exception is pending due to an x87 floating-point instruction.
SIMD Floating-Point Exception, #XF	Х	Х	Х	There was an unmasked SIMD floating-point exception while CR4.OSXMMEXCPT = 1. See SIMD Floating-Point Exceptions, below, for details.

Exception	Real	Virtual 8086	Protected	Cause of Exception
		SIM	D Floating-	Point Exceptions
Invalid-operation exception (IE)	Х	Х	Х	A source operand was an SNaN value, a QNaN value, or ±infinity.
	Х	X	Х	A source operand was too large to fit in the destination format.
Precision exception (PE)	Х	Х	Х	A result could not be represented exactly in the destination format.

16 CVTTPD2PI

CVTTPS2PI

Convert Packed Single-Precision Floating-Point to Packed Doubleword Integers, Truncated

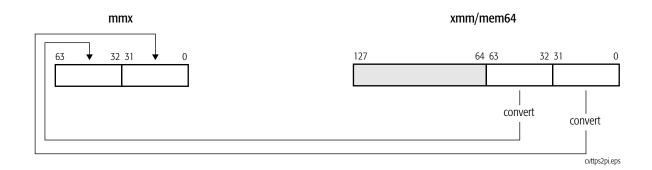
Converts two packed single-precision floating-point values in the low-order 64 bits of an XMM register or a 64-bit memory location to two packed 32-bit signed integer values and writes the converted values in an MMX register.

Mnemonic Opcode Description

CVTTPS2PI mmx xmm/mem64

0F 2C/r

Converts packed single-precision floating-point values in an XMM register or 64-bit memory location to doubleword integer values in the destination MMX register. Inexact results are truncated.



If the result of the conversion is an inexact value, the value is truncated (rounded toward zero). If the floating-point value is a NaN, infinity, or if the result of the conversion is larger than the maximum signed doubleword (-2^{31} to $+2^{31}-1$), the instruction returns the 32-bit indefinite integer value (8000_0000h) when the invalid-operation exception (IE) is masked.

Related Instructions

CVTDQ2PS, CVTPI2PS, CVTPS2DQ, CVTPS2PI, CVTSI2SS, CVTSS2SI, CVTTPS2DQ, CVTTSS2SI

rFLAGS Affected

MXCSR Flags Affected

FZ	R	C	PM	UM	OM	ZM	DM	IM	DAZ	PE	UE	OE	ZE	DE	IE
										М					M
15	14	13	12	11	10	9	8	7	6	5	4	3	2	1	0

Note:

A flag that can be set to one or zero is M (modified). Unaffected flags are blank.

Exceptions

Exception	Real	Virtual 8086	Protected	Cause of Exception
Invalid opcode, #UD	Х	Х	Х	The SSE instructions are not supported, as indicated by bit 25 of CPUID standard function 1.
	Х	Χ	Х	The emulate bit (EM) of CR0 was set to 1.
	Х	X	Х	The operating-system FXSAVE/FXRSTOR support bit (OSFXSR) of CR4 was cleared to 0.
	X	X	х	There was an unmasked SIMD floating-point exception while CR4.OSXMMEXCPT = 0. See SIMD Floating-Point Exceptions, below, for details.
Device not available, #NM	Х	Х	Х	The task-switch bit (TS) of CR0 was set to 1.
Stack, #SS	Х	Х	Х	A memory address exceeded the stack segment limit or was non-canonical.
General protection, #GP	Х	Х	Х	A memory address exceeded a data segment limit or was non-canonical.
			Х	A null data segment was used to reference memory.
Page fault, #PF		Х	Х	A page fault resulted from the execution of the instruction.
x87 floating-point exception pending, #MF	Х	Х	Х	An exception was pending due to an x87 floating-point instruction.
Alignment check, #AC		Х	Х	An unaligned memory reference was performed while alignment checking was enabled.
SIMD Floating-Point Exception, #XF	Х	Х	Х	There was an unmasked SIMD floating-point exception while CR4.OSXMMEXCPT = 1. See SIMD Floating-Point Exceptions, below, for details.

18 CVTTPS2PI

Exception	Real	Virtual 8086	Protected	Cause of Exception	
SIMD Floating-Point Exceptions					
Invalid-operation exception (IE)	Х	Х	Х	A source operand was an SNaN value, a QNaN value, or ±infinity.	
	Х	X	Х	A source operand was too large to fit in the destination format.	
Precision exception (PE)	Х	Х	Х	A result could not be represented exactly in the destination format.	

EMMS

Exit Multimedia State

Clears the MMX state by setting the state of the x87 stack registers to *empty* (tag-bit encoding of all 1s for all MMX registers) indicating that the contents of the registers are available for a new procedure, such as an x87 floating-point procedure. This setting of the tag bits is referred to as "clearing the MMX state".

Because the MMX registers and tag word are shared with the x87 floating-point instructions, software should execute an EMMS instruction to clear the MMX state before executing code that includes x87 floating-point instructions.

The functions of the EMMS and FEMMS instructions are identical.

For details about the setting of x87 tag bits, see "Media and x87 Processor State" in volume 2.

Mnemonic	Opcode	Description
EMMS	0F 77	Clears the MMX state.

Related Instructions

FEMMS (a 3DNow! instruction)

rFLAGS Affected

None

Exceptions

		Virtual		
Exception	Real	8086	Protected	Cause of Exception
Invalid opcode, #UD	Х	Х	Х	The emulate bit (EM) of CR0 was set to 1.
	Х	Х	Х	The MMX™ instructions are not supported, as indicated by bit 23 in CPUID standard function 1 or extended function 8000_0001h.
Device not available, #NM	Х	Х	Х	The task-switch bit (TS) of CR0 was set to 1.
x87 floating-point exception pending, #MF	Х	Х	Х	An unmasked x87 floating-point exception was pending.

20 EMMS

FEMMS

Fast Exit Multimedia State

Clears the MMX state by setting the state of the x87 stack registers to *empty* (tag-bit encoding of all 1s for all MMX registers) indicating that the contents of the registers are available for a new procedure, such as an x87 floating-point procedure. This setting of the tag bits is referred to as "clearing the MMX state".

Because the MMX registers and tag word are shared with the x87 floating-point instructions, software should execute an EMMS or FEMMS instruction to clear the MMX state before executing code that includes x87 floating-point instructions.

FEMMS is a 3DNow! instruction. The functions of the FEMMS and EMMS instructions are identical. The FEMMS instruction is supported for backward-compatibility with certain AMD processors. Software that must be both compatible with both AMD and non-AMD processors should use the EMMS instruction.

For details about the setting of x87 tag bits, see "Media and x87 Processor State" in volume 2.

Mnemonic	Opcode	Description
FEMMS	0F 0E	Clears MMX state.

Related Instructions

EMMS

rFLAGS Affected

None

Exceptions

Exception	Real	Virtual 8086	Protected	Cause of Exception
Invalid opcode, #UD	X	Х	Х	The emulate bit (EM) of CR0 was set to 1.
	X	Х	Х	The AMD 3DNow!™ instructions are not supported, as indicated by bit 31 in CPUID extended function 8000_0001h.
Device not available, #NM	Х	Х	Х	The task-switch bit (TS) of CR0 was set to 1.
x87 floating-point exception pending, #MF	Х	Х	Х	An unmasked x87 floating-point exception was pending.

FEMMS 21

FNSAVE Floating-Point Save No-Wait x87 and MMX State (FSAVE)

Stores the complete x87 state to memory starting at the specified address and reinitializes the x87 state. The x87 state requires 94 or 108 bytes of memory, depending upon whether the processor is operating in real or protected mode and whether the operand-size attribute is 16-bit or 32-bit. Because the MMX registers are mapped onto the low 64 bits of the x87 floating-point registers, this operation also saves the MMX state. For details about the memory image saved by FNSAVE, see "Media and x87 Processor State" in volume 2.

The FNSAVE instruction does not wait for pending unmasked x87 floating-point exceptions to be processed. Processor interrupts should be disabled before using this instruction.

Assemblers usually provide an FSAVE macro that expands into the instruction sequence

WAIT ; Opcode 9B FNSAVE destination ; Opcode DD /6

The WAIT (9Bh) instruction checks for pending x87 exceptions and calls an exception handler, if necessary. The FNSAVE instruction then stores the x87 state to the specified destination.

Mnemonic	Opcode	Description
FNSAVE mem94/108env	DD /6	Copy the x87 state to <i>mem94/108env</i> without checking for pending floating-point exceptions, then reinitialize the x87 state.
FSAVE mem94/108env	9B DD /6	Copy the x87 state to <i>mem94/108env</i> after checking for pending floating-point exceptions, then reinitialize the x87 state.

Related Instructions

FRSTOR, FXSAVE, FXRSTOR

rFLAGS Affected

x87 Condition Code

x87 Condition Code	Value	Description
CO	0	
C1	0	
C2	0	
C3	0	

Exceptions

Exception	Real	Virtual 8086	Protected	Cause of Exception
Device not available, #NM	Х	Х	Х	The emulate bit (EM) or the task switch bit (TS) of the control register (CR0) was set to 1.
Stack, #SS	Х	Х	Х	A memory address exceeded the stack segment limit or was non-canonical.
General protection, #GP	Х	Х	Х	A memory address exceeded a data segment limit or was non-canonical.
			Х	The destination operand was in a nonwritable segment.
			Х	A null data segment was used to reference memory.
Page fault, #PF		Х	Х	A page fault resulted from the execution of the instruction.
Alignment check, #AC		Х	Х	An unaligned memory reference was performed while alignment checking was enabled.

FRSTOR

Floating-Point Restore x87 and MMX™ State

Restores the complete x87 state from memory starting at the specified address, as stored by a previous call to FNSAVE. The x87 state occupies 94 or 108 bytes of memory depending on whether the processor is operating in real or protected mode and whether the operand-size attribute is 16-bit or 32-bit. Because the MMX registers are mapped onto the low 64 bits of the x87 floating-point registers, this operation also restores the MMX state.

If FRSTOR results in set exception flags in the loaded x87 status word register, and these exceptions are unmasked in the x87 control word register, a floating-point exception occurs when the next floating-point instruction is executed (except for the no-wait floating-point instructions).

To avoid generating exceptions when loading a new environment, use the FCLEX or FNCLEX instruction to clear the exception flags in the x87 status word before storing that environment.

For details about the memory image restored by FRSTOR, see "Media and x87 Processor State" in volume 2.

Mnemonic	Opcode	Description
FRSTOR mem94/108env	DD /4	Load the x87 state from mem94/108env.

Related Instructions

FSAVE, FNSAVE, FXSAVE, FXRSTOR

rFLAGS Affected

None

24 FRSTOR

x87 Condition Code

x87 Condition Code	Value	Description	
CO	М	Loaded from memory.	
C1	М	Loaded from memory.	
C2	М	Loaded from memory.	
C3	М	Loaded from memory.	
A flag set to 1 or cleared to 0 is M (modified). Unaffected flags are blank. Undefined flags are U.			

Exceptions

Exception	Real	Virtual 8086	Protected	Cause of Exception
Device not available, #NM	Х	Х	Х	The emulate bit (EM) or the task switch bit (TS) of the control register (CR0) was set to 1.
Stack, #SS	Х	Х	Х	A memory address exceeded the stack segment limit or was non-canonical.
General protection, #GP	Х	Х	Х	A memory address exceeded a data segment limit or was non-canonical.
			Х	A null data segment was used to reference memory.
Page fault, #PF		Х	Х	A page fault resulted from the execution of the instruction.
Alignment check, #AC		Х	Х	An unaligned memory reference was performed while alignment checking was enabled.
x87 floating-point exception pending, #MF	Х	Х	Х	An unmasked x87 floating-point exception was pending.

FRSTOR 25

FXRSTOR

Restore XMM, MMX™, and x87 State

Restores the XMM, MMX, and x87 state. The data loaded from memory is the state information previously saved using the FXSAVE instruction. Restoring data with FXRSTOR that had been previously saved with an FSAVE (rather than FXSAVE) instruction results in an incorrect restoration.

If FXRSTOR results in set exception flags in the loaded x87 status word register, and these exceptions are unmasked in the x87 control word register, a floating-point exception occurs when the next floating-point instruction is executed (except for the no-wait floating-point instructions).

If the restored MXCSR register contains a set bit in an exception status flag, and the corresponding exception mask bit is cleared (indicating an unmasked exception), loading the MXCSR register does not cause a SIMD floating-point exception (#XF).

FXRSTOR does not restore the x87 error pointers (last instruction pointer, last data pointer, and last opcode), except in the relatively rare cases in which the exception-summary (ES) bit in the x87 status word is set to 1, indicating that an unmasked x87 exception has occurred.

The architecture supports two memory formats for FXRSTOR, a 512-byte 32-bit legacy format and a 512-byte 64-bit format. Selection of the 32-bit or 64-bit format is accomplished by using the corresponding effective operand size in the FXRSTOR instruction. If software running in 64-bit mode executes an FXRSTOR with a 32-bit operand size (no REX-prefix operand-size override), the 32-bit legacy format is used. If software running in 64-bit mode executes an FXRSTOR with a 64-bit operand size (requires REX-prefix operand-size override), the 64-bit format is used. For details about the memory image restored by FXRSTOR, see "Saving Media and x87 Processor State" in volume 2.

If the fast-FXSAVE/FXRSTOR (FFXSR) feature is enabled in EFER, FXRSTOR does not restore the XMM registers (XMM0-XMM15) when executed in 64-bit mode at CPL 0. MXCSR is restored whether fast-FXSAVE/FXRSTOR is enabled or not. Software can use CPUID to determine whether the fast-FXSAVE/FXRSTOR feature is available. (See "CPUID" in Volume 3.)

If the operating-system FXSAVE/FXRSTOR support bit (OSFXSR) of CR4 is cleared to 0, the saved image of XMM0–XMM15 and MXCSR is not loaded into the processor. A general-protection exception occurs if there is an attempt to load a non-zero value to the bits in MXCSR that are defined as reserved (bits 31–16).

26 FXRSTOR

.

Mnemonic	Opcode	Description
FXRSTOR mem512env	0F AE /1	Restores XMM, MMX [™] , and x87 state from 512-byte memory location.

Related Instructions

FWAIT, FXSAVE

rFLAGS Affected

None

MXCSR Flags Affected

FZ	R	C	PM	UM	OM	ZM	DM	IM	DAZ	PE	UE	OE	ZE	DE	IE
М	М	М	М	M	М	М	М	М	М	M	М	M	M	М	M
15	14	13	12	11	10	9	8	7	6	5	4	3	2	1	0

Note:

Exceptions

Exception	Real	Virtual 8086	Protected	Cause of Exception
Invalid opcode, #UD	Х	X	Х	The FXSAVE/FXRSTOR instructions are not supported, as indicated by bit 24 of CPUID standard function 1 or extended function 8000_0001h.
	Χ	Х	Х	The emulate bit (EM) of CR0 was set to 1.
Device not available, #NM	Χ	Х	X	The task-switch bit (TS) of CR0 was set to 1.

FXRSTOR 27

A flag that can be set to one or zero is M (modified). Unaffected flags are blank. Shaded fields are reserved.

Exception	Real	Virtual 8086	Protected	Cause of Exception
Stack, #SS	Х	Х	Х	A memory address exceeded the stack segment limit, or was non-canonical.
General protection, #GP	Х	Х	Х	A memory address exceeded the data segment limit or was non-canonical.
			Х	A null data segment was used to reference memory.
	Х	Х	Х	The memory operand was not aligned on a 16-byte boundary.
	Х	X	Х	Ones were written to the reserved bits in MXCSR.
Page fault, #PF		Х	Х	A page fault resulted from the execution of the instruction.

28 FXRSTOR

FXSAVE

Save XMM, MMX, and x87 State

Saves the XMM, MMX, and x87 state. A memory location that is not aligned on a 16-byte boundary causes a general-protection exception.

Unlike FSAVE and FNSAVE, FXSAVE does not alter the x87 tag bits. The contents of the saved MMX/x87 data registers are retained, thus indicating that the registers may be valid (or whatever other value the x87 tag bits indicated prior to the save). To invalidate the contents of the MMX/x87 data registers after FXSAVE, software must execute an FINIT instruction. Also, FXSAVE (like FNSAVE) does not check for pending unmasked x87 floating-point exceptions. An FWAIT instruction can be used for this purpose.

FXSAVE does not save the x87 pointer registers (last instruction pointer, last data pointer, and last opcode), except in the relatively rare cases in which the exception-summary (ES) bit in the x87 status word is set to 1, indicating that an unmasked x87 exception has occurred.

The architecture supports two memory formats for FXSAVE, a 512-byte 32-bit legacy format and a 512-byte 64-bit format. Selection of the 32-bit or 64-bit format is accomplished by using the corresponding effective operand size in the FXSAVE instruction. If software running in 64-bit mode executes an FXSAVE with a 32-bit operand size (no REX-prefix operand-size override), the 32-bit legacy format is used. If software running in 64-bit mode executes an FXSAVE with a 64-bit operand size (requires REX-prefix operand-size override), the 64-bit format is used. For details about the memory image restored by FXRSTOR, see "Saving Media and x87 Processor State" in volume 2.

If the fast-FXSAVE/FXRSTOR (FFXSR) feature is enabled in EFER, FXSAVE does not save the XMM registers (XMM0-XMM15) when executed in 64-bit mode at CPL 0. MXCSR is saved whether fast-FXSAVE/FXRSTOR is enabled or not. Software can use CPUID to determine whether the fast-FXSAVE/FXRSTOR feature is available. (See "CPUID" in Volume 3.)

If the operating-system FXSAVE/FXRSTOR support bit (OSFXSR) of CR4 is cleared to 0, FXSAVE does not save the image of XMM0–XMM15 or MXCSR. For details about the CR4.OSFXSR bit, see "FXSAVE/FXRSTOR Support (OSFXSR) Bit" in volume 2.

Mnemonic	Opcode	Description
FXSAVE mem512env	0F AE /0	Saves XMM, MMX, and x87 state to 512-byte memory location.

FXSAVE 29

Related Instructions

FINIT, FNSAVE, FRSTOR, FSAVE, FXRSTOR, LDMXCSR, STMXCSR

rFLAGS Affected

None

MXCSR Flags Affected

None

Exceptions

Exception	Real	Virtual 8086	Protected	Cause of Exception
Invalid opcode, #UD	Х	Х	Х	The FXSAVE/FXRSTOR instructions are not supported, as indicated by bit 24 of CPUID standard function 1 or extended function 8000_0001h.
	Х	Х	Х	The emulate bit (EM) of CR0 was set to 1.
Device not available, #NM	Х	Х	Х	The task-switch bit (TS) of CR0 was set to 1.
Stack, #SS	Х	Х	Х	A memory address exceeded the stack segment limit, or was non-canonical.
General protection, #GP	Х	Х	Х	A memory address exceeded the data segment limit or was non-canonical.
			Х	A null data segment was used to reference memory.
			Х	The destination operand was in a non-writable segment.
	Х	Х	Х	The memory operand was not aligned on a 16-byte boundary.
Page fault, #PF		Х	Х	A page fault resulted from the execution of the instruction.

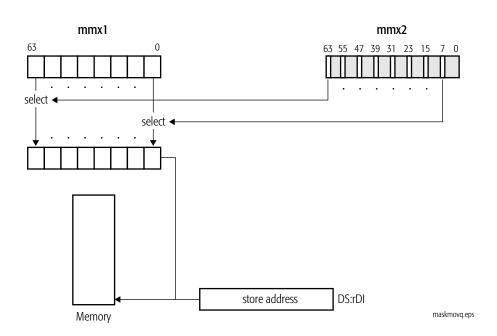
30 FXSAVE

MASKMOVQ

Masked Move Quadword

Stores bytes from the first source operand, as selected by the second source operand, to a memory location specified in the DS:rDI registers (except that DS is ignored in 64-bit mode). The first source operand is an MMX register, and the second source operand is another MMX register. The most-significant bit (msb) of each byte in the second source operand specifies the store (1 = store, 0 = no store) of the corresponding byte of the first source operand.

Mnemonic	Opcode	Description
MASKMOVQ mmx1, mmx2	0F F7 <i>/r</i>	Store bytes from an MMX register, selected by the most-significant bit of the corresponding byte in another MMX register, to DS:rDI.



A mask value of all 0s results in the following behavior:

- No data is written to memory.
- Page faults and exceptions associated with memory addressing are not guaranteed to be generated in all implementations.
- Data breakpoints are not guaranteed to be generated in all implementations (although code breakpoints are guaranteed).

MASKMOVQ implicitly uses weakly-ordered, write-combining buffering for the data, as described in "Buffering and Combining Memory Writes" in volume 2. If the stored data is shared by multiple processors, this instruction should be used together with a fence instruction in order to ensure data coherency (refer to "Cache and TLB Management" in volume 2).

Related Instructions

MASKMOVDQU

Exceptions

Exception	Real	Virtual 8086	Protected	Cause of Exception
Invalid opcode, #UD	Χ	Х	Х	The emulate bit (EM) of CR0 was set to 1.
	X	Х	Х	The operating-system FXSAVE/FXRSTOR support bit (OSFXSR) of CR4 was cleared to 0.
	Х	Х	X	The SSE instructions are not supported, as indicated by bit 25 in CPUID standard function 1; and the AMD extensions to the MMX™ instruction set are not supported, as indicated by bit 22 of CPUID extended function 8000_0001h.
Device not available, #NM	Х	Х	Х	The task-switch bit (TS) of CR0 was set to 1.
Stack, #SS	Х	Х	Х	A memory address exceeded the stack segment limit or was non-canonical.
General protection, #GP	Х	Х	Х	A memory address exceeded a data segment limit or was non-canonical.
			Х	A null data segment was used to reference memory.
Page fault, #PF		Х	Х	A page fault resulted from the execution of the instruction.
x87 floating-point exception pending, #MF	Х	Х	Х	An unmasked x87 floating-point exception was pending.
Alignment check, #AC		Х	Х	An unaligned memory reference was performed while alignment checking was enabled.

MOVD

Move Doubleword or Quadword

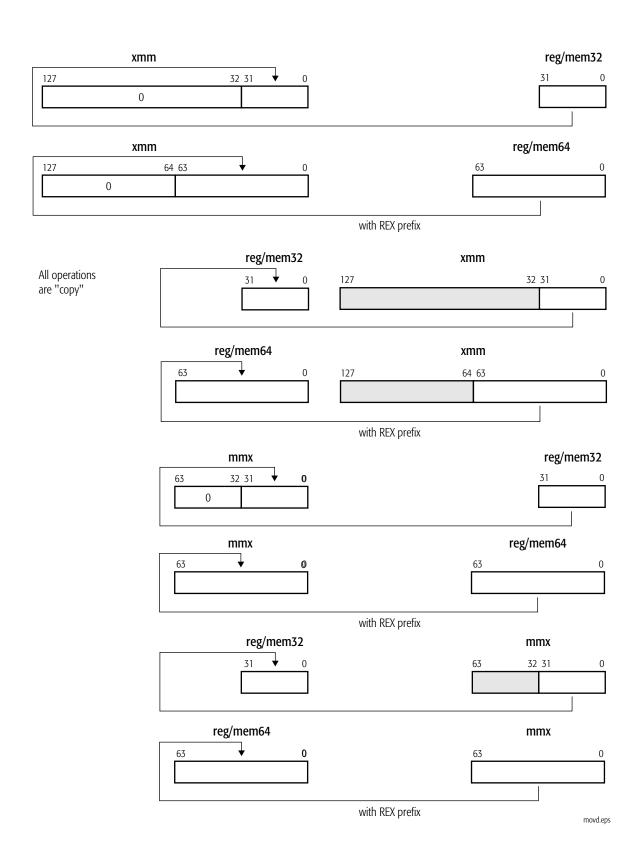
Moves a 32-bit or 64-bit value in one of the following ways:

- from a 32-bit or 64-bit general-purpose register or memory location to the low-order 32 or 64 bits of an XMM register, with zero-extension to 128 bits
- from the low-order 32 or 64 bits of an XMM to a 32-bit or 64-bit general-purpose register or memory location
- from a 32-bit or 64-bit general-purpose register or memory location to the loworder 32 bits (with zero-extension to 64 bits) or the full 64 bits of an MMX register
- from the low-order 32 or the full 64 bits of an MMX register to a 32-bit or 64-bit general-purpose register or memory location.

Mnemonic	Opcode	Description
MOVD mmx, reg/mem32	0F 6E/r	Move 32-bit value from a general-purpose register or 32-bit memory location to an MMX register.
MOVD mmx, reg/mem64	0F 6E/r	Move 64-bit value from a general-purpose register or 64-bit memory location to an MMX register.
MOVD reg/mem32, mmx	0F 7E/r	Move 32-bit value from an MMX register to a 32-bit general-purpose register or memory location.
MOVD reg/mem64, mmx	0F 7E/r	Move 64-bit value from an MMX register to a 64-bit general-purpose register or memory location.

The following diagrams illustrate the operation of the MOVD instruction.

MOVD 33



34 MOVD

Related Instructions

MOVDQA, MOVDQU, MOVDQ2Q, MOVQ, MOVQ2DQ

rFLAGS Affected

None

MXCSR Flags Affected

None

Exceptions (All Modes)

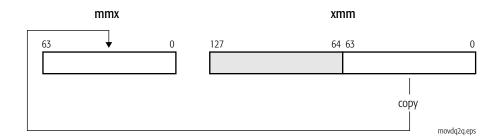
Exception	Real	Virtual 8086	Protected	Description
Invalid opcode, #UD	Х	Х	Х	The MMX™ instructions are not supported, as indicated by bit 23 of CPUID standard function 1.
	Х	Х	Х	The SSE2 instructions are not supported, as indicated by bit 26 of CPUID standard function 1.
	Х	х	Х	The emulate bit (EM) of CR0 was set to 1.
	Χ	X	Х	The instruction used XMM registers while CR4.OSFXSR=0.
Device not available, #NM	Х	Х	Х	The task-switch bit (TS) of CR0 was set to 1.
Stack, #SS	Х	Х	Х	A memory address exceeded the stack segment limit or was non-canonical.
General protection, #GP	Х	X	Х	A memory address exceeded a data segment limit or was non-canonical.
			Х	The destination operand was in a non-writable segment.
			Х	A null data segment was used to reference memory
Page fault, #PF		Χ	Х	A page fault resulted from the execution of the instruction.
x87 floating-point exception pending, #MF	Х	Х	Х	An unmasked x87 floating-point exception was pending.
Alignment check, #AC		X	Х	An unaligned memory reference was performed while alignment checking was enabled.

MOVDQ2Q

Move Quadword to Quadword

Moves the low-order 64-bit value in an XMM register to a 64-bit MMX register.

Mnemonic	Opcode	Description
MOVDQ2Q mmx, xmm	F2 0F D6 /r	Moves low-order 64-bit value from an XMM register to the destination MMX register.



Related Instructions

MOVD, MOVDQA, MOVDQU, MOVQ, MOVQ2DQ

rFLAGS Affected

None

MXCSR Flags Affected

None

Exceptions

Exception	Real	Virtual 8086	Protected	Cause of Exception
Invalid opcode, #UD	Х	Х	Х	The emulate bit (EM) of CR0 was set to 1.
	Х	X	Х	The SSE2 instructions are not supported, as indicated by bit 26 in CPUID standard function 1.

Exception	Real	Virtual 8086	Protected	Cause of Exception
Device not available, #NM	Х	Х	Х	The task-switch bit (TS) of CR0 was set to 1.
General protection, #GP	Х	Х	Х	The destination operand was in non-writable segment.
x87 floating-point exception pending, #MF	Х	Х	Х	An unmasked x87 floating-point exception was pending.

MOVNTQ

Move Non-Temporal Quadword

Stores a 64-bit MMX register value into a 64-bit memory location. This instruction indicates to the processor that the data is non-temporal, and is unlikely to be used again soon. The processor treats the store as a write-combining (WC) memory write, which minimizes cache pollution. The exact method by which cache pollution is minimized depends on the hardware implementation of the instruction. For further information, see "Memory Optimization" in volume 1.

Mnemonic	Opcode	Description
MOVNTQ mem64, mmx	0F E7 /r	Stores a 64-bit MMX register value into a 64-bit memory location, minimizing cache pollution.



MOVNTQ is weakly-ordered with respect to other instructions that operate on memory. Software should use an SFENCE instruction to force strong memory ordering of MOVNTQ with respect to other stores.

MOVNTQ implicitly uses weakly-ordered, write-combining buffering for the data, as described in "Buffering and Combining Memory Writes" in volume 2. For data that is shared by multiple processors, this instruction should be used together with a fence instruction in order to ensure data coherency (refer to "Cache and TLB Management" in volume 2).

Related Instructions

MOVNTDQ, MOVNTI, MOVNTPD, MOVNTPS

Exceptions

Exception	Real	Virtual 8086	Protected	Cause of Exception
Invalid opcode, #UD	Χ	Х	Х	The emulate bit (EM) of CR0 was set to 1.
	Х	X	X	The SSE instructions are not supported, as indicated by bit 25 in CPUID standard function 1; and the AMD extensions to the MMX™ instruction set are not supported, as indicated by bit 22 of CPUID extended function 8000_0001h.
Device not available, #NM	Х	Х	Х	The task-switch bit (TS) of CR0 was set to 1.
Stack, #SS	Х	Х	Х	A memory address exceeded the stack segment limit or was non-canonical.
General protection, #GP	Х	Х	Х	A memory address exceeded a data segment limit or was non-canonical.
			х	The destination operand was in a non-writable segment.
			Х	A null data segment was used to reference memory.
Page fault, #PF		Х	Х	A page fault resulted from the execution of the instruction.
x87 floating-point exception pending, #MF	Х	Х	Х	An unmasked x87 floating-point exception was pending.
Alignment check, #AC		Х	Х	An unaligned memory reference was performed while alignment checking was enabled.

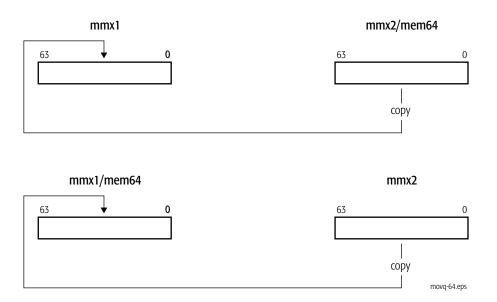
MOVQ

Move Quadword

Moves a 64-bit value:

- from an MMX register or 64-bit memory location to another MMX register, or
- from an MMX register to another MMX register or 64-bit memory location.

Mnemonic	Opcode	Description
MOVQ mmx1, mmx2/mem64	0F 6F <i>/r</i>	Moves 64-bit value from an MMX register or memory location to an MMX register.
MOVQ mmx1/mem64, mmx2	0F 7F <i>/r</i>	Moves 64-bit value from an MMX register to an MMX register or memory location.



Related Instructions

MOVD, MOVDQA, MOVDQU, MOVDQ2Q, MOVQ2DQ

rFLAGS Affected

Exceptions

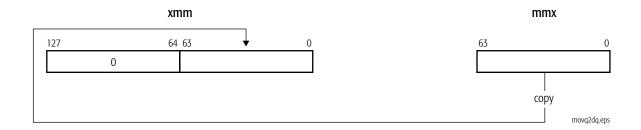
Exception	Real	Virtual 8086	Protected	Cause of Exception
Invalid opcode, #UD	Х	Х	Х	The emulate bit (EM) of CR0 was set to 1.
	Х	Х	Х	The MMX™ instructions are not supported, as indicated by bit 23 in CPUID standard function 1 or extended function 8000_0001h.
Device not available, #NM	Х	Х	Х	The task-switch bit (TS) of CR0 was set to 1.
Stack, #SS	Х	Х	Х	A memory address exceeds the stack segment limit or is non-canonical.
General protection, #GP	Х	Х	Х	A memory address exceeded the stack segment limit or was non-canonical.
			Х	A null data segment was used to reference memory.
			Х	The destination operand was in a non-writable segment.
Page fault, #PF		Х	Х	A page fault resulted from the execution of the instruction.
x87 floating-point exception pending, #MF	Х	Х	Х	An unmasked x87 floating-point exception was pending.
Alignment check, #AC		Х	Х	An unaligned memory reference was performed while alignment checking was enabled.

MOVQ2DQ

Move Quadword to Quadword

Moves a 64-bit value from an MMX register to the low-order 64 bits of an XMM register, with zero-extension to 128 bits.

Mnemonic	Opcode	Description
MOVQ2DQ xmm, mmx	F3 0F D6 /r	Moves 64-bit value from an MMX register to an XMM register.



Related Instructions

MOVD, MOVDQA, MOVDQU, MOVDQ2Q, MOVQ

rFLAGS Affected

None

MXCSR Flags Affected

Exception	Real	Virtual 8086	Protected	Cause of Exception
Invalid opcode, #UD	X	X	Х	The emulate bit (EM) of CR0 was set to 1.
	Х	X	X	The operating-system FXSAVE/FXRSTOR support bit (OSFXSR) of CR4 was cleared to 0.
	Х	Х	Х	The SSE2 instructions are not supported, as indicated by bit 26 in CPUID standard function 1.
Device not available, #NM	Х	Х	Х	The task-switch bit (TS) of CR0 was set to 1.
x87 floating-point exception pending, #MF	Х	Х	Х	An unmasked x87 floating-point exception was pending.

PACKSSDW

Pack with Saturation Signed Doubleword to Word

Converts each 32-bit signed integer in the first and second source operands to a 16-bit signed integer and packs the converted values into words in the destination (first source). The first source/destination operand is an MMX register and the second source operand is another MMX register or 64-bit memory location.

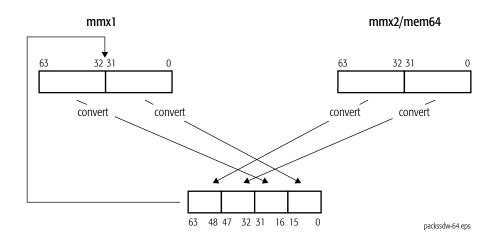
Converted values from the first source operand are packed into the low-order words of the destination, and the converted values from the second source operand are packed into the high-order words of the destination.

Opcode	Description
	Opcode

PACKSSDW mmx1, mmx2/mem64

0F 6B /r

Packs 32-bit signed integers in an MMX register and another MMX register or 64-bit memory location into 16-bit signed integers in an MMX register.



For each packed value in the destination, if the value is larger than the largest signed 16-bit integer, it is saturated to 7FFFh, and if the value is smaller than the smallest signed 16-bit integer, it is saturated to 8000h.

Related Instructions

PACKSSWB, PACKUSWB

rFLAGS Affected

None

Exception	Real	Virtual 8086	Protected	Cause of Exception
Invalid opcode, #UD	Х	Х	Х	The emulate bit (EM) of CR0 was set to 1.
	Х	Х	Х	The MMX™ instructions are not supported, as indicated by bit 23 in CPUID standard function 1 or extended function 8000_0001h.
Device not available, #NM	Х	Х	Х	The task-switch bit (TS) of CR0 was set to 1.
Stack, #SS	Х	Х	Х	A memory address exceeded the stack segment limit or was non-canonical.
General protection, #GP	Х	Х	Х	A memory address exceeded a data segment limit or was non-canonical.
			Х	A null data segment was used to reference memory.
Page fault, #PF		Х	Х	A page fault resulted from the execution of the instruction.
x87 floating-point exception pending, #MF	Х	Х	Х	An unmasked x87 floating-point exception was pending.
Alignment check, #AC		Х	Х	An unaligned memory reference was performed while alignment checking was enabled.

PACKSSWB

Pack with Saturation Signed Word to Byte

Converts each 16-bit signed integer in the first and second source operands to an 8-bit signed integer and packs the converted values into bytes in the destination (first source). The first source/destination operand is an MMX register and the second source operand is another MMX register or 64-bit memory location.

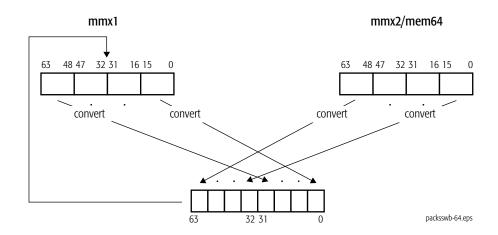
Converted values from the first source operand are packed into the low-order bytes of the destination, and the converted values from the second source operand are packed into the high-order bytes of the destination.

Mnemonic Opcode Description

PACKSSWB mmx1, mmx2/mem64

0F 63 /r

Packs 16-bit signed integers in an MMX register and another MMX register or 64-bit memory location into 8-bit signed integers in an MMX register.



For each packed value in the destination, if the value is larger than the largest signed 8-bit integer, it is saturated to 7Fh, and if the value is smaller than the smallest signed 8-bit integer, it is saturated to 80h.

Related Instructions

PACKSSDW, PACKUSWB

rFLAGS Affected

None

Exception	Real	Virtual 8086	Protected	Cause of Exception
Invalid opcode, #UD	Х	Х	Х	The emulate bit (EM) of CR0 was set to 1.
	Х	Х	Х	The MMX™ instructions are not supported, as indicated by bit in CPUID standard function 1 or extended function 8000_0001h.
Device not available, #NM	Х	Х	Х	The task-switch bit (TS) of CR0 was set to 1.
Stack, #SS	Х	Х	Х	A memory address exceeded the stack segment limit or was non-canonical.
General protection, #GP	Х	Х	Х	A memory address exceeded a data segment limit or was non-canonical.
			Х	A null data segment was used to reference memory.
Page fault, #PF		Х	Х	A page fault resulted from the execution of the instruction.
x87 floating-point exception pending, #MF	Х	Х	Х	An unmasked x87 floating-point exception was pending.
Alignment check, #AC		Х	Х	An unaligned memory reference was performed while alignment checking was enabled.

PACKUSWB

Pack with Saturation Signed Word to Unsigned Byte

Converts each 16-bit signed integer in the first and second source operands to an 8-bit unsigned integer and packs the converted values into bytes in the destination (first source). The first source/destination operand is an MMX register and the second source operand is another MMX register or 64-bit memory location.

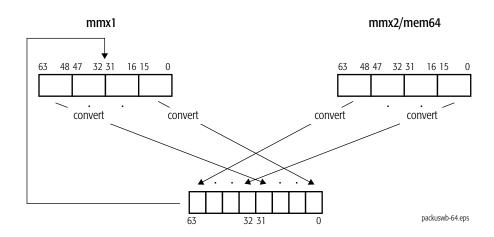
Converted values from the first source operand are packed into the low-order bytes of the destination, and the converted values from the second source operand are packed into the high-order bytes of the destination.

Mnemonic Opcode Description

PACKUSWB mmx1, mmx2/mem64

0F 67 /r

Packs 16-bit signed integers in an MMX register and another MMX register or 64-bit memory location into 8-bit unsigned integers in an MMX register.



For each packed value in the destination, if the value is larger than the largest unsigned 8-bit integer, it is saturated to FFh, and if the value is smaller than the smallest unsigned 8-bit integer, it is saturated to 00h.

Related Instructions

PACKSSDW, PACKSSWB

rFLAGS Affected

None

Exception	Real	Virtual 8086	Protected	Cause of Exception
Invalid opcode, #UD	Х	Х	Х	The emulate bit (EM) of CR0 was set to 1.
	X	Х	Х	The MMX™ instructions are not supported, as indicated by bit 23 in CPUID standard function 1 or extended function 8000_0001h.
Device not available, #NM	Χ	Х	Х	The task-switch bit (TS) of CR0 was set to 1.
Stack, #SS	Х	Х	Х	A memory address exceeded the stack segment limit or was non-canonical.
General protection, #GP	Х	Х	Х	A memory address exceeded a data segment limit or was non-canonical.
			Х	A null data segment was used to reference memory.
Page fault, #PF		Х	Х	A page fault resulted from the execution of the instruction.
x87 floating-point exception pending, #MF	Х	Х	Х	An unmasked x87 floating-point exception was pending.
Alignment check, #AC		Х	Х	An unaligned memory reference was performed while alignment checking was enabled.

PADDB

Packed Add Bytes

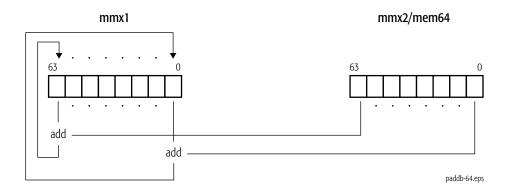
Adds each packed 8-bit integer value in the first source operand to the corresponding packed 8-bit integer in the second source operand and writes the integer result of each addition in the corresponding byte of the destination (first source). The first source/destination operand is an MMX register and the second source operand is another MMX register or 64-bit memory location.

Mnemonic	Opcode	Description

PADDB mmx1, mmx2/mem64

OF FC/r

Adds packed byte integer values in an MMX register and another MMX register or 64-bit memory location and writes the result in the destination MMX register.



This instruction operates on both signed and unsigned integers. If the result overflows, the carry is ignored (neither the overflow nor carry bit in rFLAGS is set), and only the low-order 8 bits of each result are written in the destination.

Related Instructions

PADDD, PADDO, PADDSB, PADDSW, PADDUSB, PADDUSW, PADDW

rFLAGS Affected

None

50 PADDB

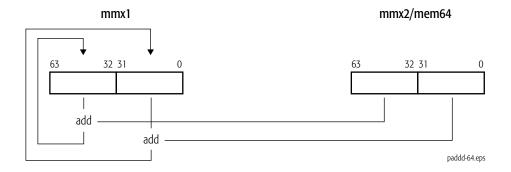
Exception	Real	Virtual 8086	Protected	Cause of Exception
Invalid opcode, #UD	Χ	Х	Х	The emulate bit (EM) of CR0 was set to 1.
	X	Х	Х	The MMX™ instructions are not supported, as indicated by bit 23 in CPUID standard function 1 or extended function 8000_0001h.
Device not available, #NM	Х	Х	Х	The task-switch bit (TS) of CR0 was set to 1.
Stack, #SS	Х	Х	Х	A memory address exceeded the stack segment limit or was non-canonical.
General protection, #GP	Х	Х	Х	A memory address exceeded a data segment limit or was non-canonical.
			Х	A null data segment was used to reference memory.
Page fault, #PF		Х	Х	A page fault resulted from the execution of the instruction.
x87 floating-point exception pending, #MF	Х	Х	Х	An unmasked x87 floating-point exception was pending.
Alignment check, #AC		Х	Х	An unaligned memory reference was performed while alignment checking was enabled.

PADDD

Packed Add Doublewords

Adds each packed 32-bit integer value in the first source operand to the corresponding packed 32-bit integer in the second source operand and writes the integer result of each addition in the corresponding doubleword of the destination (first source). The first source/destination operand is an MMX register and the second source operand is another MMX register or 64-bit memory location.

Mnemonic	Opcode	Description
PADDD mmx1, mmx2/mem64	OF FE/r	Adds packed 32-bit integer values in an MMX register and another MMX register or 64-bit memory location and writes the result in the destination MMX register.



This instruction operates on both signed and unsigned integers. If the result overflows, the carry is ignored (neither the overflow nor carry bit in rFLAGS is set), and only the low-order 32 bits of each result are written in the destination.

Related Instructions

PADDB, PADDQ, PADDSB, PADDSW, PADDUSB, PADDUSW, PADDW

rFLAGS Affected

None

52 PADDD

Exception	Real	Virtual 8086	Protected	Cause of Exception
Invalid opcode, #UD	Χ	Х	Х	The emulate bit (EM) of CR0 was set to 1.
	X	Х	Х	The MMX™ instructions are not supported, as indicated by bit 23 in CPUID standard function 1 or extended function 8000_0001h.
Device not available, #NM	Х	Х	Х	The task-switch bit (TS) of CR0 was set to 1.
Stack, #SS	Х	Х	Х	A memory address exceeded the stack segment limit or was non-canonical.
General protection, #GP	Х	Х	Х	A memory address exceeded a data segment limit or was non-canonical.
			Х	A null data segment was used to reference memory.
Page fault, #PF		Х	Х	A page fault resulted from the execution of the instruction.
x87 floating-point exception pending, #MF	Х	Х	Х	An unmasked x87 floating-point exception was pending.
Alignment check, #AC		Х	Х	An unaligned memory reference was performed while alignment checking was enabled.

PADDQ

Packed Add Quadwords

Adds each packed 64-bit integer value in the first source operand to the corresponding packed 64-bit integer in the second source operand and writes the integer result of each addition in the corresponding quadword of the destination (first source). The first source/destination operand is an MMX register and the second source operand is another MMX register or 64-bit memory location.

Mnemonic	Opcode	Description

PADDQ mmx1, mmx2/mem64

0F D4 /r

Adds 64-bit integer value in an MMX register and another MMX register or 64-bit memory location and writes the result in the destination MMX register.



This instruction operates on both signed and unsigned integers. If the result overflows, the carry is ignored (neither the overflow nor carry bit in rFLAGS is set), and only the low-order 64 bits of each result are written in the destination.

Related Instructions

PADDB, PADDD, PADDSB, PADDSW, PADDUSB, PADDUSW, PADDW

rFLAGS Affected

None

54 PADDQ

Exception	Real	Virtual 8086	Protected	Cause of Exception
Invalid opcode, #UD	Χ	Х	Х	The emulate bit (EM) of CR0 was set to 1.
	X	Х	Х	The MMX™ instructions are not supported, as indicated by bit 23 in CPUID standard function 1 or extended function 8000_0001h.
Device not available, #NM	Х	Х	Х	The task-switch bit (TS) of CR0 was set to 1.
Stack, #SS	Х	Х	Х	A memory address exceeded the stack segment limit or was non-canonical.
General protection, #GP	Х	Х	Х	A memory address exceeded a data segment limit or was non-canonical.
			Х	A null data segment was used to reference memory.
Page fault, #PF		Х	Х	A page fault resulted from the execution of the instruction.
x87 floating-point exception pending, #MF	Х	Х	Х	An unmasked x87 floating-point exception was pending.
Alignment check, #AC		Х	Х	An unaligned memory reference was performed while alignment checking was enabled.

PADDSB

Packed Add Signed with Saturation Bytes

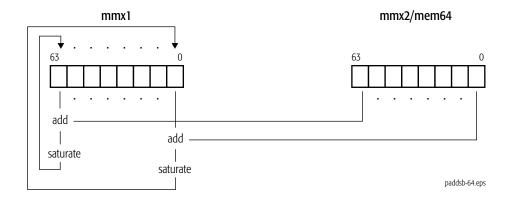
Adds each packed 8-bit signed integer value in the first source operand to the corresponding packed 8-bit signed integer in the second source operand and writes the signed integer result of each addition in the corresponding byte of the destination (first source). The first source/destination operand is an MMX register and the second source operand is another MMX register or 64-bit memory location.

Mnemonic Opcode Description

PADDSB mmx1, mmx2/mem64

OF EC/r

Adds packed byte signed integer values in an MMX register and another MMX register or 64-bit memory location and writes the result in the destination MMX register.



For each packed value in the destination, if the value is larger than the largest representable signed 8-bit integer, it is saturated to 7Fh, and if the value is smaller than the smallest signed 8-bit integer, it is saturated to 80h.

Related Instructions

PADDB, PADDD, PADDO, PADDSW, PADDUSB, PADDUSW, PADDW

rFLAGS Affected

None

56 PADDSB

Exception	Real	Virtual 8086	Protected	Cause of Exception
Invalid opcode, #UD	Χ	Х	Х	The emulate bit (EM) of CR0 was set to 1.
	Х	Х	Х	The MMX [™] instructions are not supported, as indicated by bit 23 in CPUID standard function 1 or extended function 8000_0001h.
Device not available, #NM	Х	Х	Х	The task-switch bit (TS) of CR0 was set to 1.
Stack, #SS	Х	Х	Х	A memory address exceeded the stack segment limit or was non-canonical.
General protection, #GP	Х	Х	Х	A memory address exceeded a data segment limit or was non-canonical.
			Х	A null data segment was used to reference memory.
Page fault, #PF		Х	Х	A page fault resulted from the execution of the instruction.
x87 floating-point exception pending, #MF	Х	Х	Х	An unmasked x87 floating-point exception was pending.
Alignment check, #AC		Х	Х	An unaligned memory reference was performed while alignment checking was enabled.

PADDSW

Packed Add Signed with Saturation Words

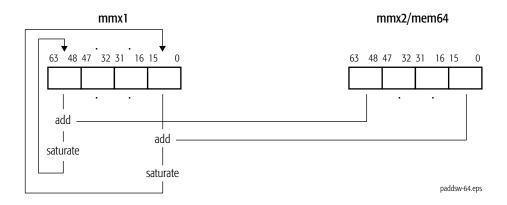
Adds each packed 16-bit signed integer value in the first source operand to the corresponding packed 16-bit signed integer in the second source operand and writes the signed integer result of each addition in the corresponding word of the destination (first source). The first source/destination operand is an MMX register and the second source operand is another MMX register or 64-bit memory location.

Mnemonic	Opcode	Description
	- P	- 00 th

PADDSW mmx1, mmx2/mem64

OF ED /r

Adds packed 16-bit signed integer values in an MMX register and another MMX register or 64-bit memory location and writes the result in the destination MMX register.



For each packed value in the destination, if the value is larger than the largest representable signed 16-bit integer, it is saturated to 7FFFh, and if the value is smaller than the smallest signed 16-bit integer, it is saturated to 8000h.

Related Instructions

PADDB, PADDD, PADDO, PADDSB, PADDUSB, PADDUSW, PADDW

rFLAGS Affected

None

58 PADDSW

Exception	Real	Virtual 8086	Protected	Cause of Exception
Invalid opcode, #UD	Χ	Х	Х	The emulate bit (EM) of CR0 was set to 1.
	Х	Х	Х	The MMX™ instructions are not supported, as indicated by bit 23 in CPUID standard function 1 or extended function 8000_0001h.
Device not available, #NM	Х	Х	Х	The task-switch bit (TS) of CR0 was set to 1.
Stack, #SS	Х	Х	Х	A memory address exceeded the stack segment limit or was non-canonical.
General protection, #GP	Х	Х	Х	A memory address exceeded a data segment limit or was non-canonical.
			Х	A null data segment was used to reference memory.
Page fault, #PF		Х	Х	A page fault resulted from the execution of the instruction.
x87 floating-point exception pending, #MF	Х	Х	Х	An unmasked x87 floating-point exception was pending.
Alignment check, #AC		Х	Х	An unaligned memory reference was performed while alignment checking was enabled.

PADDUSB

Packed Add Unsigned with Saturation Bytes

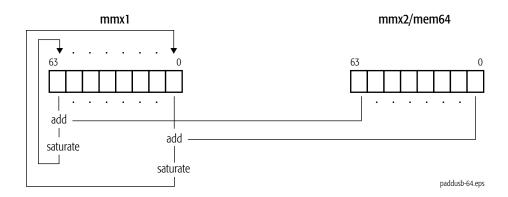
Adds each packed 8-bit unsigned integer value in the first source operand to the corresponding packed 8-bit unsigned integer in the second source operand and writes the unsigned integer result of each addition in the corresponding byte of the destination (first source). The first source/destination operand is an MMX register and the second source operand is another MMX register or 64-bit memory location.

Mnemonic	Opcode	Description

PADDUSB mmx1, mmx2/mem64

OF DC/r

Adds packed byte unsigned integer values in an MMX register and another MMX register or 64-bit memory location and writes the result in the destination MMX register.



For each packed value in the destination, if the value is larger than the largest unsigned 8-bit integer, it is saturated to FFh, and if the value is smaller than the smallest unsigned 8-bit integer, it is saturated to 00h.

Related Instructions

PADDB, PADDD, PADDQ, PADDSB, PADDSW, PADDUSW, PADDW

rFLAGS Affected

None

60 PADDUSB

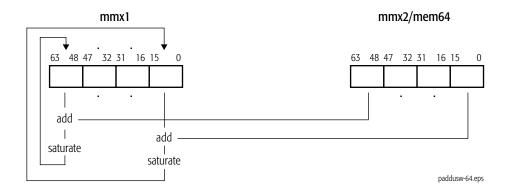
Exception	Real	Virtual 8086	Protected	Cause of Exception
Invalid opcode, #UD	Х	Х	Х	The emulate bit (EM) of CR0 was set to 1.
	Х	Х	Х	The MMX™ instructions are not supported, as indicated by bit 23 in CPUID standard function 1 or extended function 8000_0001h.
Device not available, #NM	Х	Х	Х	The task-switch bit (TS) of CR0 was set to 1.
Stack, #SS	Х	Х	Х	A memory address exceeded the stack segment limit or was non-canonical.
General protection, #GP	Х	Х	Х	A memory address exceeded a data segment limit or was non-canonical.
			Х	A null data segment was used to reference memory.
Page fault, #PF		Х	Х	A page fault resulted from the execution of the instruction.
x87 floating-point exception pending, #MF	Х	Х	Х	An unmasked x87 floating-point exception was pending.
Alignment check, #AC		Х	Х	An unaligned memory reference was performed while alignment checking was enabled.

PADDUSW

Packed Add Unsigned with Saturation Words

Adds each packed 16-bit unsigned integer value in the first source operand to the corresponding packed 16-bit unsigned integer in the second source operand and writes the unsigned integer result of each addition in the corresponding word of the destination (first source). The first source/destination operand is an MMX register and the second source operand is another MMX register or 64-bit memory location.

Mnemonic	Opcode	Description
PADDUSW mmx1, mmx2/mem64	0F DD/r	Adds packed 16-bit unsigned integer values in an MMX register and another MMX register or 64-bit memory location and writes result in the destination MMX register.



For each packed value in the destination, if the value is larger than the largest unsigned 16-bit integer, it is saturated to FFFFh, and if the value is smaller than the smallest unsigned 16-bit integer, it is saturated to 0000h.

Related Instructions

PADDB, PADDD, PADDO, PADDSB, PADDSW, PADDUSB, PADDW

rFLAGS Affected

None

62 PADDUSW

Exception	Real	Virtual 8086	Protected	Cause of Exception
Invalid opcode, #UD	Χ	Х	Х	The emulate bit (EM) of CR0 was set to 1.
	X	Х	Х	The MMX™ instructions are not supported, as indicated by bit 23 in CPUID standard function 1 or extended function 8000_0001h.
Device not available, #NM	Х	Х	Х	The task-switch bit (TS) of CR0 was set to 1.
Stack, #SS	Х	Х	Х	A memory address exceeded the stack segment limit or was non-canonical.
General protection, #GP	Х	Х	Х	A memory address exceeded a data segment limit or was non-canonical.
			Х	A null data segment was used to reference memory.
Page fault, #PF		Х	Х	A page fault resulted from the execution of the instruction.
x87 floating-point exception pending, #MF	Х	Х	Х	An unmasked x87 floating-point exception was pending.
Alignment check, #AC		Х	Х	An unaligned memory reference was performed while alignment checking was enabled.

PADDW

Packed Add Words

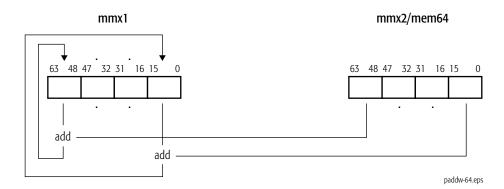
Adds each packed 16-bit integer value in the first source operand to the corresponding packed 16-bit integer in the second source operand and writes the integer result of each addition in the corresponding word of the destination (second source). The first source/destination operand is an MMX register and the second source operand is another MMX register or 64-bit memory location.

Mnemonic	Opcode	Description

PADDW mmx1, mmx2/mem64

OF FD /r

Adds packed 16-bit integer values in an MMX register and another MMX register or 64-bit memory location and writes the result in the destination MMX register.



This instruction operates on both signed and unsigned integers. If the result overflows, the carry is ignored (neither the overflow nor carry bit in rFLAGS is set), and only the low-order 16 bits of the result are written in the destination.

Related Instructions

PADDB, PADDD, PADDQ, PADDSB, PADDSW, PADDUSB, PADDUSW

rFLAGS Affected

None

64 PADDW

Exception	Real	Virtual 8086	Protected	Cause of Exception
Invalid opcode, #UD	Х	Х	Х	The emulate bit (EM) of CR0 was set to 1.
	Х	Х	Х	The MMX™ instructions are not supported, as indicated by bit 23 in CPUID standard function 1 or extended function 8000_0001h.
Device not available, #NM	Х	Х	Х	The task-switch bit (TS) of CR0 was set to 1.
Stack, #SS	Х	Х	Х	A memory address exceeded the stack segment limit or was non-canonical.
General protection, #GP	Х	Х	Х	A memory address exceeded a data segment limit or was non-canonical.
			Х	A null data segment was used to reference memory.
Page fault, #PF		Х	Х	A page fault resulted from the execution of the instruction.
x87 floating-point exception pending, #MF	Х	Х	Х	An unmasked x87 floating-point exception was pending.
Alignment check, #AC		Х	Х	An unaligned memory reference was performed while alignment checking was enabled.

PAND

Packed Logical Bitwise AND

Performs a bitwise logical AND of the values in the first and second source operands and writes the result in the destination (first source). The first source/destination operand is an MMX register and the second source operand is another MMX register or 64-bit memory location.

Mnemonic	Opcode	Description

PAND mmx1, mmx2/mem64 OF DB/r

Performs bitwise logical AND of values in an MMX register and in another MMX register or 64-bit memory location and writes the result in the destination MMX register.



Related Instructions

PANDN, POR, PXOR

rFLAGS Affected

None

66 PAND

Exception	Real	Virtual 8086	Protected	Cause of Exception
Invalid opcode, #UD	Χ	X	Х	The emulate bit (EM) of CR0 was set to 1.
	X	Х	Х	The MMX™ instructions are not supported, as indicated by bit 23 in CPUID standard function 1 or extended function 8000_0001h.
Device not available, #NM	Х	Х	Х	The task-switch bit (TS) of CR0 was set to 1.
Stack, #SS	Х	Х	Х	A memory address exceeded the stack segment limit or was non-canonical.
General protection, #GP	X	Х	Х	A memory address exceeded a data segment limit or was non-canonical.
			X	A null data segment was used to reference memory.
Page fault, #PF		Х	Х	A page fault resulted from the execution of the instruction.
x87 floating-point exception pending, #MF	Х	Х	Х	An unmasked x87 floating-point exception was pending.
Alignment check, #AC		Х	Х	An unaligned memory reference was performed while alignment checking was enabled.

PANDN

Packed Logical Bitwise AND NOT

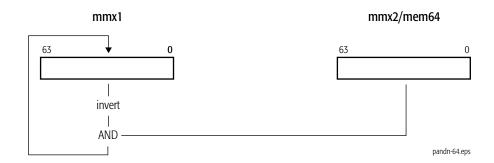
Performs a bitwise logical AND of the value in the second source operand and the one's complement of the value in the first source operand and writes the result in the destination (first source). The first source/destination operand is an MMX register and the second source operand is another MMX register or 64-bit memory location.

Mnemonic	Opcode	Description

PANDN mmx1, mmx2/mem64

OF DF /r

Performs bitwise logical AND NOT of values in an MMX register and in another MMX register or 64-bit memory location and writes the result in the destination MMX register.



Related Instructions

PAND, POR, PXOR

rFLAGS Affected

None

68 PANDN

Exception	Real	Virtual 8086	Protected	Cause of Exception
Invalid opcode, #UD	Х	Х	Х	The emulate bit (EM) of CR0 was set to 1.
	X	Х	Х	The MMX™ instructions are not supported, as indicated by bit 23 in CPUID standard function 1 or extended function 8000_0001h.
Device not available, #NM	Х	Х	Х	The task-switch bit (TS) of CR0 was set to 1.
Stack, #SS	Х	Х	Х	A memory address exceeded the stack segment limit or was non-canonical.
General protection, #GP	Х	Х	Х	A memory address exceeded a data segment limit or was non-canonical.
			Х	A null data segment was used to reference memory.
Page fault, #PF		Х	Х	A page fault resulted from the execution of the instruction.
x87 floating-point exception pending, #MF	Х	Х	Х	An unmasked x87 floating-point exception was pending.
Alignment check, #AC		Х	Х	An unaligned memory reference was performed while alignment checking was enabled.

PAVGB

Packed Average Unsigned Bytes

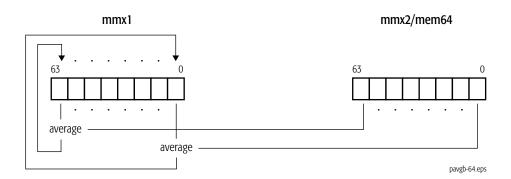
Computes the rounded average of each packed unsigned 8-bit integer value in the first source operand and the corresponding packed 8-bit unsigned integer in the second source operand and writes each average in the corresponding byte of the destination (first source). The average is computed by adding each pair of operands, adding 1 to the 9-bit temporary sum, and then right-shifting the temporary sum by one bit position. The destination and source operands are an MMX register and another MMX register or 64-bit memory location.

Mnemonic Opcode Description

PAVGB *mmx1*, *mmx2/mem64*

0F E0 /r

Averages packed 8-bit unsigned integer values in an MMX register and another MMX register or 64-bit memory location and writes the result in the destination MMX register.



Related Instructions

PAVGW

rFLAGS Affected

None

70 PAVGB

Exception	Real	Virtual 8086	Protected	Cause of Exception
Invalid opcode, #UD	Х	Х	Х	The emulate bit (EM) of CR0 was set to 1.
	Х	Х	Х	The SSE instructions are not supported, as indicated by bit 25 in CPUID standard function 1; and the AMD extensions to the MMX [™] instruction set are not supported, as indicated by bit 22 of CPUID extended function 8000_0001h.
Device not available, #NM	Х	Х	Х	The task-switch bit (TS) of CR0 was set to 1.
Stack, #SS	Х	Х	Х	A memory address exceeded the stack segment limit or was non-canonical.
General protection, #GP	Х	Х	Х	A memory address exceeded a data segment limit or was non-canonical.
			Х	A null data segment was used to reference memory.
Page fault, #PF		Х	Х	A page fault resulted from the execution of the instruction.
x87 floating-point exception pending, #MF	Х	Х	Х	An unmasked x87 floating-point exception was pending.
Alignment check, #AC		Х	Х	An unaligned memory reference was performed while alignment checking was enabled.

PAVGUSB

Packed Average Unsigned Bytes

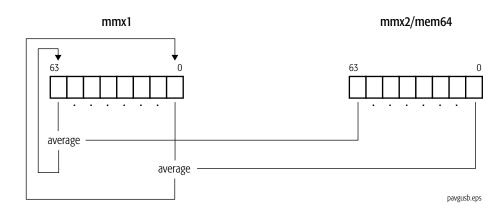
Computes the rounded-up average of each packed unsigned 8-bit integer value in the first source operand and the corresponding packed 8-bit unsigned integer in the second source operand and writes each average in the corresponding byte of the destination (first source). The average is computed by adding each pair of operands, adding 1 to the 9-bit temporary sum, and then right-shifting the temporary sum by one bit position. The first source/destination operand is an MMX register. The second source operand is another MMX register or 64-bit memory location.

Mnemonic Opcode Description

PAVGUSB mmx1, mmx2/mem64

OF OF /r BF

Averages packed 8-bit unsigned integer values in an MMX register and another MMX register or 64-bit memory location and writes the result in the destination MMX register.



The PAVGUSB instruction performs a function identical to the 64-bit version of the PAVGB instruction, although the two instructions have different opcodes. PAVGUSB is a 3DNow! instruction. It is useful for pixel averaging in MPEG-2 motion compensation and video scaling operations.

Related Instructions

None

rFLAGS Affected

None

Exception	Real	Virtual 8086	Protected	Cause of Exception
Invalid opcode, #UD	Χ	Х	Х	The emulate bit (EM) of CR0 was set to 1.
	X	Х	Х	The AMD 3DNow!™ instructions are not supported, as indicated by bit 31 in CPUID extended function 8000_0001h.
Device not available, #NM	Х	Х	Х	The task-switch bit (TS) of CR0 was set to 1.
Stack, #SS	Х	Х	Х	A memory address exceeded the stack segment limit or was non-canonical.
General protection, #GP	Х	Х	Х	A memory address exceeded a data segment limit or was non-canonical.
			Х	A null data segment was used to reference memory.
Page fault, #PF		Х	Х	A page fault resulted from the execution of the instruction.
x87 floating-point exception pending, #MF	Х	Х	Х	An unmasked x87 floating-point exception was pending.
Alignment check, #AC		Х	Х	An unaligned memory reference was performed while alignment checking was enabled.

PAVGW

Packed Average Unsigned Words

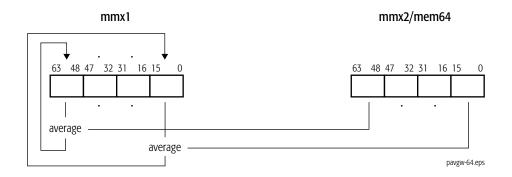
Computes the rounded average of each packed unsigned 16-bit integer value in the first source operand and the corresponding packed 16-bit unsigned integer in the second source operand and writes each average in the corresponding word of the destination (first source). The average is computed by adding each pair of operands, adding 1 to the 17-bit temporary sum, and then right-shifting the temporary sum by one bit position. The first source/destination operand is an MMX register and the second source operand is another MMX register or 64-bit memory location.

Mnemonic Opcode Description

PAVGW mmx1, mmx2/mem64

0F E3 /r

Averages packed 16-bit unsigned integer values in an MMX register and another MMX register or 64-bit memory location and writes the result in the destination MMX register.



Related Instructions

PAVGB

rFLAGS Affected

None

74 PAVGW

Exception	Real	Virtual 8086	Protected	Cause of Exception
Invalid opcode, #UD	X	Х	Х	The emulate bit (EM) of CR0 was set to 1.
	Х	X	Х	The SSE instructions are not supported, as indicated by bit 25 in CPUID standard function 1; and the AMD extensions to the MMX™ instruction set are not supported, as indicated by bit 22 of CPUID extended function 8000_0001h.
Device not available, #NM	Х	Х	Х	The task-switch bit (TS) of CR0 was set to 1.
Stack, #SS	Х	Х	Х	A memory address exceeded the stack segment limit or was non-canonical.
General protection, #GP	Х	Х	Х	A memory address exceeded a data segment limit or was non-canonical.
			Х	A null data segment was used to reference memory.
Page fault, #PF		Х	Х	A page fault resulted from the execution of the instruction.
x87 floating-point exception pending, #MF	Х	Х	Х	An unmasked x87 floating-point exception was pending.
Alignment check, #AC		Х	Х	An unaligned memory reference was performed while alignment checking was enabled.

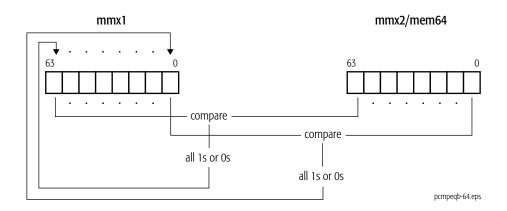
MMX

PCMPEQB

Packed Compare Equal Bytes

Compares corresponding packed bytes in the first and second source operands and writes the result of each compare in the corresponding byte of the destination (first source). For each pair of bytes, if the values are equal, the result is all 1s. If the values are not equal, the result is all 0s. The first source/destination operand is an MMX register and the second source operand is another MMX register or 64-bit memory location.

Mnemonic	Opcode	Description
PCMPEQB mmx1, mmx2/mem64	0F 74 <i>/r</i>	Compares packed bytes in an MMX register and an register or 64-bit memory location.



Related Instructions

PCMPEQD, PCMPEQW, PCMPGTB, PCMPGTD, PCMPGTW

rFLAGS Affected

None

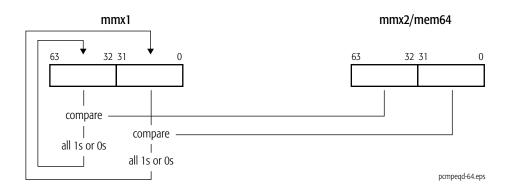
Exception	Real	Virtual 8086	Protected	Cause of Exception
Invalid opcode, #UD	Х	X	Х	The emulate bit (EM) of CR0 was set to 1.
	X	Х	Х	The MMX [™] instructions are not supported, as indicated by bit 23 in CPUID standard function 1 or extended function 8000_0001h.
Device not available, #NM	Χ	Х	Х	The task-switch bit (TS) of CR0 was set to 1.
Stack, #SS	Х	Х	Х	A memory address exceeded the stack segment limit or was non-canonical.
General protection, #GP	Х	Х	Х	A memory address exceeded a data segment limit or was non-canonical.
			Х	A null data segment was used to reference memory.
Page fault, #PF		Х	Х	A page fault resulted from the execution of the instruction.
x87 floating-point exception pending, #MF	Χ	Х	Х	An unmasked x87 floating-point exception was pending.
Alignment check, #AC		Х	Х	An unaligned memory reference was performed while alignment checking was enabled.

PCMPEQD

Packed Compare Equal Doublewords

Compares corresponding packed 32-bit values in the first and second source operands and writes the result of each compare in the corresponding 32 bits of the destination (first source). For each pair of doublewords, if the values are equal, the result is all 1s. If the values are not equal, the result is all 0s. The first source/destination operand is an MMX register and the second source operand is another MMX register or 64-bit memory location.

Mnemonic	Opcode	Description
PCMPEQD mmx1, mmx2/mem64	0F 76 <i>/r</i>	Compares packed doublewords in an MMX register and an MMX register or 64-bit memory location.



Related Instructions

PCMPEQB, PCMPEQW, PCMPGTB, PCMPGTD, PCMPGTW

rFLAGS Affected

None

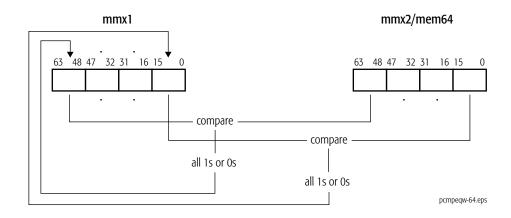
Exception	Real	Virtual 8086	Protected	Cause of Exception
Invalid opcode, #UD	Х	X	Х	The emulate bit (EM) of CR0 was set to 1.
	X	Х	Х	The MMX™ instructions are not supported, as indicated by bit 23 in CPUID standard function 1 or extended function 8000_0001h.
Device not available, #NM	Χ	Х	Х	The task-switch bit (TS) of CR0 was set to 1.
Stack, #SS	Х	Х	Х	A memory address exceeded the stack segment limit or was non-canonical.
General protection, #GP	Х	Х	Х	A memory address exceeded a data segment limit or was non-canonical.
			Х	A null data segment was used to reference memory.
Page fault, #PF		Х	Х	A page fault resulted from the execution of the instruction.
x87 floating-point exception pending, #MF	Х	Х	Х	An unmasked x87 floating-point exception was pending.
Alignment check, #AC		Х	Х	An unaligned memory reference was performed while alignment checking was enabled.

PCMPEQW

Packed Compare Equal Words

Compares corresponding packed 16-bit values in the first and second source operands and writes the result of each compare in the corresponding 16 bits of the destination (first source). For each pair of words, if the values are equal, the result is all 1s. If the values are not equal, the result is all 0s. The first source/destination operand is an MMX register and the second source operand is another MMX register or 64-bit memory location.

Mnemonic	Opcode	Description
PCMPEQW mmx1, mmx2/mem64	0F 75 <i>/r</i>	Compares packed 16-bit values in an MMX register and an MMX register or 64-bit memory location.



Related Instructions

PCMPEQB, PCMPEQD, PCMPGTB, PCMPGTD, PCMPGTW

rFLAGS Affected

None

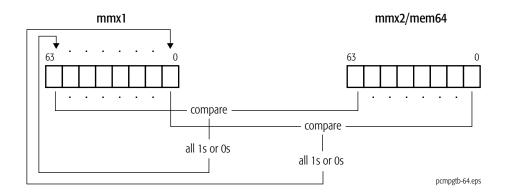
Exception	Real	Virtual 8086	Protected	Cause of Exception
Invalid opcode, #UD	Χ	Х	Х	The emulate bit (EM) of CR0 was set to 1.
	X	Х	Х	The MMX [™] instructions are not supported, as indicated by bit 23 in CPUID standard function 1 or extended function 8000_0001h.
Device not available, #NM	Χ	Х	Х	The task-switch bit (TS) of CR0 was set to 1.
Stack, #SS	Х	Х	Х	A memory address exceeded the stack segment limit or was non-canonical.
General protection, #GP	X	Х	Х	A memory address exceeded a data segment limit or was non-canonical.
			Х	A null data segment was used to reference memory.
Page fault, #PF		Х	Х	A page fault resulted from the execution of the instruction.
x87 floating-point exception pending, #MF	X	Х	Х	An unmasked x87 floating-point exception was pending.
Alignment check, #AC		Х	Х	An unaligned memory reference was performed while alignment checking was enabled.

PCMPGTB

Packed Compare Greater Than Signed Bytes

Compares corresponding packed signed bytes in the first and second source operands and writes the result of each compare in the corresponding byte of the destination (first source). For each pair of bytes, if the value in the first source operand is greater than the value in the second source operand, the result is all 1s. If the value in the first source operand is less than or equal to the value in the second source operand, the result is all 0s. The first source/destination operand is an MMX register and the second source operand is another MMX register or 64-bit memory location.

Mnemonic	Opcode	Description
PCMPGTB mmx1, mmx2/mem64	0F 64/r	Compares packed signed bytes in an MMX register and an MMX register or 64-bit memory location.



Related Instructions

PCMPEQB, PCMPEQD, PCMPEQW, PCMPGTD, PCMPGTW

rFLAGS Affected

None

82 PCMPGTB

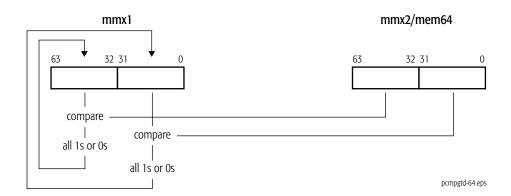
Exception	Real	Virtual 8086	Protected	Cause of Exception
Invalid opcode, #UD	Χ	Х	Х	The emulate bit (EM) of CR0 was set to 1.
	X	х	Х	The MMX™ instructions are not supported, as indicated by bit 23 in CPUID standard function 1 or extended function 8000_0001h.
Device not available, #NM	Χ	Х	Х	The task-switch bit (TS) of CR0 was set to 1.
Stack, #SS	Х	Х	Х	A memory address exceeded the stack segment limit or was non-canonical.
General protection, #GP	Х	Х	Х	A memory address exceeded a data segment limit or was non-canonical.
			Х	A null data segment was used to reference memory.
Page fault, #PF		Х	Х	A page fault resulted from the execution of the instruction.
x87 floating-point exception pending, #MF	Х	Х	Х	An unmasked x87 floating-point exception was pending.
Alignment check, #AC		Х	Х	An unaligned memory reference was performed while alignment checking was enabled.

PCMPGTD

Packed Compare Greater Than Signed Doublewords

Compares corresponding packed signed 32-bit values in the first and second source operands and writes the result of each compare in the corresponding 32 bits of the destination (first source). For each pair of doublewords, if the value in the first source operand is greater than the value in the second source operand, the result is all 1s. If the value in the first source operand is less than or equal to the value in the second source operand, the result is all 0s. The first source/destination operand is an MMX register and the second source operand is another MMX register or 64-bit memory location.

MnemonicOpcodeDescriptionPCMPGTD mmx1, mmx2/mem640F 66/rCompares packed signed 32-bit values in an MMX register and an MMX register or 64-bit memory location.



Related Instructions

PCMPEQB, PCMPEQD, PCMPEQW, PCMPGTB, PCMPGTW

rFLAGS Affected

None

84 PCMPGTD

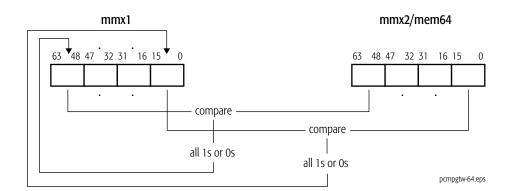
Exception	Real	Virtual 8086	Protected	Cause of Exception
Invalid opcode, #UD	Χ	Х	Х	The emulate bit (EM) of CR0 was set to 1.
	X	х	Х	The MMX™ instructions are not supported, as indicated by bit 23 in CPUID standard function 1 or extended function 8000_0001h.
Device not available, #NM	Χ	Х	Х	The task-switch bit (TS) of CR0 was set to 1.
Stack, #SS	Х	Х	Х	A memory address exceeded the stack segment limit or was non-canonical.
General protection, #GP	Х	Х	Х	A memory address exceeded a data segment limit or was non-canonical.
			Х	A null data segment was used to reference memory.
Page fault, #PF		Х	Х	A page fault resulted from the execution of the instruction.
x87 floating-point exception pending, #MF	Х	Х	Х	An unmasked x87 floating-point exception was pending.
Alignment check, #AC		Х	Х	An unaligned memory reference was performed while alignment checking was enabled.

PCMPGTW

Packed Compare Greater Than Signed Words

Compares corresponding packed signed 16-bit values in the first and second source operands and writes the result of each compare in the corresponding 16 bits of the destination (first source). For each pair of words, if the value in the first source operand is greater than the value in the second source operand, the result is all 1s. If the value in the first source operand is less than or equal to the value in the second source operand, the result is all 0s. The first source/destination operand is an MMX register and the second source operand is another MMX register or 64-bit memory location.

MnemonicOpcodeDescriptionPCMPGTW mmx1, mmx2/mem640F 65/rCompares packed signed 16-bit values in an MMX register and an MMX register or 64-bit memory location.



Related Instructions

PCMPEQB, PCMPEQD, PCMPEQW, PCMPGTB, PCMPGTD

rFLAGS Affected

None

86 PCMPGTW

Exception	Real	Virtual 8086	Protected	Cause of Exception
Invalid opcode, #UD	Χ	Х	Х	The emulate bit (EM) of CR0 was set to 1.
	X	х	Х	The MMX™ instructions are not supported, as indicated by bit 23 in CPUID standard function 1 or extended function 8000_0001h.
Device not available, #NM	Χ	Х	Х	The task-switch bit (TS) of CR0 was set to 1.
Stack, #SS	Х	Х	Х	A memory address exceeded the stack segment limit or was non-canonical.
General protection, #GP	Х	Х	Х	A memory address exceeded a data segment limit or was non-canonical.
			Х	A null data segment was used to reference memory.
Page fault, #PF		Х	Х	A page fault resulted from the execution of the instruction.
x87 floating-point exception pending, #MF	Х	Х	Х	An unmasked x87 floating-point exception was pending.
Alignment check, #AC		Х	Х	An unaligned memory reference was performed while alignment checking was enabled.

PEXTRW

Extract Packed Word

Extracts a 16-bit value from an MMX register, as selected by the immediate byte operand (as shown in Table 1-1) and writes it to the low-order word of a 32-bit general-purpose register, with zero-extension to 32 bits.

MnemonicOpcodeDescriptionPEXTRW reg32, mmx, imm80F C5/r ibExtracts a 16-bit value from an MMX register and writes it to low-order 16 bits of a general-purpose register.

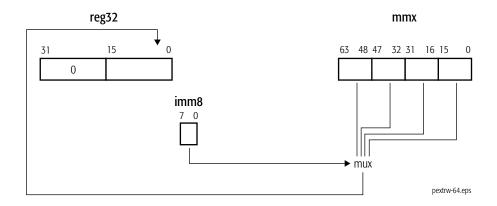


Table 1-1. Immediate-Byte Operand Encoding for 64-Bit PEXTRW

Immediate-Byte Bit Field	Value of Bit Field	Source Bits Extracted
	0	15-0
1–0	1	31–16
	2	47–32
	3	63–48

Related Instructions

PINSRW

88 PEXTRW

rFLAGS Affected

None

Exception	Real	Virtual 8086	Protected	Cause of Exception
Invalid opcode, #UD	Х	Х	Х	The emulate bit (EM) of CR0 was set to 1.
	X	Х	Х	The SSE instructions are not supported, as indicated by bit 25 in CPUID standard function 1; and the AMD extensions to the MMX™ instruction set are not supported, as indicated by bit 22 of CPUID extended function 8000_0001h.
Device not available, #NM	Х	Х	Х	The task-switch bit (TS) of CR0 was set to 1.
x87 floating-point exception pending, #MF	Х	Х	Х	An unmasked x87 floating-point exception was pending.

PF2ID

Packed Floating-Point to Integer Doubleword Converson

Converts two packed single-precision floating-point values in an MMX register or a 64-bit memory location to two packed 32-bit signed integer values and writes the converted values in another MMX register. If the result of the conversion is an inexact value, the value is truncated (rounded toward zero). The numeric range for source and destination operands is shown in Table 1-2.

Mnemonic Opcode Description

PF2ID mmx1, mmx2/mem64

0F 0F /r 1D

Converts packed single-precision floating-point values in an MMX register or memory location to a doubleword integer value in the destination MMX register.

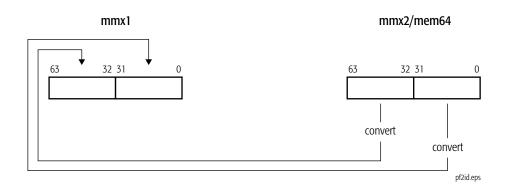


Table 1-2. Numeric Range for PF2ID Results

Source 2	Source 1 and Destination
0	0
Normal, abs(Source 2) < 1	0
Normal, −2 ³¹ < Source 2 <= −1	Round to zero (Source 2)
Normal, 1 <= Source 2 < 2 ³¹	Round to zero (Source 2)
Normal, Source $2 \ge 2^{31}$	7FFF_FFFFh
Normal, Source 2 <= −2 ³¹	8000_0000h
Unsupported	Undefined

90 PF2ID

Related Instructions

PF2IW, PI2FD, PI2FW

rFLAGS Affected

None

Exception	Real	Virtual 8086	Protected	Cause of Exception
Invalid opcode, #UD	Х	Х	Х	The emulate bit (EM) of CR0 was set to 1.
	Х	Х	Х	The AMD 3DNow!™ instructions are not supported, as indicated by bit 31 in CPUID extended function 8000_0001h.
Device not available, #NM	Χ	Х	Х	The task-switch bit (TS) of CR0 was set to 1.
Stack, #SS	Х	Х	Х	A memory address exceeded the stack segment limit or was non-canonical.
General protection, #GP	Х	Х	Х	A memory address exceeded a data segment limit or was non-canonical.
			Х	A null data segment was used to reference memory.
Page fault, #PF		Х	Х	A page fault resulted from the execution of the instruction.
x87 floating-point exception pending, #MF	Х	Х	Х	An unmasked x87 floating-point exception was pending.
Alignment check, #AC		Х	Х	An unaligned memory reference was performed while alignment checking was enabled.

PF2IW

Packed Floating-Point to Integer Word Conversion

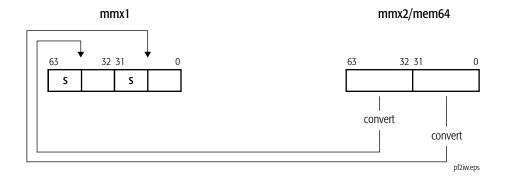
Converts two packed single-precision floating-point values in an MMX register or a 64-bit memory location to two packed 16-bit signed integer values, sign-extended to 32 bits, and writes the converted values in another MMX register. If the result of the conversion is an inexact value, the value is truncated (rounded toward zero). The numeric range for source and destination operands is shown in Table 1-3 on page 93. Arguments outside the range representable by signed 16-bit integers are saturated to the largest and smallest 16-bit integer, depending on their sign.

Mnemonic Opcode Description

PF2IW mmx1, mmx2/mem64

0F 0F /r 1C

Converts packed single-precision floating-point values in an MMX register or memory location to word integer values in the destination MMX register.



92 PF2IW

Table 1-3. Numeric Range for PF2IW Results

Source 2	Source 1 and Destination
0	0
Normal, abs(Source 2) < 1	0
Normal, -2 ¹⁵ < Source 2 <= -1	Round to zero (Source 2)
Normal, 1 <= Source 2 < 2 ¹⁵	Round to zero (Source 2)
Normal, Source 2 ≥= 2 ¹⁵	0000_7FFFh
Normal, Source 2 <= −2 ¹⁵	FFFF_8000h
Unsupported	Undefined

Related Instructions

PF2ID, PI2FD, PI2FW

rFLAGS Affected

None

Exception	Real	Virtual 8086	Protected	Cause of Exception
Invalid opcode, #UD	X	Х	Х	The emulate bit (EM) of CR0 was set to 1.
	Х	Х	Х	The AMD extensions to 3DNow!™ are not supported, as indicated by bit 30 in CPUID extended function 8000_0001h.
Device not available, #NM	Х	Х	Х	The task-switch bit (TS) of CR0 was set to 1.
Stack, #SS	Х	Х	Х	A memory address exceeded the stack segment limit or was non-canonical.
General protection, #GP	Х	Х	Х	A memory address exceeded a data segment limit or was non-canonical.
			Х	A null data segment was used to reference memory.

		Virtual		
Exception	Real	8086	Protected	Cause of Exception
Page fault, #PF		Х	Х	A page fault resulted from the execution of the instruction.
x87 floating-point exception pending, #MF	Х	Х	Х	An unmasked x87 floating-point exception was pending.
Alignment check, #AC		Х	Х	An unaligned memory reference was performed while alignment checking was enabled.

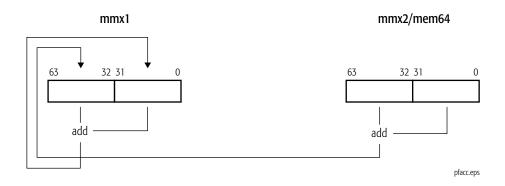
94 PF2IW

PFACC

Packed Floating-Point Accumulate

Adds the two single-precision floating-point values in the first source operand and adds the two single-precision values in the second source operand and writes the two results to the low-order and high-order doubleword, respectively, of the destination (first source). The first source/destination operand is an MMX register. The second source operand is another MMX register or 64-bit memory location.

Minemonic	Opcode	Description
PFACC mmx1, mmx2/mem64	OF OF /r AE	Accumulates packed single-precision floating-point values in an MMX register or 64-bit memory location and another MMX register and writes each result in the destination MMX register.



The numeric range for operands is shown in Table 1-4 on page 96.

PFACC 95

Table 1-4. Numeric Range for PFACC Results

Source (Inerand	High Operand ²				
Source Operand		0	Normal	Unsupported		
	0	+/- 0 ³	High Operand	High Operand		
Low Operand ¹	Normal	Low Operand	Normal, +/- 0 ⁴	Undefined		
	Unsupported ⁵	Low Operand	Undefined	Undefined		

- 1. Least-significant floating-point value in first or second source operand.
- 2. Most-significant floating-point value in first or second source operand.
- 3. The sign of the result is the logical AND of the signs of the low and high operands
- 4. If the absolute value of the infinitely precise result is less than 2⁻¹²⁶ (but not zero), the result is a zero with the sign of the operand (low or high) that is larger in magnitude. If the infinitely precise result is exactly zero, the result is zero with the sign of the low operand. If the absolute value of the infinitely precise result is greater than or equal to 2¹²⁸, the result is the largest normal number with the sign of the low operand.
- 5. "Unsupported" means that the exponent is all ones (1s).

Related Instructions

PFADD, PFNACC, PFPNACC

rFLAGS Affected

None

Exceptions

Exception	Real	Virtual 8086	Protected	Cause of Exception
Invalid opcode, #UD	Х	Х	Х	The emulate bit (EM) of CR0 was set to 1.
	X	Х	х	The AMD 3DNow!™ instructions are not supported, as indicated bit 31 in CPUID extended function 8000_0001h.
Device not available, #NM	Χ	Х	Х	The task-switch bit (TS) of CR0 was set to 1.
Stack, #SS	Х	Х	Х	A memory address exceeded the stack segment limit or was non-canonical.
General protection, #GP	Х	Х	Х	A memory address exceeded a data segment limit or was non-canonical.
			Х	A null data segment was used to reference memory.

96 PFACC

Exception	Real	Virtual 8086	Protected	Cause of Exception
Page fault, #PF		Х	Х	A page fault resulted from the execution of the instruction.
x87 floating-point exception pending, #MF	Х	Х	Х	An unmasked x87 floating-point exception was pending.
Alignment check, #AC		Х	Х	An unaligned memory reference was performed while alignment checking was enabled.

PFADD

Packed Floating-Point Add

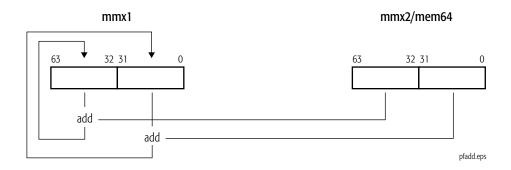
Adds each packed single-precision floating-point value in the first source operand to the corresponding packed single-precision floating-point value in the second operand and writes the result of each addition in the corresponding doubleword of the destination (first source). The first source/destination operand is an MMX register. The second source operand is another MMX register or 64-bit memory location. The numeric range for operands is shown in Table 1-5 on page 99.

Mnemonic Opcode Description

PFADD mmx1, mmx2/mem64

0F 0F /r 9E

Adds two packed single-precision floating-point values in an MMX register or 64-bit memory location and another MMX register and writes each result in the destination MMX register.



98 PFADD

Table 1-5.	Numeric	Range for	the PFADD	Results
------------	---------	-----------	-----------	---------

Source ()norand	Most-Significant Doubleword				
Source Operand		0	Normal	Unsupported		
	0	+/- 01	Source 2	Source 2		
Source 1 and Destination	Normal	Source 1	Normal, +/- 0 ²	Undefined		
	Unsupported ³	Source 1	Undefined	Undefined		

- 1. The sign of the result is the logical AND of the signs of the source operands
- If the absolute value of the infinitely precise result is less than 2⁻¹²⁶ (but not zero), the result is a zero with the sign of the source operand that is larger in magnitude. If the infinitely precise result is exactly zero, the result is zero with the sign of source 1. If the absolute value of the infinitely precise result is greater than or equal to 2¹²⁸, the result is the largest normal number with the sign of source 1.
- 3. "Unsupported" means that the exponent is all ones (1s).

Related Instructions

PFACC, PFNACC, PFPNACC

rFLAGS Affected

None

Exception	Real	Virtual 8086	Protected	Cause of Exception
Invalid opcode, #UD	X	Х	Х	The emulate bit (EM) of CR0 was set to 1.
	X	Х	X	The AMD 3DNow!™ instructions are not supported, as indicated by bit 31 in CPUID extended function 8000_0001h.
Device not available, #NM	Х	Х	Х	The task-switch bit (TS) of CR0 was set to 1.
Stack, #SS	Х	Х	Х	A memory address exceeded the stack segment limit or was non-canonical.
General protection, #GP	Х	Х	Х	A memory address exceeded a data segment limit or was non-canonical.
			Х	A null data segment was used to reference memory.

Exception	Real	Virtual 8086	Protected	Cause of Exception
Page fault, #PF		Χ	Х	A page fault resulted from the execution of the instruction.
x87 floating-point exception pending, #MF	Х	Х	Х	An unmasked x87 floating-point exception was pending.
Alignment check, #AC		Х	Х	An unaligned memory reference was performed while alignment checking was enabled.

100 PFADD

PFCMPEQ

Packed Floating-Point Compare Equal

Compares each of the two packed single-precision floating-point values in the first source operand with the corresponding packed single-precision floating-point value in the second source operand and writes the result of each comparison in the corresponding doubleword of the destination (first source). For each pair of floating-point values, if the values are equal, the result is all 1s. If the values are not equal, the result is all 0s. The first source/destination operand is an MMX register. The second source operand is another MMX register or 64-bit memory location. The numeric range for operands is shown in Table 1-6 on page 102.

Mnemonic Opcode Description

PFCMPEQ mmx1, mmx2/mem64

OF OF /r BO

Compares two pairs of packed single-precision floating-point values in an MMX register and an MMX register or 64-bit memory location.

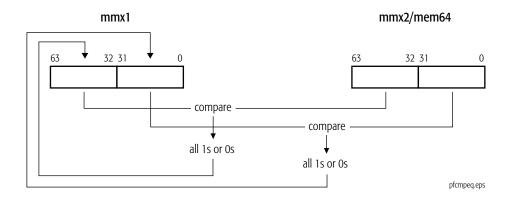


Table 1-6. Numeric Range for the PFCMPEQ Instruction

Operand	Value	Source 2					
Operand	value	0	Normal	Unsupported			
	0	O FFFF_FFFFh ¹		0000_0000h			
Source 1 and Destination	Normal	0000_0000h	0000_0000h or FFFF_FFFFh ²	0000_0000h			
	Unsupported ³	0000_0000h	0000_0000h	Undefined			

- 1. Positive zero is equal to negative zero.
- The result is FFFF_FFFFh if source 1 and source 2 have identical signs, exponents, and mantissas. Otherwise, the result is 0000_0000h.
- 3. "Unsupported" means that the exponent is all ones (1s).

Related Instructions

PFCMPGE, PFCMPGT

rFLAGS Affected

None

Exceptions

Exception	Real	Virtual 8086	Protected	Cause of Exception
Invalid opcode, #UD	Χ	Х	Х	The emulate bit (EM) of CR0 was set to 1.
	X	X	Х	The AMD 3DNow!™ instructions are not supported, as indicated by bit 31 in CPUID extended function 8000_0001h.
Device not available, #NM	Х	Х	Х	The task-switch bit (TS) of CR0 was set to 1.
Stack, #SS	Х	Х	Х	A memory address exceeded the stack segment limit or was non-canonical.
General protection, #GP	Х	Х	Х	A memory address exceeded a data segment limit or was non-canonical.
			Х	A null data segment was used to reference memory.

PFCMPEQ *102*

Exception	Real	Virtual 8086	Protected	Cause of Exception
Page fault, #PF		Х	Х	A page fault resulted from the execution of the instruction.
x87 floating-point exception pending, #MF	Х	Х	Х	An unmasked x87 floating-point exception was pending.
Alignment check, #AC		Х	Х	An unaligned memory reference was performed while alignment checking was enabled.

PFCMPGE

Packed Floating-Point Compare Greater or Equal

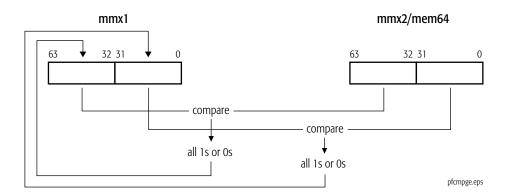
Compares each of the two packed single-precision floating-point values in the first source operand with the corresponding packed single-precision floating-point value in the second source operand and writes the result of each comparison in the corresponding doubleword of the destination (first source). For each pair of floating-point values, if the value in the first source operand is greater than or equal to the value in the second source operand, the result is all 1s. If the value in the first source operand is less than the value in the second source operand, the result is all 0s. The first source/destination operand is an MMX register. The second source operand is another MMX register or 64-bit memory location. The numeric range for operands is shown in Table 1-7 on page 105.

Mnemonic Opcode Description

PFCMPGE mmx1, mmx2/mem64

0F 0F /r 90

Compares two pairs of packed single-precision floating-point values in an MMX register and an MMX register or 64-bit memory location.



104 PFCMPGE

Operand	Value	Source 2				
Operand	value	0	Normal	Unsupported		
	0	o FFFF_FFFFh ¹		Undefined		
Source 1 and Destination	Normal	0000_0000h, FFFF_FFFFh ³	0000_0000h, FFFF_FFFFh ⁴	Undefined		
	Unsupported ⁵	Undefined	Undefined	Undefined		

- 1. Positive zero is equal to negative zero.
- 2. The result is FFFF_FFFFh, if source 2 is negative. Otherwise, the result is 0000_0000h.
- 3. The result is FFFF FFFFh, if source 1 is positive. Otherwise, the result is 0000 0000h.
- 4. The result is FFFF_FFFFh, if source 1 is positive and source 2 is negative, or if they are both negative and source 1 is smaller than or equal in magnitude to source 2, or if source 1 and source 2 are both positive and source 1 is greater than or equal in magnitude to source 2. The result is 0000_0000h in all other cases.
- 5. "Unsupported" means that the exponent is all ones (1s).

Related Instructions

PFCMPEQ, PFCMPGT

rFLAGS Affected

None

Exceptions

Exception	Real	Virtual 8086	Protected	Cause of Exception
Invalid opcode, #UD	X	Х	Х	The emulate bit (EM) of CR0 was set to 1.
	Х	Х	Х	The AMD 3DNow!™ instructions are not supported, as indicated by bit 31 in CPUID extended function 8000_0001h.
Device not available, #NM	Х	Х	Х	The task-switch bit (TS) of CR0 was set to 1.
Stack, #SS	Х	Х	Х	A memory address exceeded the stack segment limit or was non-canonical.
General protection, #GP	Х	Х	Х	A memory address exceeded a data segment limit or was non-canonical.
			Х	A null data segment was used to reference memory.

PFCMPGE 105

Exception	Real	Virtual 8086	Protected	Cause of Exception
Page fault, #PF		Χ	Х	A page fault resulted from the execution of the instruction.
x87 floating-point exception pending, #MF	Х	Х	Х	An unmasked x87 floating-point exception was pending.
Alignment check, #AC		Х	Х	An unaligned memory reference was performed while alignment checking was enabled.

106 PFCMPGE

PFCMPGT

Packed Floating-Point Compare Greater Than

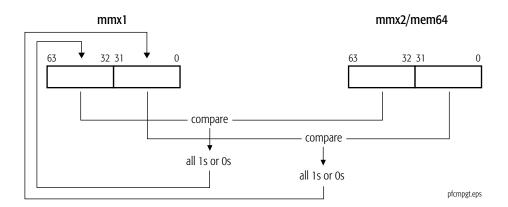
Compares each of the two packed single-precision floating-point values in the first source operand with the corresponding packed single-precision floating-point value in the second source operand and writes the result of each comparison in the corresponding doubleword of the destination (first source). For each pair of floating-point values, if the value in the first source operand is greater than the value in the second source operand, the result is all 1s. If the value in the first source operand is less than or equal to the value in the second source operand, the result is all 0s. The first source/destination operand is an MMX register. The second source operand is another MMX register or 64-bit memory location. The numeric range for operands is shown in Table 1-8 on page 108.

Mnemonic Opcode Description

PFCMPGT mmx1, mmx2/mem64

OF OF /r AO

Compares two pairs of packed single-precision floating-point values in an MMX register and an MMX register or 64-bit memory location.



PFCMPGT 107

Table 1-8. Numeric Range for the PFCMPGT Instruction

Operand	Value	Source 2				
Operand	value	0	Normal	Unsupported		
	0	0000_0000h	0000_0000h, FFFF_FFFFh ¹	Undefined		
Source 1 and Destination	Normal	0000_0000h, FFFF_FFFFh ²	0000_0000h, FFFF_FFFFh ³	Undefined		
	Unsupported ⁴	Unsupported ⁴ Undefined		Undefined		

- 1. The result is FFFF_FFFFh, if source 2 is negative. Otherwise, the result is 0000_0000h.
- 2. The result is FFFF FFFFh, if source 1 is positive. Otherwise, the result is 0000 0000h.
- 3. The result is FFFF_FFFFh, if source 1 is positive and source 2 is negative, or if they are both negative and source 1 is smaller in magnitude than source 2, or if source 1 and source 2 are positive and source 1 is greater in magnitude than source 2. The result is 0000_0000h in all other cases.
- 4. "Unsupported" means that the exponent is all ones (1s).

Related Instructions

PFCMPEQ, PFCMPGE

rFLAGS Affected

None

Exceptions

Exception	Real	Virtual 8086	Protected	Cause of Exception
Invalid opcode, #UD	X	Х	Х	The emulate bit (EM) of CR0 was set to 1.
	X	Х	Х	The AMD 3DNow!™ instructions are not supported, as indicated by bit 31 in CPUID extended function 8000_0001h.
Device not available, #NM	Х	Х	Х	The task-switch bit (TS) of CR0 was set to 1.
Stack, #SS	Х	Х	Х	A memory address exceeded the stack segment limit or was non-canonical.
General protection, #GP	Х	Х	Х	A memory address exceeded a data segment limit or was non-canonical.
			Х	A null data segment was used to reference memory.

108 PFCMPGT

Exception	Real	Virtual 8086	Protected	Cause of Exception
Page fault, #PF		Х	Х	A page fault resulted from the execution of the instruction.
x87 floating-point exception pending, #MF	Х	Х	Х	An unmasked x87 floating-point exception was pending.
Alignment check, #AC		Х	Х	An unaligned memory reference was performed while alignment checking was enabled.

PFMAX

Packed Single-Precision Floating-Point Maximum

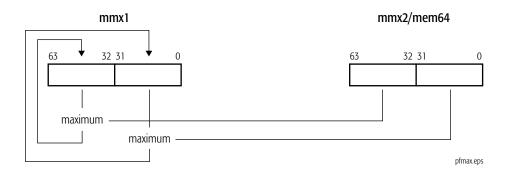
Compares each of the two packed single-precision floating-point values in the first source operand with the corresponding packed single-precision floating-point value in the second source operand and writes the maximum of the two values for each comparison in the corresponding doubleword of the destination (first source). The first source/destination operand is an MMX register. The second source operand is another MMX register or 64-bit memory location.

Mnemonic Opcode Description

PFMAX mmx1, mmx2/mem64

OF OF /r A4

Compares two pairs of packed single-precision values in an MMX register and another MMX register or 64-bit memory location and writes the maximum value of each comparison in the destination MMX register.



Any operation with a zero and a negative number returns positive zero. An operation consisting of two zeros returns positive zero. If either source operand is an undefined value, the result is undefined. The numeric range for source and destination operands is shown in Table 1-9 on page 111.

110 PFMAX

Operand	Value	Source 2					
Operand	value	0	Normal	Unsupported			
	0	+0	Source 2, +0 ¹	Undefined			
Source 1 and Destination	Normal	Source 1, +0 ²	Source 1/Source 2 ³	Undefined			
2 33	Unsupported ⁴	Undefined	Undefined	Undefined			

- 1. The result is source 2, if source 2 is positive. Otherwise, the result is positive zero.
- 2. The result is source 1, if source 1 is positive. Otherwise, the result is positive zero.
- 3. The result is source 1, if source 1 is positive and source 2 is negative. The result is source 1, if both are positive and source 1 is greater in magnitude than source 2. The result is source 1, if both are negative and source 1 is lesser in magnitude than source 2. The result is source 2 in all other cases.
- 4. "Unsupported" means that the exponent is all ones (1s).

Related Instructions

PFMIN

rFLAGS Affected

None

Exceptions

Exception	Real	Virtual 8086	Protected	Cause of Exception
Invalid opcode, #UD	Х	Х	Х	The emulate bit (EM) of CR0 was set to 1.
	Х	X	Х	The AMD 3DNow!™ instructions are not supported, as indicated by bit 31 in CPUID extended function 8000_0001h.
Device not available, #NM	Х	Х	Х	The task-switch bit (TS) of CR0 was set to 1.
Stack, #SS	Х	Х	Х	A memory address exceeded the stack segment limit or was non-canonical.
General protection, #GP	Х	Х	Х	A memory address exceeded a data segment limit or was non-canonical.
			Х	A null data segment was used to reference memory.

PFMAX 111

Exception	Real	Virtual 8086	Protected	Cause of Exception
Page fault, #PF		Χ	Х	A page fault resulted from the execution of the instruction.
x87 floating-point exception pending, #MF	Х	Х	Х	An unmasked x87 floating-point exception was pending.
Alignment check, #AC		Х	Х	An unaligned memory reference was performed while alignment checking was enabled.

112 PFMAX

PFMIN

Packed Single-Precision Floating-Point Minimum

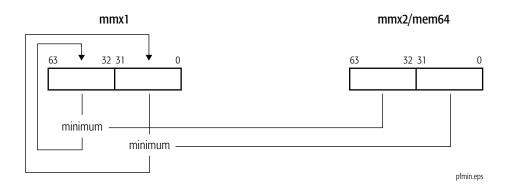
Compares each of the two packed single-precision floating-point values in the first source operand with the corresponding packed single-precision floating-point value in the second source operand and writes the minimum of the two values for each comparison in the corresponding doubleword of the destination (first source). The first source/destination operand is an MMX register. The second source operand is another MMX register or 64-bit memory location.

Mnemonic Opcode Description

PFMIN mmx1, mmx2/mem64

0F 0F /r 94

Compares two pairs of packed single-precision values in an MMX register and another MMX register or 64-bit memory location and writes the minimum value of each comparison in the destination MMX register.



Any operation with a zero and a positive number returns positive zero. An operation consisting of two zeros returns positive zero. If either source operand is an undefined value, the result is undefined. The numeric range for source and destination operands is shown in Table 1-10 on page 114.

PFMIN 113

Table 1-10. Numeric Range for the PFMIN Instruction

Operand	Value	Source 2		
		0	Normal	Unsupported
Source 1 and Destination	0	+0	Source 2, +0 ¹	Undefined
	Normal	Source 1, +0 ²	Source 1/Source 2 ³	Undefined
	Unsupported ⁴	Undefined	Undefined	Undefined

- 1. The result is source 2, if source 2 is negative. Otherwise, the result is positive zero.
- 2. The result is source 1, if source 1 is negative. Otherwise, the result is positive zero.
- 3. The result is source 1, if source 1 is negative and source 2 is positive. The result is source 1, if both are negative and source 1 is greater in magnitude than source 2. The result is source 1, if both are positive and source 1 is lesser in magnitude than source 2. The result is source 2 in all other cases.
- 4. "Unsupported" means that the exponent is all ones (1s).

Related Instructions

PFMAX

rFLAGS Affected

None

Exceptions

Exception	Real	Virtual 8086	Protected	Cause of Exception
Invalid opcode, #UD	Х	Х	Х	The emulate bit (EM) of CR0 was set to 1.
	Х	X	Х	The AMD 3DNow!™ instructions are not supported, as indicated by bit 31 in CPUID extended function 8000_0001h.
Device not available, #NM	Х	Х	Х	The task-switch bit (TS) of CR0 was set to 1.
Stack, #SS	Х	Х	Х	A memory address exceeded the stack segment limit or was non-canonical.
General protection, #GP	Х	Х	Х	A memory address exceeded a data segment limit or was non-canonical.
			Х	A null data segment was used to reference memory.

114 PFMIN

		Virtual		
Exception	Real	8086	Protected	Cause of Exception
Page fault, #PF		Х	Х	A page fault resulted from the execution of the instruction.
x87 floating-point exception pending, #MF	Х	Х	Х	An unmasked x87 floating-point exception was pending.
Alignment check, #AC		Х	Х	An unaligned memory reference was performed while alignment checking was enabled.

PFMUL

Packed Floating-Point Multiply

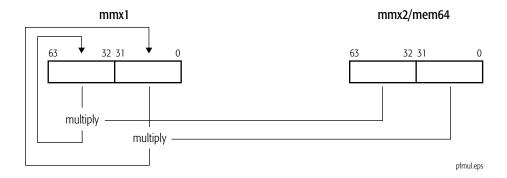
Multiplies each of the two packed single-precision floating-point values in the first source operand by the corresponding packed single-precision floating-point value in the second source operand and writes the result of each multiplication in the corresponding doubleword of the destination (first source). The numeric range for source and destination operands is shown in Table 1-11 on page 117. The first source/destination operand is an MMX register. The second source operand is another MMX register or 64-bit memory location.

Mnemonic Opcode Description

PFMUL mmx1, mmx2/mem64

OF OF /r B4

Multiplies packed single-precision floating-point values in an MMX register and another XMM register or 64-bit memory location and writes the result in the destination MMX register.



116 PFMUL

Table 1-11.	Numeric Ran	ge for the PFMUL	Instruction
-------------	-------------	------------------	-------------

Operand	Value	Value Source 2				
Operanu	value	0	Normal	Unsupported		
	0	+/- 01	+/- 01	+/- 01		
Source 1 and Destination	Normal	+/- 01	Normal, +/- 0 ²	Undefined		
	Unsupported ³	+/- 01	Undefined	Undefined		

Note:

- The sign of the result is the exclusive-OR of the signs of the source operands.
 If the absolute value of the result is less then 2⁻¹²⁶, the result is zero with the sign being the exclusive-OR of the signs of the source operands. If the absolute value of the product is greater than or equal to 2¹²⁸, the result is the largest normal number with the sign being the exclusive-OR of the signs of the source operands.
- 3. "Unsupported" means that the exponent is all ones (1s).

Related Instructions

None

rFLAGS Affected

None

Exception	Real	Virtual 8086	Protected	Cause of Exception
Invalid opcode, #UD	X	Х	Х	The emulate bit (EM) of CR0 was set to 1.
	Х	X	Х	The AMD 3DNow!™ instructions are not supported, as indicated by bit 31 in CPUID extended function 8000_0001h.
Device not available, #NM	Х	Х	Х	The task-switch bit (TS) of CR0 was set to 1.
Stack, #SS	Х	Х	Х	A memory address exceeded the stack segment limit or was non-canonical.
General protection, #GP	Х	Х	Х	A memory address exceeded a data segment limit or was non-canonical.
			Х	A null data segment was used to reference memory.

Exception	Real	Virtual 8086	Protected	Cause of Exception
Page fault, #PF		Х	Х	A page fault resulted from the execution of the instruction.
x87 floating-point exception pending, #MF	Х	Х	Х	An unmasked x87 floating-point exception was pending.
Alignment check, #AC		Х	Х	An unaligned memory reference was performed while alignment checking was enabled.

118 PFMUL

PFNACC

Packed Floating-Point Negative Accumulate

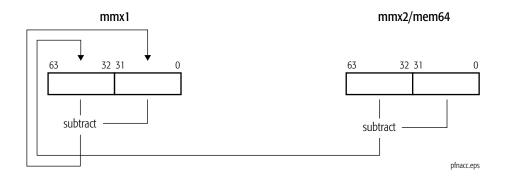
Subtracts the first source operand's high-order single-precision floating-point value from its low-order single-precision floating-point value, subtracts the second source operand's high-order single-precision floating-point value from its low-order single-precision floating-point value, and writes each result to the low-order or high-order doubleword, respectively, of the destination (first source). The first source/destination operand is an MMX register. The second source operand is another MMX register or 64-bit memory location.

Mnemonic Opcode Description

PFNACC mmx1, mmx2/mem64

0F 0F /r 8A

Subtracts the packed single-precision floating-point values in an MMX register or 64-bit memory location and another MMX register and writes each value in the destination MMX register.



The numeric range for operands is shown in Table 1-12 on page 120.

 Table 1-12.
 Numeric Range of PFNACC Results

Source (Onerand	High Operand ²				
Source Operand		0	Normal	Unsupported		
	0		- High Operand	- High Operand		
Low Operand ¹	Normal	Low Operand	Normal, +/- 0 ⁴	Undefined		
	Unsupported ⁵	Low Operand	Undefined	Undefined		

Note:

- 1. Least-significant floating-point value in first or second source operand.
- 2. Most-significant floating-point value in first or second source operand.
- 3. The sign is the logical AND of the sign of the low operand and the inverse of the sign of the high operand.
- 4. If the absolute value of the infinitely precise result is less than 2⁻¹²⁶ (but not zero), the result is a zero. If the low operand is larger in magnitude than the high operand, the sign of this zero is the same as the sign of the low operand, else it is the inverse of the sign of the high operand. If the infinitely precise result is exactly zero, the result is zero with the sign of the low operand. If the absolute value of the infinitely precise result is greater than or equal to 2¹²⁸, the result is the largest normal number with the sign of the low operand.
- 5. "Unsupported" means that the exponent is all ones (1s).

Related Instructions

PFSUB, PFACC, PFPNACC

rFLAGS Affected

None

Exceptions

Exception	Real	Virtual 8086	Protected	Cause of Exception
Invalid opcode, #UD	X	Х	Х	The emulate bit (EM) of CR0 was set to 1.
	Х	Х	Х	The AMD extensions to 3DNow!™ are not supported, as indicated by bit 30 in CPUID extended function 8000_0001h.
Device not available, #NM	Х	Х	Х	The task-switch bit (TS) of CR0 was set to 1.
Stack, #SS	Х	Х	Х	A memory address exceeded the stack segment limit or was non-canonical.
General protection, #GP	Х	Х	Х	A memory address exceeded a data segment limit or was non-canonical.
			Х	A null data segment was used to reference memory.

120 PFNACC

Exception	Real	Virtual 8086	Protected	Cause of Exception
Page fault, #PF		Х	Х	A page fault resulted from the execution of the instruction.
x87 floating-point exception pending, #MF	Х	Х	Х	An unmasked x87 floating-point exception was pending.
Alignment check, #AC		Х	Х	An unaligned memory reference was performed while alignment checking was enabled.

PFPNACC

Packed Floating-Point Positive-Negative Accumulate

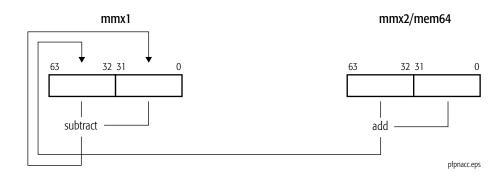
Subtracts the first source operand's high-order single-precision floating-point value from its low-order single-precision floating-point value, adds the two single-precision values in the second source operand, and writes each result to the low-order or high-order doubleword, respectively, of the destination (first source). The first source/destination operand is an MMX register. The second source operand is another MMX register or 64-bit memory location.

Mnemonic Opcode Description

PFPNACC mmx1, mmx2/mem64

0F 0F /r 8E

Subtracts the packed single-precision floating-point values in an MMX register, adds the packed single-precision floating-point values in another MMX register or 64-bit memory location, and writes each value in the destination MMX register.



The numeric range for operands is shown in Table 1-13 (for the low result) and Table 1-14 (for the high result), both on page 123.

122 PFPNACC

Source Operand		High Operand ²			
		0	Normal	Unsupported	
	0	+/- 0 ³	- High Operand	- High Operand	
Low Operand ¹	Normal	Low Operand	Normal, +/- 0 ⁴	Undefined	
-	Unsupported ⁵	Low Operand	Undefined	Undefined	

Table 1-13. Numeric Range of PFPNACC Result (Low Result)

Note:

- 1. Least-significant floating-point value in first or second source operand.
- 2. Most-significant floating-point value in first or second source operand.
- 3. The sign is the logical AND of the sign of the low operand and the inverse of the sign of the high operand.
- 4. If the absolute value of the infinitely precise result is less than 2⁻¹²⁶ (but not zero), the result is a zero. If the low operand is larger in magnitude than the high operand, the sign of this zero is the same as the sign of the low operand, else it is the inverse of the sign of the high operand. If the infinitely precise result is exactly zero, the result is zero with the sign of the low operand. If the absolute value of the infinitely precise result is greater than or equal to 2¹²⁸, the result is the largest normal number with the sign of the low operand.
- 5. "Unsupported" means that the exponent is all ones (1s).

Table 1-14. Numeric Range of PFPNACC Result (High Result)

Source (Inerand	High Operand ²				
Source Operand		0	Normal	Unsupported		
	0		High Operand	High Operand		
Low Operand ¹	Normal	Low Operand	Normal, +/- 0 ⁴	Undefined		
	Unsupported ⁵	Low Operand	Undefined	Undefined		

Note:

- 1. Least-significant floating-point value in first or second source operand.
- 2. Most-significant floating-point value in first or second source operand.
- 3. The sign is the logical AND of the signs of the low and high operands.
- 4. If the absolute value of the infinitely precise result is less than 2⁻¹²⁶ (but not zero), the result is zero with the sign of the operand (low or high) that is larger in magnitude. If the infinitely precise result is exactly zero, the result is zero with the sign of the low operand. If the absolute value of the infinitely precise result is greater than or equal to 2¹²⁸, the result is the largest normal number with the sign of the low operand.
- 5. "Unsupported" means that the exponent is all ones (1s).

Related Instructions

PFADD, PFSUB, PFACC, PFNACC

rFLAGS Affected

None

Exceptions

Exception	Real	Virtual 8086	Protected	Cause of Exception
Invalid opcode, #UD	Х	Х	Х	The emulate bit (EM) of CR0 was set to 1.
	X	Х	Х	The AMD extensions to 3DNow!™ are not supported, as indicated by bit 30 in CPUID extended function 8000_0001h.
Device not available, #NM	Χ	Х	Х	The task-switch bit (TS) of CR0 was set to 1.
Stack, #SS	Х	Х	Х	A memory address exceeded the stack segment limit or was non-canonical.
General protection, #GP	Х	Х	Х	A memory address exceeded a data segment limit or was non-canonical.
			Х	A null data segment was used to reference memory.
Page fault, #PF		Х	Х	A page fault resulted from the execution of the instruction.
x87 floating-point exception pending, #MF	X	Х	Х	An unmasked x87 floating-point exception was pending.
Alignment check, #AC		Х	Х	An unaligned memory reference was performed while alignment checking was enabled.

124 PFPNACC

PFRCP

Floating-Point Reciprocal Approximation

Computes the approximate reciprocal of the single-precision floating-point value in the low-order 32 bits of an MMX register or 64-bit memory location and writes the result in both doublewords of another MMX register. The result is accurate to 14 bits.

MnemonicOpcodeDescriptionPFRCP mmx1, mmx2/mem640F 0F /r 96Computes approximate reciprocal of single-precision floating-point value in an MMX register or 64-bit memory location and writes the result in both doublewords of the destination MMX register.



The PFRCP result can forwarded to the Newton-Raphson iteration step 1 (PFRCPIT1) and Newton-Raphson iteration step 2 (PFRCPIT2) instructions to increase the accuracy of the reciprocal. The first stage of this refinement in accuracy (PFRCPIT1) requires that the input and output of the previously executed PFRCP instruction be used as input to the PFRCPIT1 instruction.

The estimate contains the correct round-to-nearest value for approximately 99% of all arguments. The remaining arguments differ from the correct round-to-nearest value for the reciprocal by 1 unit-in-the-last-place (ulp). For details, see the data sheet or other software-optimization documentation relating to particular hardware implementations.

PFRCP 125

PFRCP(x) returns 0 for $x \ge 2^{-126}$. The numeric range for operands is shown in Table 1-15.

Table 1-15. Numeric Range for the PFRCP Result

Ope	erand	Source 1 and Destination	
	0	+/- Maximum Normal ¹	
Source 2	Normal	Normal, +/- 0 ²	
	Unsupported ³	Undefined	

Note:

- 1. The result has the same sign as the source operand.
- 2. If the absolute value of the result is less then 2^{-126} , the result is zero with the sign being the sign of the source operand. Otherwise, the result is a normal with the sign being the same sign as the source operand.
- 3. "Unsupported" means that the exponent is all ones (1s).

Examples

The general Newton-Raphson recurrence for the reciprocal 1/b is:

$$Z_{i+1} \leftarrow Z_{i} \cdot (2 - b \cdot Z_{i})$$

The following code sequence shows the computation of a/b:

```
X_0 = PFRCP(b)

X_1 = PFRCPIT1(b, X_0)

X_2 = PFRCPIT2(X_1, X_0)

q = PFMUL(a, X_2)
```

The 24-bit final reciprocal value is X_2 . The quotient is formed in the last step by multiplying the reciprocal by the dividend a.

Related Instructions

PFRCPIT1, PFRCPIT2

rFLAGS Affected

None

126 PFRCP

Exception	Real	Virtual 8086	Protected	Cause of Exception
Invalid opcode, #UD	Χ	Х	Х	The emulate bit (EM) of CR0 was set to 1.
	X	Х	Х	The AMD 3DNow!™ instructions are not supported, as indicated by bit 31 in CPUID extended function 8000_0001h.
Device not available, #NM	Χ	Х	Х	The task-switch bit (TS) of CR0 was set to 1.
Stack, #SS	Х	Х	Х	A memory address exceeded the stack segment limit or was non-canonical.
General protection, #GP	Х	Х	Х	A memory address exceeded a data segment limit or was non-canonical.
			Х	A null data segment was used to reference memory.
Page fault, #PF		Х	Х	A page fault resulted from the execution of the instruction.
x87 floating-point exception pending, #MF	Х	Х	Х	An unmasked x87 floating-point exception was pending.
Alignment check, #AC		Х	Х	An unaligned memory reference was performed while alignment checking was enabled.

PFRCPIT1

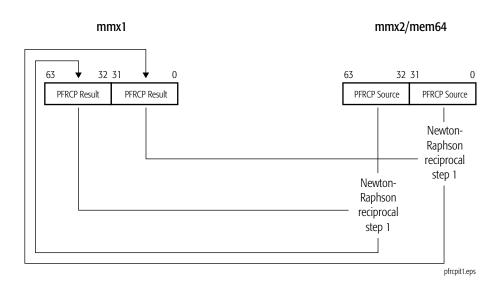
Packed Floating-Point Reciprocal Iteration 1

Performs the first step in the Newton-Raphson iteration to refine the reciprocal approximation produced by the PFRCP instruction. The first source/destination operand is an MMX register containing the results of two previous PFRCP instructions, and the second source operand is another MMX register or 64-bit memory location containing the source operands from the same PFRCP instructions.

Mnemonic Opcode Description

PFRCPIT1 mmx1, mmx2/mem64

OF OF /r A6 Refine approximate reciprocal of result from previous PFRCP instruction.



This instruction is only defined for those combinations of operands such that the first source operand (mmx1) is the approximate reciprocal of the second source operand (mmx2/mem64), and thus the range of the product, mmx1 * mmx2/mem64, is (0.5, 2). The initial approximation of an operand is accurate to about 12 bits, and the length of the operand itself is 24 bits, so the product of these two operands is greater than 24 bits. PFRCPIT1 applies the one's complement of the product and rounds the result to 32 bits. It then compresses the result to fit into 24 bits by removing the 8 redundant most-significant bits after the hidden integer bit.

The estimate contains the correct round-to-nearest value for approximately 99% of all arguments. The remaining arguments differ from the correct round-to-nearest value for the reciprocal by 1 unit-in-the-last-place (ulp). For details, see the data sheet or

128 PFRCPIT1

other software-optimization documentation relating to particular hardware implementations.

Operation

```
mmx1[31:0] = Compress (2 - mmx1[31:0] * (mmx2/mem64[31:0]) - 2^{31});

mmx1[63:32] = Compress (2 - mmx1[63:32] * (mmx2/mem64[63:32]) - 2^{31});
```

where:

"Compress" means discard the 8 redundant most-significant bits after the hidden integer bit.

Examples

The general Newton-Raphson recurrence for the reciprocal 1/b is:

$$Z_{i+1} \leftarrow Z_{i} \cdot (2 - b \cdot Z_{i})$$

The following code sequence computes a 24-bit approximation to a/b with one Newton-Raphson iteration:

```
X_0 = PFRCP(b)

X_1 = PFRCPIT1(b, X_0)

X_2 = PFRCPIT2(X_1, X_0)

Q = PFMUL(a, X_2)
```

a/b is formed in the last step by multiplying the reciprocal approximation by a.

Related Instructions

PFRCP, PFRCPIT2

rFLAGS Affected

None

Exception	Real	Virtual 8086	Protected	Cause of Exception
Invalid opcode, #UD	Х	Х	Х	The emulate bit (EM) of CR0 was set to 1.
	X	Х	Х	The AMD 3DNow!™ instructions are not supported, as indicated by bit 31 in CPUID extended function 8000_0001h.
Device not available, #NM	Х	Х	Х	The task-switch bit (TS) of CR0 was set to 1.
Stack, #SS	Х	Х	Х	A memory address exceeded the stack segment limit or was non-canonical.

Exception	Real	Virtual 8086	Protected	Cause of Exception
General protection, #GP	Х	Х	Х	A memory address exceeded a data segment limit or was non-canonical.
			Х	A null data segment was used to reference memory.
Page fault, #PF		Х	Х	A page fault resulted from the execution of the instruction.
x87 floating-point exception pending, #MF	Х	Х	Х	An unmasked x87 floating-point exception was pending.
Alignment check, #AC		Х	Х	An unaligned memory reference was performed while alignment checking was enabled.

130 PFRCPIT1

PFRCPIT2

Packed Floating-Point Reciprocal or Reciprocal Square Root Iteration 2

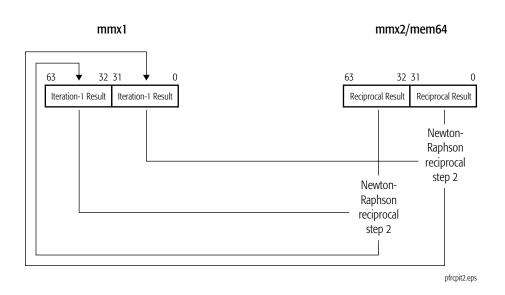
Performs the second and final step in the Newton-Raphson iteration to refine the reciprocal approximation produced by the PFRCP instruction or the reciprocal square-root approximation produced by the PFSQRT instruction. PFRCPIT2 takes two paired elements in each source operand. These paired elements are the results of a PFRCP and PFRCPIT1 instruction sequence or of a PFRSQRT and PFRSQIT1 instruction sequence. The first source/destination operand is an MMX register that contains the PFRCPIT1 or PFRSQIT1 results and the second source operand is another MMX register or 64-bit memory location that contains the PFRCP or PFRSQRT results.

Mnemonic Opcode Description

PFRCPIT2 mmx1, mmx2/mem64

OF OF /r B6

Refines approximate reciprocal result from previous PFRCP and PFRCPIT1 instructions or from previous PFRSQRT and PFRSQIT1 instructions.



The PFRCPIT2 instruction expands the compressed PFRCPIT1 or PFRSQIT1 results from 24 to 32 bits and multiplies them by their respective source operands. An optimal correction factor is added to the product, which is then rounded to 24 bits.

PFRCPIT2 131

The estimate contains the correct round-to-nearest value for approximately 99% of all arguments. The remaining arguments differ from the correct round-to-nearest value for the reciprocal by 1 unit-in-the-last-place (ulp). For details, see the data sheet or other software-optimization documentation relating to particular hardware implementations.

Operation

```
mmx1[31:0] = Expand(mmx1[31:0]) * mmx2/mem64[31:0];

mmx1[63:32] = Expand(mmx1[63:32]) * mmx2/mem64[63:32];
```

where:

"Expand" means convert a 24-bit significand to a 32-bit significand according to the following rule:

```
temp[31:0] = \{1'b1, 8\{mmx1[22]\}, mmx1[22:0]\};
```

Examples

The general Newton-Raphson recurrence for the reciprocal 1/b is:

```
Z_{i+1} \leftarrow Z_{i} \cdot (2 - b \cdot Z_{i})
```

The following code sequence computes a 24-bit approximation to a/b with one Newton-Raphson iteration:

```
X_0 = PFRCP(b)

X_1 = PFRCPIT1(b, X_0)

X_2 = PFRCPIT2(X_1, X_0)

Q = PFMUL(a, X_2)
```

a/b is formed in the last step by multiplying the reciprocal approximation by a.

Related Instructions

PFRCP, PFRCPIT1, PFRSQRT, PFRSQIT1

rFLAGS Affected

None

132 PFRCPIT2

Exception	Real	Virtual 8086	Protected	Cause of Exception
Invalid opcode, #UD	Χ	Х	Х	The emulate bit (EM) of CR0 was set to 1.
	X	Х	Х	The AMD 3DNow!™ instructions are not supported, as indicated by bit 31 in CPUID extended function 8000_0001h.
Device not available, #NM	Χ	Х	Х	The task-switch bit (TS) of CR0 was set to 1.
Stack, #SS	Х	Х	Х	A memory address exceeded the stack segment limit or was non-canonical.
General protection, #GP	Х	Х	Х	A memory address exceeded a data segment limit or was non-canonical.
			Х	A null data segment was used to reference memory.
Page fault, #PF		Х	Х	A page fault resulted from the execution of the instruction.
x87 floating-point exception pending, #MF	Х	Х	Х	An unmasked x87 floating-point exception was pending.
Alignment check, #AC		Х	Х	An unaligned memory reference was performed while alignment checking was enabled.

PFRSQIT1

Packed Floating-Point Reciprocal Square Root Iteration 1

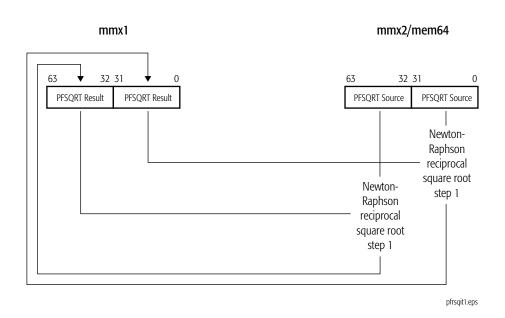
Performs the first step in the Newton-Raphson iteration to refine the reciprocal square-root approximation produced by the PFSQRT instruction. The first source/destination operand is an MMX register containing the result from a previous PFRSQRT instruction, and the second source operand is another MMX register or 64-bit memory location containing the source operand from the same PFRSQRT instruction.

Mnemonic Opcode Description

PFRSQIT1 mmx1, mmx2/mem64

OF OF /r A7

Refines reciprocal square root approximation of previous PFRSQRT instruction



This instruction is only defined for those combinations of operands such that the first source operand (mmx1) is the approximate reciprocal of the second source operand (mmx2/mem64), and thus the range of the product, mmx1 * mmx2/mem64, is (0.5, 2). The length of both operands is 24 bits, so the product of these two operands is greater than 24 bits. The product is normalized and then rounded to 32 bits. The one's complement of the result is applied, a 1 is added as the most-significant bit, and the result re-normalized. The result is then compressed to fit into 24 bits by removing 8

134 PFRSQIT1

redundant most-significant bits after the hidden integer bit, and the exponent is reduced by 1 to account for the division by 2.

Operation

```
mmx1[31:0] = Compress ((3 - mmx1[31:0] * (mmx2/mem64[31:0]) - <math>2^{31})/2);

mmx1[63:32] = Compress ((3 - mmx1[63:32] * (mmx2/mem64[63:32]) - <math>2^{31})/2);
```

where:

"Compress" means discard the 8 redundant most-significant bits after the hidden integer bit.

Examples

The following code sequence shows how the PFRSQRT and PFMUL instructions can be used to compute a = 1/sqrt(b):

```
X_0 = PFRSQRT(b)

X_1 = PFMUL(XO, XO)

X_2 = PFRSQIT1(b, X_1)

A = PFRCPIT2(X_2, X_0)
```

Related Instructions

PFRCPIT2, PFRSQRT

rFLAGS Affected

None

Exception	Real	Virtual 8086	Protected	Cause of Exception
Invalid opcode, #UD	X	Х	Х	The emulate bit (EM) of CR0 was set to 1.
	X	Х	Х	The AMD 3DNow!™ instructions are not supported, as indicated by bit 31 in CPUID extended function 8000_0001h.
Device not available, #NM	Х	Х	Х	The task-switch bit (TS) of CR0 was set to 1.
Stack, #SS	Х	Х	Х	A memory address exceeded the stack segment limit or was non-canonical.
General protection, #GP	Х	Х	Х	A memory address exceeded a data segment limit or was non-canonical.
			Х	A null data segment was used to reference memory.

136

Exception	Real	Virtual 8086	Protected	Cause of Exception
Page fault, #PF		Х	Х	A page fault resulted from the execution of the instruction.
x87 floating-point exception pending, #MF	Х	Х	Х	An unmasked x87 floating-point exception was pending.
Alignment check, #AC		Х	Х	An unaligned memory reference was performed while alignment checking was enabled.

PFRSQRT

Packed Floating-Point Reciprocal Square Root Approximation


Computes the approximate reciprocal square root of the single-precision floating-point value in the low-order 32 bits of an MMX register or 64-bit memory location and writes the result in each doubleword of another MMX register. The source operand is single-precision with a 24-bit significand, and the result is accurate to 15 bits. Negative operands are treated as positive operands for purposes of reciprocal square-root computation, with the sign of the result the same as the sign of the source operand.

Mnemonic Opcode Description

PFRSQRT mmx1, mmx2/mem64

0F 0F /r 97

Computes approximate reciprocal square root of a packed singleprecision floating-point value.



This instruction can be used together with the PFRSQIT1 and PFRCPIT2 instructions to increase accuracy. The first stage of this refinement in accuracy (PFRSQIT1) requires that the input and output of the previously executed PFRSQRT instruction be used as input to the PFRSQIT1 instruction.

The estimate contains the correct round-to-nearest value for approximately 99% of all arguments. The remaining arguments differ from the correct round-to-nearest value for the reciprocal by 1 unit-in-the-last-place (ulp). For details, see the data sheet or other software-optimization documentation relating to particular hardware implementations.

The numeric range for operands is shown in Table 1-16 on page 138.

Table 1-16. Numeric Range for the PFRCP Result

Operand		Source 1 and Destination
	0	+/- Maximum Normal ¹
Source 2	Normal	Normal ¹
	Unsupported ²	Undefined ¹

Note:

- 1. The result has the same sign as the source operand.
- 2. "Unsupported" means that the exponent is all ones (1s).

Examples

The following code sequence shows how the PFRSQRT and PFMUL instructions can be used to compute a = 1/sqrt (b):

```
X_0 = PFRSQRT(b)

X_1 = PFMUL(X_0, X_0)

X_2 = PFRSQIT1(b, X_1)

A = PFRCPIT2(X_2, X_0)
```

Related Instructions

PFRCPIT2, PFRSQIT1

rFLAGS Affected

None

Exception	Real	Virtual 8086	Protected	Cause of Exception
Invalid opcode, #UD	X	Х	Х	The emulate bit (EM) of CR0 was set to 1.
	X	Х	Х	The AMD 3DNow!™ instructions are not supported, as indicated by bit 31 in CPUID extended function 8000_0001h.
Device not available, #NM	Χ	Х	Х	The task-switch bit (TS) of CR0 was set to 1.
Stack, #SS	Х	Х	Х	A memory address exceeded the stack segment limit or was non-canonical.

Exception	Real	Virtual 8086	Protected	Cause of Exception
General protection, #GP	Х	Х	Х	A memory address exceeded a data segment limit or was non-canonical.
			X	A null data segment was used to reference memory.
Page fault, #PF		Х	Х	A page fault resulted from the execution of the instruction.
x87 floating-point exception pending, #MF	Х	Х	Х	An unmasked x87 floating-point exception was pending.
Alignment check, #AC		Х	Х	An unaligned memory reference was performed while alignment checking was enabled.

PFSUB

Packed Floating-Point Subtract

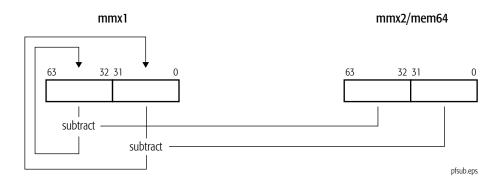
Subtracts each packed single-precision floating-point value in the second source operand from the corresponding packed single-precision floating-point value in the first source operand and writes the result of each subtraction in the corresponding doubleword of the destination (first source). The first source/destination operand is an MMX register. The second source operand is another MMX register or 64-bit memory location. The numeric range for operands is shown in Table 1-17 on page 141.

Mnemonic Opcode Description

PFSUB mmx1, mmx2/mem64

0F 0F /r 9A

Subtracts packed single-precision floating-point values in an MMX register or 64-bit memory location from packed single-precision floating-point values in another MMX register and writes the result in the destination MMX register.



140 PFSUB

Table 1-17. Numeric Range for the Pl	FSUB Results
--------------------------------------	--------------

Source (Inorand	Source 2				
Source Operand		0 Normal Uns		Unsupported		
	0	+/- 01	- Source 2	- Source 2		
Source 1 and Destination	Normal	Source 1	Normal, +/- 0 ²	Undefined		
	Unsupported ³	Source 1	Undefined	Undefined		

Note:

- 1. The sign of the result is the logical AND of the sign of source 1 and the inverse of the sign of source 2
- 2. If the absolute value of the infinitely precise result is less than 2⁻¹²⁶ (but not zero), the result is a zero. If the source operand that is larger in magnitude is source 1, the sign of this zero is the same as the sign of source 1, else it is the inverse of the sign of source 2. If the infinitely precise result is exactly zero, the result is zero with the sign of source 1. If the absolute value of the infinitely precise result is greater than or equal to 2¹²⁸, the result is the largest normal number with the sign of source 1.
- 3. "Unsupported" means that the exponent is all ones (1s).

Related Instructions

PFSUBR

rFLAGS Affected

None

Exception	Real	Virtual 8086	Protected	Cause of Exception
Invalid opcode, #UD	X	Х	Х	The emulate bit (EM) of CR0 was set to 1.
	X	Х	Х	The AMD 3DNow!™ instructions are not supported, as indicated by bit 31 in CPUID extended function 8000_0001h.
Device not available, #NM	Х	Х	Х	The task-switch bit (TS) of CR0 was set to 1.
Stack, #SS	Х	Х	Х	A memory address exceeded the stack segment limit or was non-canonical.
General protection, #GP	Х	Х	Х	A memory address exceeded a data segment limit or was non-canonical.
			Х	A null data segment was used to reference memory.

Exception	Real	Virtual 8086	Protected	Cause of Exception
Page fault, #PF		Х	Х	A page fault resulted from the execution of the instruction.
x87 floating-point exception pending, #MF	Х	Х	Х	An unmasked x87 floating-point exception was pending.
Alignment check, #AC		Х	Х	An unaligned memory reference was performed while alignment checking was enabled.

142 PFSUB

PFSUBR

Packed Floating-Point Subtract Reverse

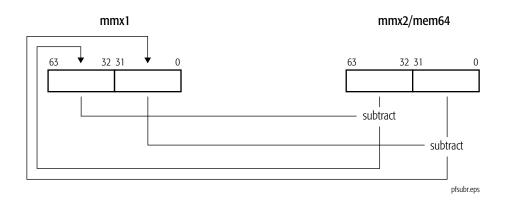
Subtracts each packed single-precision floating-point value in the first source operand from the corresponding packed single-precision floating-point value in the second source operand and writes the result of each subtraction in the corresponding dword of the destination (first source). The first source/destination operand is an MMX register. The second source operand is another MMX register or 64-bit memory location. The numeric range for operands is shown in Table 1-18 on page 144.

Mnemonic Opcode Description

PFSUBR mmx1, mmx2/mem64

OF OF /r AA

Subtracts packed single-precision floating-point values in an MMX register from packed single-precision floating-point values in another MMX register or 64-bit memory location and writes the result in the destination MMX register.



PFSUBR 143

Table 1-18. Numeric Range for the PFSUBR Results

Source (Inorand	Source 2				
Source Operand		0	Normal	Unsupported		
	0	+/- 01	Source 2	Source 2		
Source 1 and Destination	Normal	- Source 1	Normal, +/- 0 ²	Undefined		
2 333.144011	Unsupported ³	- Source 1	Undefined	Undefined		

Note:

- 1. The sign is the logical AND of the sign of source 2 and the inverse of the sign of source 1.
- 2. If the absolute value of the infinitely precise result is less than 2⁻¹²⁶ (but not zero), the result is a zero. If the source operand that is larger in magnitude is source 2, the sign of this zero is the same as the sign of source 2, else it is the inverse of the sign of source 1. If the infinitely precise result is exactly zero, the result is zero with the sign of source 2. If the absolute value of the infinitely precise result is greater than or equal to 2¹²⁸, the result is the largest normal number with the sign of source 2.
- 3. "Unsupported" means that the exponent is all ones (1s).

Related Instructions

PFSUB

rFLAGS Affected

None

Exceptions0

Exception	Real	Virtual 8086	Protected	Cause of Exception
Invalid opcode, #UD	Х	Х	Х	The emulate bit (EM) of CR0 was set to 1.
	Х	Х	Х	The AMD 3DNow!™ instructions are not supported, as indicated by bit 31 in CPUID extended function 8000_0001h.
Device not available, #NM	Х	Х	Х	The task-switch bit (TS) of CR0 was set to 1.
Stack, #SS	Х	Х	Х	A memory address exceeded the stack segment limit or was non-canonical.
General protection, #GP	Х	Х	Х	A memory address exceeded a data segment limit or was non-canonical.
			Х	A null data segment was used to reference memory.

144 PFSUBR

Exception	Real	Virtual 8086	Protected	Cause of Exception
Page fault, #PF		Χ	Х	A page fault resulted from the execution of the instruction.
x87 floating-point exception pending, #MF	Х	Х	Х	An unmasked x87 floating-point exception was pending.
Alignment check, #AC		Х	Х	An unaligned memory reference was performed while alignment checking was enabled.

PI2FD

Packed Integer to Floating-Point Doubleword Conversion

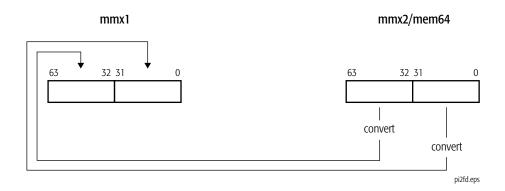
Converts two packed 32-bit signed integer values in an MMX register or a 64-bit memory location to two packed single-precision floating-point values and writes the converted values in another MMX register. If the result of the conversion is an inexact value, the value is truncated (rounded toward zero).

Mnemonic Opcode Description

PI2FD mmx1, mmx2/mem64

OF OF /r OD

Converts packed doubleword integers in an MMX register or 64-bit memory location to single-precision floating-point values in the destination MMX register. Inexact results are truncated.



Related Instructions

PF2ID, PF2IW, PI2FW

rFLAGS Affected

None

146 PI2FD

Exception	Real	Virtual 8086	Protected	Cause of Exception
Invalid opcode, #UD	Χ	X	Х	The emulate bit (EM) of CR0 was set to 1.
	X	Х	Х	The AMD 3DNow!™ instructions are not supported, as indicated by bit 31 in CPUID extended function 8000_0001h.
Device not available, #NM	Χ	Х	Х	The task-switch bit (TS) of CR0 was set to 1.
Stack, #SS	Х	Х	Х	A memory address exceeded the stack segment limit or was non-canonical.
General protection, #GP	Х	Х	Х	A memory address exceeded a data segment limit or was non-canonical.
			Х	A null data segment was used to reference memory.
Page fault, #PF		Х	Х	A page fault resulted from the execution of the instruction.
x87 floating-point exception pending, #MF	Х	Х	Х	An unmasked x87 floating-point exception was pending.
Alignment check, #AC		Х	Х	An unaligned memory reference was performed while alignment checking was enabled.

PI2FW

Packed Integer to Floating-Point Word Conversion

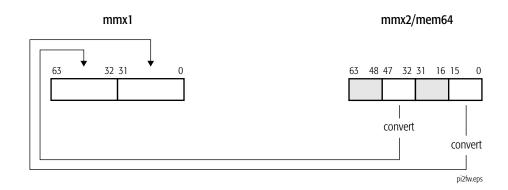
Converts two packed 16-bit signed integer values in an MMX register or a 64-bit memory location to two packed single-precision floating-point values and writes the converted values in another MMX register.

Mnemonic Opcode Description

PI2FW mmx1, mmx2/mem64

0F 0F /r 0C

Converts packed 16-bit integers in an XMM register or 64-bit memory location to packed single-precision floating-point values in the destination MMX register.



Related Instructions

PF2ID, PF2IW, PI2FD

Exceptions

Exception	Real	Virtual 8086	Protected	Cause of Exception
Invalid opcode, #UD	Х	Х	Х	The emulate bit (EM) of CR0 was set to 1.
	X	Х	Х	The AMD extensions to 3DNow!™ are not supported, as indicated by bit 30 in CPUID extended function 8000_0001h.
Device not available, #NM	Χ	Х	Х	The task-switch bit (TS) of CR0 was set to 1.
Stack, #SS	Х	Х	Х	A memory address exceeded the stack segment limit or was non-canonical.

148 PI2FW

Exception	Real	Virtual 8086	Protected	Cause of Exception
General protection, #GP	Х	Х	Х	A memory address exceeded a data segment limit or was non-canonical.
			Х	A null data segment was used to reference memory.
Page fault, #PF		Х	Х	A page fault resulted from the execution of the instruction.
x87 floating-point exception pending, #MF	Х	Х	Х	An unmasked x87 floating-point exception was pending.
Alignment check, #AC		Х	Х	An unaligned memory reference was performed while alignment checking was enabled.

PINSRW

Packed Insert Word

Inserts a 16-bit value from the low-order word of a 32-bit general purpose register or a 16-bit memory location into an MMX register. The location in the destination register is selected by the immediate byte operand, a shown in Table 1-19. The other words in the destination register operand are not modified.

MnemonicOpcodeDescriptionPINSRW mmx, reg32/mem16, imm80F C4/r ibInserts a 16-bit value from a general-purpose register or memory location into an MMX register.

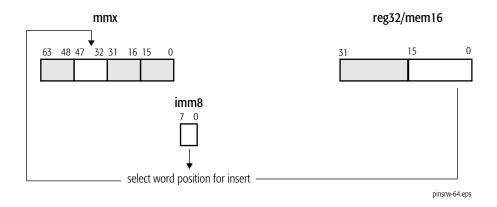


Table 1-19. Immediate-Byte Operand Encoding for 64-Bit PINSRW

Immediate-Byte Bit Field	Value of Bit Field	Destination Bits Filled
1–0	0	15-0
	1	31–16
	2	47–32
	3	63–48

Related Instructions

PEXTRW

150 PINSRW

rFLAGS Affected

None

Exception	Real	Virtual 8086	Protected	Cause of Exception	
Invalid opcode, #UD	Х	Х	Х	The emulate bit (EM) of CR0 was set to 1.	
	Х	Х	X	The SSE instructions are not supported, as indicated by bit 25 in CPUID standard function 1; and the AMD extensions to the MMX™ instruction set are not supported, as indicated by bit 22 of CPUID extended function 8000_0001h.	
Device not available, #NM	Х	Х	Х	The task-switch bit (TS) of CR0 was set to 1.	
Stack, #SS	Х	Х	Х	A memory address exceeded the stack segment limit or was non-canonical.	
General protection, #GP	Х	Х	Х	A memory address exceeded a data segment limit or was non-canonical.	
			Х	A null data segment was used to reference memory.	
Page fault, #PF		Х	Х	A page fault resulted from the execution of the instruction.	
x87 floating-point exception pending, #MF	Х	Х	Х	An unmasked x87 floating-point exception was pending.	
Alignment check, #AC		Х	Х	An unaligned memory reference was performed while alignment checking was enabled.	

PMADDWD

Packed Multiply Words and Add Doublewords

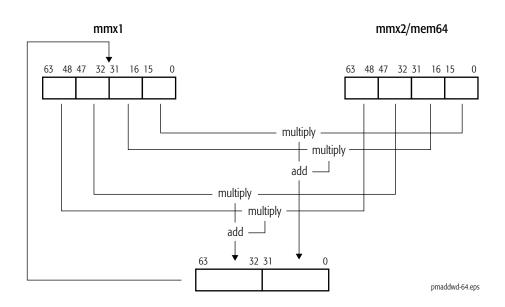
Multiplies each packed 16-bit signed value in the first source operand by the corresponding packed 16-bit signed value in the second source operand, adds the adjacent intermediate 32-bit results of each multiplication (for example, the multiplication results for the adjacent bit fields 63–48 and 47–32, and 31–16 and 15–0), and writes the 32-bit result of each addition in the corresponding doubleword of the destination (first source). The first source/destination operand is an MMX register and the second source operand is another MMX register or 64-bit memory location.

Mnemonic Opcode Description

PMADDWD mmx1, mmx2/mem64

0F F5 /r

Multiplies four packed 16-bit signed values in an MMX register and another MMX register or 64-bit memory location, adds intermediate results, and writes the result in the destination MMX register.



If all four of the 16-bit source operands used to produce a 32-bit multiply-add result have the value 8000h, the 32-bit result is 8000_0000h, which is not the correct 32-bit signed result.

Related Instructions

PMULHUW, PMULHW, PMULLW, PMULUDQ

152 PMADDWD

rFLAGS Affected

None

		Virtual		
Exception	Real	8086	Protected	Cause of Exception
Invalid opcode, #UD	Х	Х	Х	The emulate bit (EM) of CR0 was set to 1.
	Х	Х	Х	The MMX™ instrucitons are not supported, as indicated by bit 23 in CPUID standard function 1 or extended function 8000_0001h.
Device not available, #NM	Х	Х	Х	The task-switch bit (TS) of CR0 was set to 1.
Stack, #SS	Х	Х	Х	A memory address exceeded the stack segment limit or was non-canonical.
General protection, #GP	Х	Х	Х	A memory address exceeded a data segment limit or was non-canonical.
			Х	A null data segment was used to reference memory.
Page fault, #PF		Х	Х	A page fault resulted from the execution of the instruction.
x87 floating-point exception pending, #MF	Х	Х	Х	An unmasked x87 floating-point exception was pending.
Alignment check, #AC		Х	Х	An unaligned memory reference was performed while alignment checking was enabled.

PMAXSW

Packed Maximum Signed Words

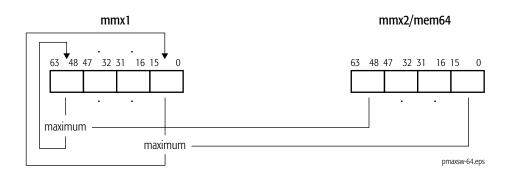
Compares each of the packed 16-bit signed integer values in the first source operand with the corresponding packed 16-bit signed integer value in the second source operand and writes the maximum of the two values for each comparison in the corresponding word of the destination (first source). The first source/destination and second source operands are an MMX register and an MMX register or 64-bit memory location.

Mnemonic	Opcode	Description
----------	--------	-------------

PMAXSW mmx1, mmx2/mem64

OF EE/r

Compares packed signed 16-bit integer values in an MMX register and another MMX register or 64-bit memory location and writes the maximum value of each compare in destination MMX register.



Related Instructions

PMAXUB, PMINSW, PMINUB

rFLAGS Affected

None

154 PMAXSW

Exception	Real	Virtual 8086	Protected	Cause of Exception	
Invalid opcode, #UD	Χ	Х	Х	The emulate bit (EM) of CR0 was set to 1.	
	Х	Х	X	The SSE instructions are not supported, as indicated by bit 25 in CPUID standard function 1; and the AMD extensions to MMX are not supported, as indicated by bit 22 of CPUID extended function 8000_0001h.	
Device not available, #NM	Х	Х	Х	The task-switch bit (TS) of CR0 was set to 1.	
Stack, #SS	Х	Х	Х	A memory address exceeded the stack segment limit or was non-canonical.	
General protection, #GP	Х	Х	Х	A memory address exceeded a data segment limit or was non-canonical.	
			Х	A null data segment was used to reference memory.	
Page fault, #PF		Х	Х	A page fault resulted from the execution of the instruction.	
x87 floating-point exception pending, #MF	Х	Х	Х	An unmasked x87 floating-point exception was pending.	
Alignment check, #AC		Х	Х	An unaligned memory reference was performed while alignment checking was enabled.	

PMAXUB

Packed Maximum Unsigned Bytes

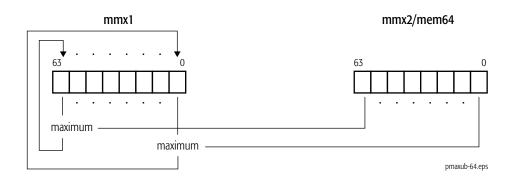
Compares each of the packed 8-bit unsigned integer values in the first source operand with the corresponding packed 8-bit unsigned integer value in the second source operand and writes the maximum of the two values for each comparison in the corresponding byte of the destination (first source). The first source/destination and second source operands are an MMX register and an MMX register or 64-bit memory location.

Opcode	Description
	Opcode

PMAXUB mmx1, mmx2/mem64

0F DE /r

Compares packed unsigned 8-bit integer values in an MMX register and another MMX register or 64-bit memory location and writes the maximum value of each compare in the destination MMX register.



Related Instructions

PMAXSW, PMINSW, PMINUB

rFLAGS Affected

None

156 PMAXUB

Exception	Real	Virtual 8086	Protected	Cause of Exception	
Invalid opcode, #UD	Χ	Х	Х	The emulate bit (EM) of CR0 was set to 1.	
	Х	Х	X	The SSE instructions are not supported, as indicated by bit 25 in CPUID standard function 1; and the AMD extensions to MMX are not supported, as indicated by bit 22 of CPUID extended function 8000_0001h.	
Device not available, #NM	Х	Х	Х	The task-switch bit (TS) of CR0 was set to 1.	
Stack, #SS	Х	Х	Х	A memory address exceeded the stack segment limit or was non-canonical.	
General protection, #GP	Х	Х	Х	A memory address exceeded a data segment limit or was non-canonical.	
			Х	A null data segment was used to reference memory.	
Page fault, #PF		Х	Х	A page fault resulted from the execution of the instruction.	
x87 floating-point exception pending, #MF	Х	Х	Х	An unmasked x87 floating-point exception was pending.	
Alignment check, #AC		Х	Х	An unaligned memory reference was performed while alignment checking was enabled.	

PMINSW

Packed Minimum Signed Words

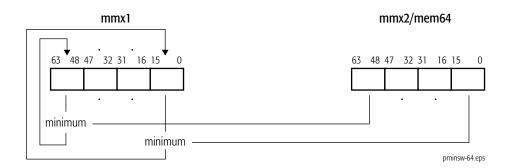
Compares each of the packed 16-bit signed integer values in the first source operand with the corresponding packed 16-bit signed integer value in the second source operand and writes the minimum of the two values for each comparison in the corresponding word of the destination (first source). The first source/destination and second source operands are an MMX register and an MMX register or 64-bit memory location.

Mnemonic Opcode Description

PMINSW mmx1, mmx2/mem64

OF EA /r

Compares packed signed 16-bit integer values in an MMX register and another MMX register or 64-bit memory location and writes the minimum value of each compare in the destination MMX register.



Related Instructions

PMAXSW, PMAXUB, PMINUB

rFLAGS Affected

None

158 PMINSW

Exception	Real	Virtual 8086	Protected	Cause of Exception	
Invalid opcode, #UD	Χ	Х	Х	The emulate bit (EM) of CR0 was set to 1.	
	Х	Х	X	The SSE instructions are not supported, as indicated by bit 25 in CPUID standard function 1; and the AMD extensions to MMX are not supported, as indicated by bit 22 of CPUID extended function 8000_0001h.	
Device not available, #NM	Х	Х	Х	The task-switch bit (TS) of CR0 was set to 1.	
Stack, #SS	Х	Х	Х	A memory address exceeded the stack segment limit or was non-canonical.	
General protection, #GP	Х	Х	Х	A memory address exceeded a data segment limit or was non-canonical.	
			Х	A null data segment was used to reference memory.	
Page fault, #PF		Х	Х	A page fault resulted from the execution of the instruction.	
x87 floating-point exception pending, #MF	Х	Х	Х	An unmasked x87 floating-point exception was pending.	
Alignment check, #AC		Х	Х	An unaligned memory reference was performed while alignment checking was enabled.	

PMINUB

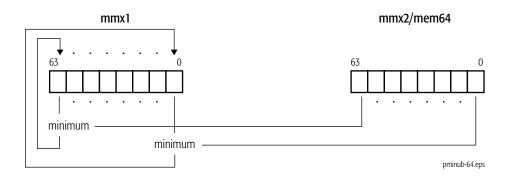
Packed Minimum Unsigned Bytes

Compares each of the packed 8-bit unsigned integer values in the first source operand with the corresponding packed 8-bit unsigned integer value in the second source operand and writes the minimum of the two values for each comparison in the corresponding byte of the destination (first source). The first source/destination operand is an MMX register and the second source operand is another MMX register or 64-bit memory location.

Mnemonic Opcode Description

PMINUB mmx1, mmx2/mem64 OF DA /r

Compares packed unsigned 8-bit integer values in an MMX register and another MMX register or 64-bit memory location and writes the minimum value of each comparison in the destination MMX register.



Related Instructions

PMAXSW, PMAXUB, PMINSW

rFLAGS Affected

None

160 PMINUB

Exception	Real	Virtual 8086	Protected	Cause of Exception
Invalid opcode, #UD	X	Х	Х	The emulate bit (EM) of CR0 was set to 1.
	Х	Х	Х	The SSE instructions are not supported, as indicated by bit 25 in CPUID standard function 1; and the AMD extensions to MMX are not supported, as indicated by bit 22 of CPUID extended function 8000_0001h.
Device not available, #NM	Х	Х	Х	The task-switch bit (TS) of CR0 was set to 1.
Stack, #SS	Х	Х	Х	A memory address exceeded the stack segment limit or was non-canonical.
General protection, #GP	Х	Х	Х	A memory address exceeded a data segment limit or was non-canonical.
			Х	A null data segment was used to reference memory.
Page fault, #PF		Х	Х	A page fault resulted from the execution of the instruction.
x87 floating-point exception pending, #MF	Х	Х	Х	An unmasked x87 floating-point exception was pending.
Alignment check, #AC		Х	Х	An unaligned memory reference was performed while alignment checking was enabled.

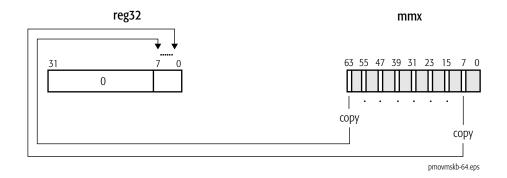
PMOVMSKB

Packed Move Mask Byte

Moves the most-significant bit of each byte in the source operand to the destination, with zero-extension to 32. The destination and source operands are a 32-bit general-purpose register and an MMX register.

If the source operand is an XMM register, the result is written to the low-order word of the general-purpose register. If the source operand is an MMX register, the result is written to the low-order byte of the general-purpose register.

Mnemonic	Opcode	Description
PMOVMSKB reg32, mmx	0F D7 /r	Moves most-significant bit of each byte in an MMX register to the low-order byte of a 32-bit general-purpose register.



Related Instructions

MOVMSKPD, MOVMSKPS

rFLAGS Affected

None

Exception	Real	Virtual 8086	Protected	Cause of Exception
Invalid opcode, #UD	Х	Х	Х	The emulate bit (EM) of CR0 was set to 1.
	Х	Х	Х	The SSE instructions are not supported, as indicated by bit 25 in CPUID standard function; 1 and the AMD extensions to MMX are not supported, as indicated by bit 22 of CPUID extended function 8000_0001h.
Device not available, #NM	Х	Х	Х	The task-switch bit (TS) of CR0 was set to 1.
x87 floating-point exception pending, #MF	Х	Х	Х	An unmasked x87 floating-point exception was pending.

PMULHRW

Packed Multiply High Rounded Word

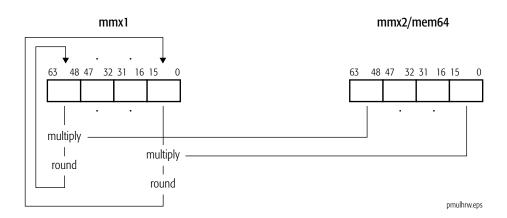
Multiplies each of the four packed 16-bit signed integer values in the first source operand by the corresponding packed 16-bit integer value in the second source operand, adds 8000h to the lower 16 bits of the intermediate 32-bit result of each multiplication, and writes the high-order 16 bits of each result in the corresponding word of the destination (first source) The addition of 8000h results in the rounding of the result, providing a numerically more accurate result than the PMULHW instruction, which truncates the result. The first source/destination operand is an MMX register. The second source operand is another MMX register or 64-bit memory location.

Mnemonic Opcode Description

PMULHRW mmx1, mmx2/mem64

OF OF /r B7

Multiply 16-bit signed integer values in an MMX register and another MMX register or 64-bit memory location and write rounded result in the destination MMX register.



Related Instructions

None

rFLAGS Affected

None

164 PMULHRW

Exception	Real	Virtual 8086	Protected	Cause of Exception
Invalid opcode, #UD	Χ	Х	Х	The emulate bit (EM) of CR0 was set to 1.
	X	Х	Х	The AMD 3DNow!™ instructions are not supported, as indicated by bit 31 in CPUID extended function 8000_0001h.
Device not available, #NM	Х	Х	Х	The task-switch bit (TS) of CR0 was set to 1.
Stack, #SS	Х	Х	Х	A memory address exceeded the stack segment limit or was non-canonical.
General protection, #GP	Х	Х	Х	A memory address exceeded a data segment limit or was non-canonical.
			Х	A null data segment was used to reference memory.
Page fault, #PF		Х	Х	A page fault resulted from the execution of the instruction.
x87 floating-point exception pending, #MF	Х	Х	Х	An unmasked x87 floating-point exception was pending.
Alignment check, #AC		Х	Х	An unaligned memory reference was performed while alignment checking was enabled.

PMULHUW

Packed Multiply High Unsigned Word

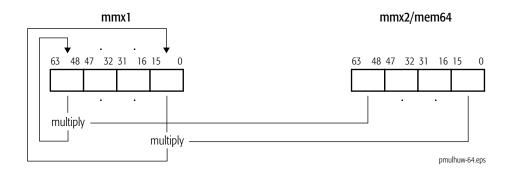
Multiplies each packed unsigned 16-bit values in the first source operand by the corresponding packed unsigned word in the second source operand and writes the high-order 16 bits of each intermediate 32-bit result in the corresponding word of the destination (first source). The first source/destination operand is an MMX register and the second source operand is another MMX register or 64-bit memory location.

Mnemonic	Opcode	Description

PMULHUW mmx1, mmx2/mem64

0F E4 /r

Multiplies packed 16-bit values in an MMX register by the packed 16-bit values in another MMX register or 64-bit memory location and writes the high-order 16 bits of each result in the destination MMX register.



Related Instructions

PMADDWD, PMULHW, PMULLW, PMULUDQ

rFLAGS Affected

None

166 PMULHUW

Exception	Real	Virtual 8086	Protected	Cause of Exception
Invalid opcode, #UD	Х	Х	Х	The emulate bit (EM) of CR0 was set to 1.
	Х	Х	Х	The SSE instructions are not supported, as indicated by bit 25 in CPUID standard function 1; and the AMD extensions to MMX are not supported, as indicated by bit 22 of CPUID extended function 8000_0001h.
Device not available, #NM	Х	Х	Х	The task-switch bit (TS) of CR0 was set to 1.
Stack, #SS	Х	Х	Х	A memory address exceeded the stack segment limit or was non-canonical.
General protection, #GP	Х	Х	Х	A memory address exceeded a data segment limit or was non-canonical.
			Х	A null data segment was used to reference memory.
Page fault, #PF		Х	Х	A page fault resulted from the execution of the instruction.
x87 floating-point exception pending, #MF	Х	Х	Х	An unmasked x87 floating-point exception was pending.
Alignment check, #AC		Х	Х	An unaligned memory reference was performed while alignment checking was enabled.

PMULHW

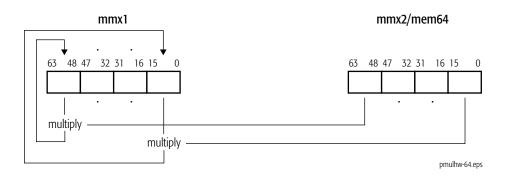
Packed Multiply High Signed Word

Multiplies each packed 16-bit signed integer value in the first source operand by the corresponding packed 16-bit signed integer in the second source operand and writes the high-order 16 bits of the intermediate 32-bit result of each multiplication in the corresponding word of the destination (first source). The first source/destination operand is an MMX register and the second source operand is another MMX register or 64-bit memory location.

Mnemonic	Opcode	Description
----------	--------	-------------

PMULHW mmx1, mmx2/mem64 OF E5 /r

Multiplies packed 16-bit signed integer values in an MMX register and another MMX register or 64-bit memory location and writes the high-order 16 bits of each result in the destination MMX register.



Related Instructions

PMADDWD, PMULHUW, PMULLW, PMULUDQ

rFLAGS Affected

None

168 PMULHW

Exception	Real	Virtual 8086	Protected	Cause of Exception
Invalid opcode, #UD	Χ	Х	Х	The emulate bit (EM) of CR0 was set to 1.
	X	Х	Х	The MMX™ instructions are not supported, as indicated by bit 23 in CPUID standard function 1 or extended function 8000_0001h.
Device not available, #NM	Х	Х	Х	The task-switch bit (TS) of CR0 was set to 1.
Stack, #SS	Х	Х	Х	A memory address exceeded the stack segment limit or was non-canonical.
General protection, #GP	Х	Х	Х	A memory address exceeded a data segment limit or was non-canonical.
			Х	A null data segment was used to reference memory.
Page fault, #PF		Х	Х	A page fault resulted from the execution of the instruction.
x87 floating-point exception pending, #MF	Х	Х	Х	An unmasked x87 floating-point exception was pending.
Alignment check, #AC		Х	Х	An unaligned memory reference was performed while alignment checking was enabled.

PMULLW

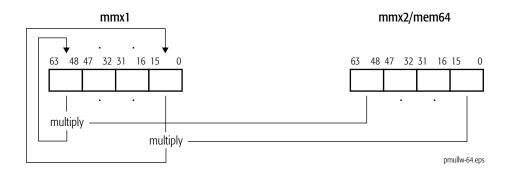
Packed Multiply Low Signed Word

Multiplies each packed 16-bit signed integer value in the first source operand by the corresponding packed 16-bit signed integer in the second source operand and writes the low-order 16 bits of the intermediate 32-bit result of each multiplication in the corresponding word of the destination (first source). The first source/destination operand is an MMX register and the second source operand is another MMX register or 64-bit memory location.

Mnemonic	Opcode	Description
----------	--------	-------------

PMULLW mmx1, mmx2/mem64 0F D5 /r

Multiplies packed 16-bit signed integer values in an MMX register and another MMX register or 64-bit memory location and writes the low-order 16 bits of each result in the destination MMX register.



Related Instructions

PMADDWD, PMULHUW, PMULHW, PMULUDQ

rFLAGS Affected

None

170 PMULLW

Exception	Real	Virtual 8086	Protected	Cause of Exception
Invalid opcode, #UD	Х	Х	Х	The emulate bit (EM) of CR0 was set to 1.
	Х	Х	Х	The MMX [™] instructions are not supported, as indicated by bit 23 in CPUID standard function 1 or extended function 8000_0001h.
Device not available, #NM	Х	Х	Х	The task-switch bit (TS) of CR0 was set to 1.
Stack, #SS	Х	Х	Х	A memory address exceeded the stack segment limit or was non-canonical.
General protection, #GP	Х	Х	Х	A memory address exceeded a data segment limit or was non-canonical.
			Х	A null data segment was used to reference memory.
Page fault, #PF		Х	Х	A page fault resulted from the execution of the instruction.
x87 floating-point exception pending, #MF	Х	Х	Х	An unmasked x87 floating-point exception was pending.
Alignment check, #AC		Х	Х	An unaligned memory reference was performed while alignment checking was enabled.

PMULUDQ

Packed Multiply Unsigned Doubleword and Store Quadword

Multiplies two 32-bit unsigned integer values in the low-order doubleword of the first and second source operands and writes the 64-bit result in the destination (first source). The first source/destination operand is an MMX register and the second source operand is another MMX register or 64-bit memory location.

winemonic	Opcoae	Description
PMULUDQ mmx1, mmx2/mem64	0F F4 <i>/r</i>	Multiplies low-order 32-bit unsigned integer value in an MMX register and another MMX register or 64-bit memory location and writes the 64-bit result in the destination MMX register.



Related Instructions

PMADDWD, PMULHUW, PMULHW, PMULLW

rFLAGS Affected

None

Exception	Real	Virtual 8086	Protected	Cause of Exception
Invalid opcode, #UD	Χ	Х	Х	The emulate bit (EM) of CR0 was set to 1.
	Х	Х	х	The SSE2 instructions are not supported, as indicated by bit 26 in CPUID standard function 1.
Device not available, #NM	Х	Х	Х	The task-switch bit (TS) of CR0 was set to 1.
Stack, #SS	Х	Х	Х	A memory address exceeded the stack segment limit or was non-canonical.
General protection, #GP	Х	Х	Х	A memory address exceeded a data segment limit or was non-canonical.
			Х	A null data segment was used to reference memory.
Page fault, #PF		Х	Х	A page fault resulted from the execution of the instruction.
x87 floating-point exception pending, #MF	Х	Х	Х	An unmasked x87 floating-point exception was pending.
Alignment check, #AC		Х	Х	An unaligned memory reference was performed while alignment checking was enabled.

POR

Packed Logical Bitwise OR

Performs a bitwise logical OR of the values in the first and second source operands and writes the result in the destination (first source). The first source/destination operand is an MMX register and the second source operand is another MMX register or 64-bit memory location.

Mnemonic	Opcode	Description

POR mmx1, mmx2/mem64 OF EB/r

Performs bitwise logical OR of values in an MMX register and in another MMX register or 64-bit memory location and writes the result in the destination MMX register.



Related Instructions

PAND, PANDN, PXOR

rFLAGS Affected

None

174 POR

Exception	Real	Virtual 8086	Protected	Cause of Exception
Invalid opcode, #UD	Х	Х	Х	The emulate bit (EM) of CR0 was set to 1.
	Х	Х	Х	The MMX™ instructions are not supported, as indicated by bit 23 in CPUID standard function 1 or extended function 8000_0001h.
Device not available, #NM	Х	Х	Х	The task-switch bit (TS) of CR0 was set to 1.
Stack, #SS	Х	Х	Х	A memory address exceeded the stack segment limit or was non-canonical.
General protection, #GP	Х	Х	Х	A memory address exceeded a data segment limit or was non-canonical.
			Х	A null data segment was used to reference memory.
Page fault, #PF		Х	Х	A page fault resulted from the execution of the instruction.
x87 floating-point exception pending, #MF	Х	Х	Х	An unmasked x87 floating-point exception was pending.
Alignment check, #AC		Х	Х	An unaligned memory reference was performed while alignment checking was enabled.

PSADBW

Packed Sum of Absolute Differences of Bytes Into a Word

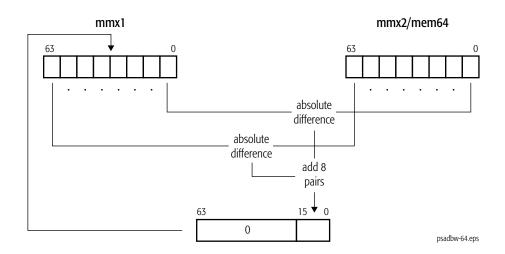
Computes the absolute differences of eight corresponding packed 8-bit unsigned integers in the first and second source operands and writes the unsigned 16-bit integer result of the sum of the eight differences in a word in the destination (first source). The first source/destination operand is an MMX register and the second source operand is another MMX register or 64-bit memory location. The result is stored in the low-order word of the destination operand, and the remaining bytes in the destination are cleared to all 0s.

Mnemonic Opcode Description

PSADBW mmx1, mmx2/mem64

0F F6 /r

Compute the sum of the absolute differences of packed 8-bit unsigned integer values in an MMX register and another MMX register or 64-bit memory location and writes the 16-bit unsigned integer result in the destination MMX register.



rFLAGS Affected

None

176 PSADBW

Exception	Real	Virtual 8086	Protected	Cause of Exception
Invalid opcode, #UD	X	Х	Х	The emulate bit (EM) of CR0 was set to 1.
	Х	Х	Х	The SSE instructions are not supported, as indicated by bit 25 in CPUID standard function 1; and the AMD extensions to MMX are not supported, as indicated by bit 22 of CPUID extended function 8000_0001h.
Device not available, #NM	Х	Х	Х	The task-switch bit (TS) of CR0 was set to 1.
Stack, #SS	Х	Х	Х	A memory address exceeded the stack segment limit or was non-canonical.
General protection, #GP	Х	Х	Х	A memory address exceeded a data segment limit or was non-canonical.
			Х	A null data segment was used to reference memory.
Page fault, #PF		Х	Х	A page fault resulted from the execution of the instruction.
x87 floating-point exception pending, #MF	Х	Х	Х	An unmasked x87 floating-point exception was pending.
Alignment check, #AC		Х	Х	An unaligned memory reference was performed while alignment checking was enabled.

PSHUFW

Packed Shuffle Words

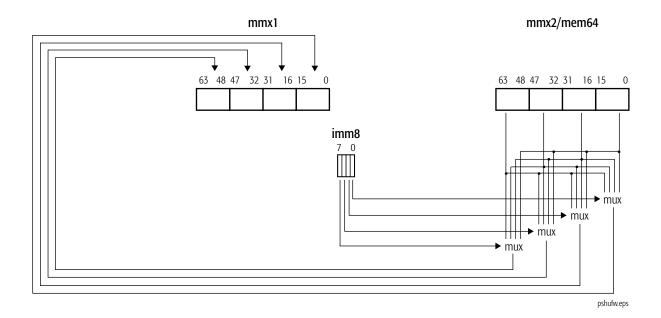
Moves any one of the four packed words in an MMX register or 64-bit memory location to a specified word location in another MMX register. In each case, the selection of the value of the destination word is determined by a two-bit field in the immediate-byte operand, with bits 0 and 1 selecting the contents of the low-order word, bits 2 and 3 selecting the second word, bits 4 and 5 selecting the third word, and bits 6 and 7 selecting the high-order word. Refer to Table 1-20 on page 179. A word in the source operand may be copied to more than one word in the destination.

Mnemonic Opcode Description

PSHUFW mmx1, mmx2/mem64, imm8

0F 70 /r ib

Shuffles packed 16-bit values in an MMX register or 64-bit memory location and puts the result in another XMM register.



178 PSHUFW

Table 1-20. Immediate-Byte Operand Encoding for PSHUFW

Destination Bits Filled	Immediate-Byte Bit Field	Value of Bit Field	Source Bits Moved
		0	15-0
15–0	1–0	1	31–16
15-0	1-0	2	47–32
		3	63-48
		0	15-0
71 10	7.2	1	31–16
31–16	3–2	2	47–32
		3	63-48
		0	15-0
47–32	5–4	1	31–16
47-32	3-4	2	47–32
		3	63-48
		0	15-0
67.40	7–6	1	31–16
63–48	7-0	2	47–32
		3	63–48

Related Instructions

PSHUFD, PSHUFHW, PSHUFLW

rFLAGS Affected

None

Exception	Real	Virtual 8086	Protected	Cause of Exception
Invalid opcode, #UD	Х	X	Х	The emulate bit (EM) of CR0 was set to 1.
	Х	Х	Х	The SSE instructions are not supported, as indicated by bit 25 in CPUID standard function 1; and the AMD extensions to MMX are not supported, as indicated by bit 22 of CPUID extended function 8000_0001h.
Device not available, #NM	Х	Х	Х	The task-switch bit (TS) of CR0 was set to 1.
Stack, #SS	Х	Х	Х	A memory address exceeded the stack segment limit or was non-canonical.
General protection, #GP	Х	Х	Х	A memory address exceeded a data segment limit or was non-canonical.
			Х	A null data segment was used to reference memory.
Page fault, #PF		Х	Х	A page fault resulted from the execution of the instruction.
x87 floating-point exception pending, #MF	Х	Х	Х	An unmasked x87 floating-point exception was pending.
Alignment check, #AC		Х	Х	An unaligned memory reference was performed while alignment checking was enabled.

180 PSHUFW

PSLLD

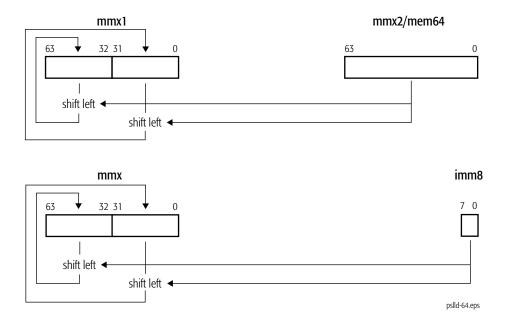
Packed Shift Left Logical Doublewords

Left-shifts each of the packed 32-bit values in the first source operand by the number of bits specified in the second source operand and writes each shifted value in the corresponding doubleword of the destination (first source). The first source/destination and second source operands are:

- an MMX register and another MMX register or 64-bit memory location, or
- an MMX register and an immediate byte value.

The low-order bits that are emptied by the shift operation are cleared to 0. If the shift value is greater than 31, the destination is cleared to all 0s.

Mnemonic	Opcode	Description
PSLLD mmx1, mmx2/mem64	0F F2 <i>/r</i>	Left-shifts packed doublewords in an MMX register by the amount specified in an MMX register or 64-bit memory location.
PSLLD mmx, imm8	0F 72 /6 <i>ib</i>	Left-shifts packed doublewords in an MMX register by the amount specified in an immediate byte value.



PSLLD 181

Related Instructions

PSLLDQ, PSLLQ, PSLLW, PSRAD, PSRAW, PSRLD, PSRLDQ, PSRLQ, PSRLW

rFLAGS Affected

None

Exceptions

Exception	Real	Virtual 8086	Protected	Cause of Exception
Invalid opcode, #UD	Х	Х	Х	The emulate bit (EM) of CR0 was set to 1.
	X	Х	Х	The MMX™ instructions are not supported, as indicated by bit 23 in CPUID standard function 1 or extended function 8000_0001h.
Device not available, #NM	Χ	Х	Х	The task-switch bit (TS) of CR0 was set to 1.
Stack, #SS	Х	Х	Х	A memory address exceeded the stack segment limit or was non-canonical.
General protection, #GP	Х	Х	Х	A memory address exceeded a data segment limit or was non-canonical.
			Х	A null data segment was used to reference memory.
Page fault, #PF		Х	Х	A page fault resulted from the execution of the instruction.
x87 floating-point exception pending, #MF	Х	Х	Х	An unmasked x87 floating-point exception was pending.
Alignment check, #AC		Х	Х	An unaligned memory reference was performed while alignment checking was enabled.

182 PSLLD

PSLLQ

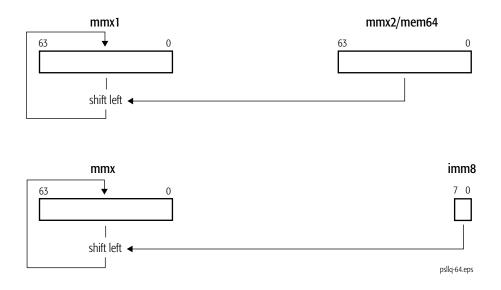
Packed Shift Left Logical Quadwords

Left-shifts each 64-bit value in the first source operand by the number of bits specified in the second source operand and writes each shifted value in the corresponding quadword of the destination (first source). The first source/destination and second source operands are:

- an MMX register and another MMX register or 64-bit memory location, or
- an MMX register and an immediate byte value.

The low-order bits that are emptied by the shift operation are cleared to 0. If the shift value is greater than 63, the destination is cleared to all 0s.

Mnemonic	Opcode	Description		
PSLLQ mmx1, mmx2/mem64	0F F3 /r	Left-shifts quadword in an MMX register by the amount specified in an MMX register or 64-bit memory location.		
PSLLQ mmx imm8	0F 73 /6 <i>ib</i>	Left-shifts quadword in an MMX register by the amount specified in an immediate byte value.		



Related Instructions

PSLLD, PSLLDQ, PSLLW, PSRAD, PSRAW, PSRLD, PSRLDQ, PSRLQ, PSRLW

rFLAGS Affected

None

Exceptions

Exception	Real	Virtual 8086	Protected	Cause of Exception
Invalid opcode, #UD	Х	Х	Х	The emulate bit (EM) of CR0 was set to 1.
	X	Х	Х	The MMX™ instructions are not supported, as indicated by bit 23 in CPUID standard function 1 or extended function 8000_0001h.
Device not available, #NM	Х	Х	Х	The task-switch bit (TS) of CR0 was set to 1.
Stack, #SS	Х	Х	Х	A memory address exceeded the stack segment limit or was non-canonical.
General protection, #GP	Х	Х	Х	A memory address exceeded a data segment limit or was non-canonical.
			Х	A null data segment was used to reference memory.
Page fault, #PF		Х	Х	A page fault resulted from the execution of the instruction.
x87 floating-point exception pending, #MF	Х	Х	Х	An unmasked x87 floating-point exception was pending.
Alignment check, #AC		Х	Х	An unaligned memory reference was performed while alignment checking was enabled.

184 PSLLQ

PSLLW

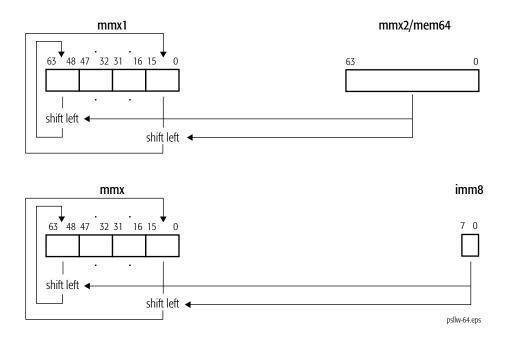
Packed Shift Left Logical Words

Left-shifts each of the packed 16-bit values in the first source operand by the number of bits specified in the second source operand and writes each shifted value in the corresponding word of the destination (first source). The first source/destination and second source operands are:

- an MMX register and another MMX register or 64-bit memory location, or
- an MMX register and an immediate byte value.

The low-order bits that are emptied by the shift operation are cleared to 0. If the shift value is greater than 15, the destination is cleared to all 0s.

Mnemonic	Opcode	Description
PSLLW mmx1, mmx2/mem64	0F F1 /r	Left-shifts packed words in an MMX register by the amount specified in an MMX register or 64-bit memory location.
PSLLW mmx, imm8	0F 71 /6 <i>ib</i>	Left-shifts packed words in an MMX register by the amount specified in an immediate byte value.



PSLLW *185*

Related Instructions

PSLLD, PSLLDQ, PSLLQ, PSRAD, PSRAW, PSRLD, PSRLDQ, PSRLQ, PSRLW

rFLAGS Affected

None

Exceptions

Exception	Real	Virtual 8086	Protected	Cause of Exception
Invalid opcode, #UD	Х	Х	Х	The emulate bit (EM) of CR0 was set to 1.
	Х	Х	Х	The MMX™ instructions are not supported, as indicated by bit 23 in CPUID standard function 1 or extended function 8000_0001h.
Device not available, #NM	Χ	Х	Х	The task-switch bit (TS) of CR0 was set to 1.
Stack, #SS	Х	Х	Х	A memory address exceeded the stack segment limit or was non-canonical.
General protection, #GP	Х	Х	Х	A memory address exceeded a data segment limit or was non-canonical.
			Х	A null data segment was used to reference memory.
Page fault, #PF		Х	Х	A page fault resulted from the execution of the instruction.
x87 floating-point exception pending, #MF	Х	Х	Х	An unmasked x87 floating-point exception was pending.
Alignment check, #AC		Х	Х	An unaligned memory reference was performed while alignment checking was enabled.

186 PSLLW

PSRAD

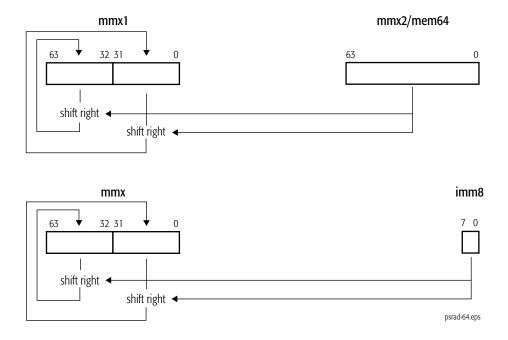
Packed Shift Right Arithmetic Doublewords

Right-shifts each of the packed 32-bit values in the first source operand by the number of bits specified in the second source operand and writes each shifted value in the corresponding doubleword of the destination (first source). The first source/destination and second source operands are:

- an MMX register and another MMX register or 64-bit memory location, or
- an MMX register and an immediate byte value.

The high-order bits that are emptied by the shift operation are filled with the sign bit of the doubleword's initial value. If the shift value is greater than 31, each doubleword in the destination is filled with the sign bit of the doubleword's initial value.

Mnemonic	Opcode	Description
PSRAD <i>mmx1</i> , <i>mmx2</i> /mem64	0F E2 <i>/r</i>	Right-shifts packed doublewords in an MMX register by the amount specified in an MMX register or 64-bit memory location.
PSRAD mmx, imm8	0F 72 /4 <i>ib</i>	Right-shifts packed doublewords in an MMX register by the amount specified in an immediate byte value.



PSRAD 187

Related Instructions

PSLLD, PSLLDQ, PSLLQ, PSLLW, PSRAW, PSRLD, PSRLDQ, PSRLQ, PSRLW

rFLAGS Affected

None

Exceptions

Exception	Real	Virtual 8086	Protected	Cause of Exception	
Invalid opcode, #UD	Х	Х	Х	The emulate bit (EM) of CR0 was set to 1.	
	X	Х	х	The MMX™ instructions are not supported, as indicated by bit 23 in CPUID standard function 1 or extended function 8000_0001h.	
Device not available, #NM	Χ	Х	Х	The task-switch bit (TS) of CR0 was set to 1.	
Stack, #SS	Х	Х	Х	A memory address exceeded the stack segment limit or was non-canonical.	
General protection, #GP	Х	Х	Х	A memory address exceeded a data segment limit or was non-canonical.	
			Х	A null data segment was used to reference memory.	
Page fault, #PF		Х	Х	A page fault resulted from the execution of the instruction.	
x87 floating-point exception pending, #MF	Х	Х	Х	An unmasked x87 floating-point exception was pending.	
Alignment check, #AC		Х	Х	An unaligned memory reference was performed while alignment checking was enabled.	

188 PSRAD

PSRAW

Packed Shift Right Arithmetic Words

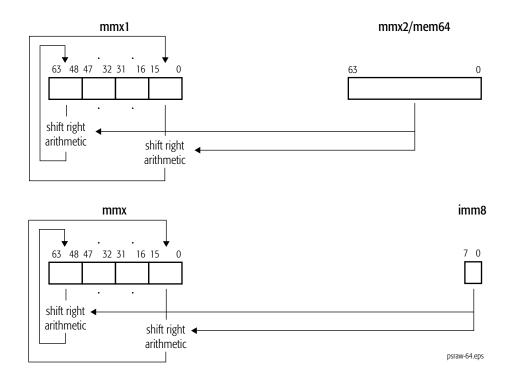
Right-shifts each of the packed 16-bit values in the first source operand by the number of bits specified in the second source operand and writes each shifted value in the corresponding word of the destination (first source). The first source/destination and second source operands are:

- an MMX register and another MMX register or 64-bit memory location, or
- an MMX register and an immediate byte value.

The high-order bits that are emptied by the shift operation are filled with the sign bit of the word's initial value. If the shift value is greater than 15, each word in the destination is filled with the sign bit of the word's initial value.

Mnemonic	Opcode	Description		
PSRAW mmx1, mmx2/mem64	0F E1 /r	Right-shifts packed words in an MMX register by the amount specified in an MMX register or 64-bit memory location.		
PSRAW mmx, imm8	0F 71 /4 <i>ib</i>	Right-shifts packed words in an MMX register by the amount specified in an immediate byte value.		

PSRAW 189



Related Instructions

PSLLD, PSLLDQ, PSLLQ, PSLLW, PSRAD, PSRLD, PSRLDQ, PSRLQ, PSRLW

rFLAGS Affected

None

Exceptions

Exception	Real	Virtual 8086	Protected	Cause of Exception
Exception	Real	0000	Protecteu	Cause of Exception
Invalid opcode, #UD	Х	X	Х	The emulate bit (EM) of CR0 was set to 1.
	Х	X	X	The MMX™ instructions are not supported, as indicated by bit 23 in CPUID standard function 1 or extended function 8000_0001h.
Device not available, #NM	Х	Х	Х	The task-switch bit (TS) of CR0 was set to 1.
Stack, #SS	Х	Х	Х	A memory address exceeded the stack segment limit or was non-canonical.

190 PSRAW

Exception	Real	Virtual 8086	Protected	Cause of Exception	
General protection, #GP	Х	Х	X	non-canonical.	
			^	A fidit data segment was asea to reference memory.	
Page fault, #PF		X	Χ	A page fault resulted from the execution of the instruction.	
x87 floating-point exception pending, #MF	Х	Х	Х	An unmasked x87 floating-point exception was pending.	
Alignment check, #AC		Х	Х	An unaligned memory reference was performed while alignment checking was enabled.	

PSRLD

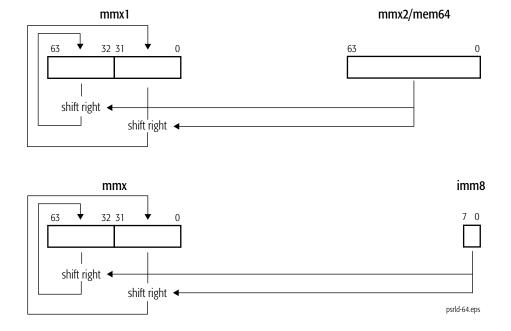
Packed Shift Right Logical Doublewords

Right-shifts each of the packed 32-bit values in the first source operand by the number of bits specified in the second source operand and writes each shifted value in the corresponding doubleword of the destination (first source). The first source/destination and second source operands are:

- an MMX register and another MMX register or 64-bit memory location, or
- an MMX register and an immediate byte value.

The high-order bits that are emptied by the shift operation are cleared to 0. If the shift value is greater than 31, the destination is cleared to 0.

Mnemonic	Opcode	Description
PSRLD mmx1, mmx2/mem64	0F D2 /r	Right-shifts packed doublewords in an MMX register by the amount specified in an MMX register or 64-bit memory location.
PSRLD <i>mmx, imm8</i>	0F 72 /2 <i>ib</i>	Right-shifts packed doublewords in an MMX register by the amount specified in an immediate byte value.



192 PSRLD

Related Instructions

PSLLD, PSLLDQ, PSLLQ, PSLLW, PSRAD, PSRAW, PSRLDQ, PSRLQ, PSRLW

rFLAGS Affected

None

Exception	Real	Virtual 8086	Protected	Cause of Exception	
Invalid opcode, #UD	Х	Х	Х	The emulate bit (EM) of CR0 was set to 1.	
	X	Х	Х	The MMX [™] instructions are not supported, as indicated by bit 23 in CPUID standard function 1 or extended function 8000_0001h.	
Device not available, #NM	Χ	Х	Х	The task-switch bit (TS) of CR0 was set to 1.	
Stack, #SS	Х	Х	Х	A memory address exceeded the stack segment limit or was non-canonical.	
General protection, #GP	Х	Х	Х	A memory address exceeded a data segment limit or was non-canonical.	
			Х	A null data segment was used to reference memory.	
Page fault, #PF		Х	Х	A page fault resulted from the execution of the instruction.	
x87 floating-point exception pending, #MF	Х	Х	Х	An unmasked x87 floating-point exception was pending.	
Alignment check, #AC		Х	Х	An unaligned memory reference was performed while alignment checking was enabled.	

PSRLQ

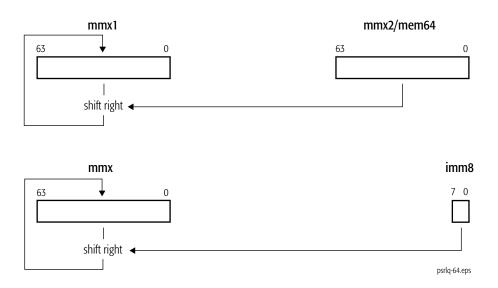
Packed Shift Right Logical Quadwords

Right-shifts each 64-bit value in the first source operand by the number of bits specified in the second source operand and writes each shifted value in the corresponding quadword of the destination (first source). The first source/destination and second source operands are:

- an MMX register and another MMX register or 64-bit memory location, or
- an MMX register and an immediate byte value.

The high-order bits that are emptied by the shift operation are cleared to 0. If the shift value is greater than 63, the destination is cleared to 0.

Mnemonic	Opcode	Description		
PSRLQ mmx1, mmx2/mem64	0F D3 /r	Right-shifts quadword in an MMX register by the amount specified in an MMX register or 64-bit memory location.		
PSRLQ mmx, imm8	0F 73 /2 <i>ib</i>	Right-shifts quadword in an MMX register by the amount specified in an immediate byte value.		



Related Instructions

PSLLD, PSLLDQ, PSLLQ, PSLLW, PSRAD, PSRAW, PSRLD, PSRLDQ, PSRLW

194 PSRLQ

rFLAGS Affected

None

Exception	Real	Virtual 8086	Protected	Cause of Exception	
Invalid opcode, #UD	Х	Х	Х	The emulate bit (EM) of CR0 was set to 1.	
	X	Х	Х	The MMX™ instructions are not supported, as indicated by bit 23 in CPUID standard function 1 or extended function 8000_0001h.	
Device not available, #NM	Χ	Х	Х	The task-switch bit (TS) of CR0 was set to 1.	
Stack, #SS	Х	Х	Х	A memory address exceeded the stack segment limit or was non-canonical.	
General protection, #GP	Х	Х	Х	A memory address exceeded a data segment limit or was non-canonical.	
			Х	A null data segment was used to reference memory.	
Page fault, #PF		Х	Х	A page fault resulted from the execution of the instruction.	
x87 floating-point exception pending, #MF	Х	Х	Х	An unmasked x87 floating-point exception was pending.	
Alignment check, #AC		Х	Х	An unaligned memory reference was performed while alignment checking was enabled.	

PSRLW

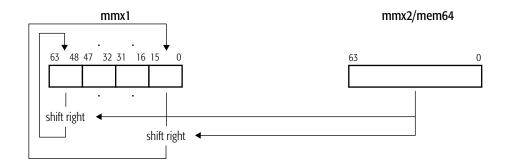
Packed Shift Right Logical Words

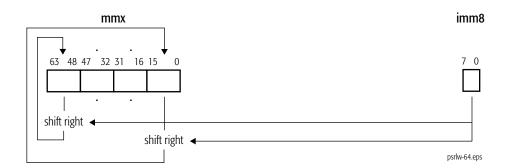
Right-shifts each of the packed 16-bit values in the first source operand by the number of bits specified in the second operand and writes each shifted value in the corresponding word of the destination (first source). The first source/destination and second source operands are:

- an MMX register and another MMX register or 64-bit memory location, or
- an MMX register and an immediate byte value.

The high-order bits that are emptied by the shift operation are cleared to 0. If the shift value is greater than 15, the destination is cleared to 0.

Mnemonic	Opcode	Description		
PSRLW mmx1, mmx2/mem64	0F D1 /r	Right-shifts packed words in an MMX register by the amount specified in an MMX register or 64-bit memory location.		
PSRLW mmx, imm8	0F 71 /2 <i>ib</i>	Right-shifts packed words in an MMX register by the amount specified in an immediate byte value.		





196 PSRLW

Related Instructions

PSLLD, PSLLDQ, PSLLQ, PSLLW, PSRAD, PSRAW, PSRLD, PSRLDQ, PSRLQ

rFLAGS Affected

None

Exception	Real	Virtual 8086	Protected	Cause of Exception	
Invalid opcode, #UD	Х	Х	Х	The emulate bit (EM) of CR0 was set to 1.	
	Х	Х	Х	The MMX™ instructions are not supported, as indicated by bit 23 in CPUID standard function 1 or extended function 8000_0001h.	
Device not available, #NM	Χ	Х	Х	The task-switch bit (TS) of CR0 was set to 1.	
Stack, #SS	Х	Х	Х	A memory address exceeded the stack segment limit or was non-canonical.	
General protection, #GP	Х	Х	Х	A memory address exceeded a data segment limit or was non-canonical.	
			Х	A null data segment was used to reference memory.	
Page fault, #PF		Х	Х	A page fault resulted from the execution of the instruction.	
x87 floating-point exception pending, #MF	Х	Х	Х	An unmasked x87 floating-point exception was pending.	
Alignment check, #AC		Х	Х	An unaligned memory reference was performed while alignment checking was enabled.	

PSUBB

Packed Subtract Bytes

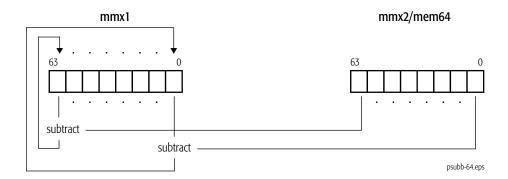
Subtracts each packed 8-bit integer value in the second source operand from the corresponding packed 8-bit integer in the first source operand and writes the integer result of each subtraction in the corresponding byte of the destination (first source). The first source/destination operand is an MMX register and the second source operand is another MMX register or 64-bit memory location.

Mnemonic	Opcode	Description
----------	--------	-------------

PSUBB mmx1, mmx2/mem64

0F F8 /r

Subtracts packed byte integer values in an MMX register or 64-bit memory location from packed byte integer values in another MMX register and writes the result in the destination MMX register.



This instruction operates on both signed and unsigned integers. If the result overflows, the carry is ignored (neither the overflow nor carry bit in rFLAGS is set), and only the low-order 8 bits of each result are written in the destination.

Related Instructions

PSUBD, PSUBQ, PSUBSB, PSUBSW, PSUBUSB, PSUBUSW, PSUBW

rFLAGS Affected

None

198 PSUBB

Exception	Real	Virtual 8086	Protected	Cause of Exception
Invalid opcode, #UD	Χ	Х	Х	The emulate bit (EM) of CR0 was set to 1.
	Х	Х	Х	The MMX™ instructions are not supported, as indicated by bit 23 in CPUID standard function 1 or extended function 8000_0001h.
Device not available, #NM	Х	Х	Х	The task-switch bit (TS) of CR0 was set to 1.
Stack, #SS	Х	Х	Х	A memory address exceeded the stack segment limit or was non-canonical.
General protection, #GP	Х	Х	Х	A memory address exceeded a data segment limit or was non-canonical.
			Х	A null data segment was used to reference memory.
Page fault, #PF		Х	Х	A page fault resulted from the execution of the instruction.
x87 floating-point exception pending, #MF	Х	Х	Х	An unmasked x87 floating-point exception was pending.
Alignment check, #AC		Х	Х	An unaligned memory reference was performed while alignment checking was enabled.

PSUBD

Packed Subtract Doublewords

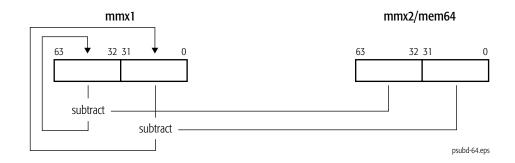
Subtracts each packed 32-bit integer value in the second source operand from the corresponding packed 32-bit integer in the first source operand and writes the integer result of each subtraction in the corresponding doubleword of the destination (first source). The first source/destination operand is an MMX register and the second source operand is another MMX register or 64-bit memory location.

Mnemonic	Opcode	Description
----------	--------	-------------

PSUBD mmx1, mmx2/mem64

OF FA /r

Subtracts packed 32-bit integer values in an MMX register or 64-bit memory location from packed 32-bit integer values in another MMX register and writes the result in the destination MMX register.



This instruction operates on both signed and unsigned integers. If the result overflows, the carry is ignored (neither the overflow nor carry bit in rFLAGS is set), and only the low-order 32 bits of each result are written in the destination.

Related Instructions

PSUBB, PSUBQ, PSUBSB, PSUBSW, PSUBUSB, PSUBUSW, PSUBW

rFLAGS Affected

None

200 PSUBD

Exception	Real	Virtual 8086	Protected	Cause of Exception
Invalid opcode, #UD	Χ	Х	Х	The emulate bit (EM) of CR0 was set to 1.
	Х	Х	Х	The MMX™ instructions are not supported, as indicated by bit 23 in CPUID standard function 1 or extended function 8000_0001h.
Device not available, #NM	Х	Х	Х	The task-switch bit (TS) of CR0 was set to 1.
Stack, #SS	Х	Х	Х	A memory address exceeded the stack segment limit or was non-canonical.
General protection, #GP	Х	Х	Х	A memory address exceeded a data segment limit or was non-canonical.
			Х	A null data segment was used to reference memory.
Page fault, #PF		Х	Х	A page fault resulted from the execution of the instruction.
x87 floating-point exception pending, #MF	Х	Х	Х	An unmasked x87 floating-point exception was pending.
Alignment check, #AC		Х	Х	An unaligned memory reference was performed while alignment checking was enabled.

PSUBQ

Packed Subtract Quadword

Subtracts each packed 64-bit integer value in the second source operand from the corresponding packed 64-bit integer in the first source operand and writes the integer result of each subtraction in the corresponding quadword of the destination (first source). The first source/destination and source operands are an MMX register and another MMX register or 64-bit memory location.

Mnemonic	Opcode	Description
----------	--------	-------------

PSUBQ mmx1, mmx2/mem64

OF FB /r

Subtracts packed 64-bit integer values in an MMX register or 64-bit memory location from packed 64-bit integer values in another MMX register and writes the result in the destination MMX register.



This instruction operates on both signed and unsigned integers. If the result overflows, the carry is ignored (neither the overflow nor carry bit in rFLAGS is set), and only the low-order 64 bits of each result are written in the destination.

Related Instructions

PSUBB, PSUBD, PSUBSB, PSUBSW, PSUBUSB, PSUBUSW, PSUBW

rFLAGS Affected

None

202 PSUBQ

Exception	Real	Virtual 8086	Protected	Cause of Exception
Invalid opcode, #UD	X	X	Х	The emulate bit (EM) of CR0 was set to 1.
	Х	Х	х	The SSE2 instructions are not supported, as indicated by bit 26 in CPUID standard function 1.
Device not available, #NM	Х	Х	Х	The task-switch bit (TS) of CR0 was set to 1.
Stack, #SS	Х	Х	Х	A memory address exceeded the stack segment limit or was non-canonical.
General protection, #GP	Х	Х	Х	A memory address exceeded a data segment limit or was non-canonical.
			Х	A null data segment was used to reference memory.
Page fault, #PF		Х	Х	A page fault resulted from the execution of the instruction.
x87 floating-point exception pending, #MF	Х	Х	Х	An unmasked x87 floating-point exception was pending.
Alignment check, #AC		Х	Х	An unaligned memory reference was performed while alignment checking was enabled.

PSUBSB

Packed Subtract Signed With Saturation Bytes

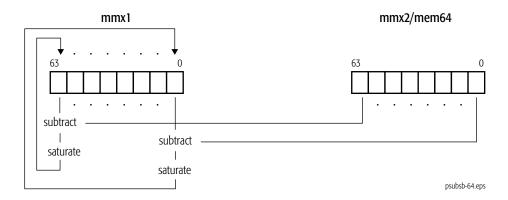
Subtracts each packed 8-bit signed integer value in the second source operand from the corresponding packed 8-bit signed integer in the first source operand and writes the signed integer result of each subtraction in the corresponding byte of the destination (first source). The first source/destination operand is an MMX register and the second source operand is another MMX register or 64-bit memory location.

Mnemonic	Opcode	Description

0F E8 /r

PSUBSB mmx1, mmx2/mem64

Subtracts packed byte signed integer values in an MMX register or 64-bit memory location from packed byte integer values in another MMX register and writes the result in the destination MMX register.



For each packed value in the destination, if the value is larger than the largest signed 8-bit integer, it is saturated to 7Fh, and if the value is smaller than the smallest signed 8-bit integer, it is saturated to 80h.

Related Instructions

PSUBB, PSUBD, PSUBQ, PSUBSW, PSUBUSB, PSUBUSW, PSUBW

rFLAGS Affected

None

204 PSUBSB

Exception	Real	Virtual 8086	Protected	Cause of Exception
Invalid opcode, #UD	Χ	Х	Х	The emulate bit (EM) of CR0 was set to 1.
	Х	Х	Х	The MMX™ instructions are not supported, as indicated by bit 23 in CPUID standard function 1 or extended function 8000_0001h.
Device not available, #NM	Х	Х	Х	The task-switch bit (TS) of CR0 was set to 1.
Stack, #SS	Х	Х	Х	A memory address exceeded the stack segment limit or was non-canonical.
General protection, #GP	Х	Х	Х	A memory address exceeded a data segment limit or was non-canonical.
			Х	A null data segment was used to reference memory.
Page fault, #PF		Х	Х	A page fault resulted from the execution of the instruction.
x87 floating-point exception pending, #MF	Х	Х	Х	An unmasked x87 floating-point exception was pending.
Alignment check, #AC		Х	Х	An unaligned memory reference was performed while alignment checking was enabled.

PSUBSW

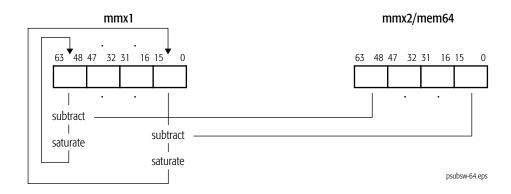
Packed Subtract Signed With Saturation Words

Subtracts each packed 16-bit signed integer value in the second source operand from the corresponding packed 16-bit signed integer in the first source operand and writes the signed integer result of each subtraction in the corresponding word of the destination (first source). The first source/destination and source operands are an MMX register and another MMX register or 64-bit memory location.

Mnemonic	Opcode	Description

PSUBSW mmx1, mmx2/mem64 OF E9/r

Subtracts packed 16-bit signed integer values in an MMX register or 64-bit memory location from packed 16-bit integer values in another MMX register and writes the result in the destination MMX register.



For each packed value in the destination, if the value is larger than the largest signed 16-bit integer, it is saturated to 7FFFh, and if the value is smaller than the smallest signed 16-bit integer, it is saturated to 8000h.

Related Instructions

PSUBB, PSUBD, PSUBQ, PSUBSB, PSUBUSB, PSUBUSW, PSUBW

rFLAGS Affected

None

206 PSUBSW

Exception	Real	Virtual 8086	Protected	Cause of Exception
Invalid opcode, #UD	Χ	Х	Х	The emulate bit (EM) of CR0 was set to 1.
	Х	Х	Х	The MMX™ instructions are not supported, as indicated by bit 23 in CPUID standard function 1 or extended function 8000_0001h.
Device not available, #NM	Х	Х	Х	The task-switch bit (TS) of CR0 was set to 1.
Stack, #SS	Х	Х	Х	A memory address exceeded the stack segment limit or was non-canonical.
General protection, #GP	Х	Х	Х	A memory address exceeded a data segment limit or was non-canonical.
			Х	A null data segment was used to reference memory.
Page fault, #PF		Х	Х	A page fault resulted from the execution of the instruction.
x87 floating-point exception pending, #MF	Х	Х	Х	An unmasked x87 floating-point exception was pending.
Alignment check, #AC		Х	Х	An unaligned memory reference was performed while alignment checking was enabled.

PSUBUSB

Packed Subtract Unsigned and Saturate Bytes

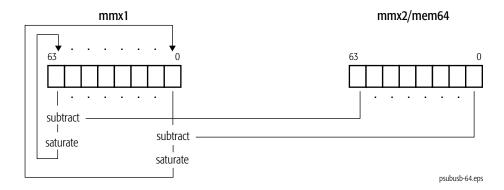
Subtracts each packed 8-bit unsigned integer value in the second source operand from the corresponding packed 8-bit unsigned integer in the first source operand and writes the unsigned integer result of each subtraction in the corresponding byte of the destination (first source). The first source/destination operand is an MMX register and the second source operand is another MMX register or 64-bit memory location.

Mnemonic Opcode Description

PSUBUSB mmx1, mmx2/mem64

0F D8 /r

Subtracts packed byte unsigned integer values in an MMX register or 64-bit memory location from packed byte integer values in another MMX register and writes the result in the destination MMX register.



For each packed value in the destination, if the value is larger than the largest unsigned 8-bit integer, it is saturated to FFh, and if the value is smaller than the smallest unsigned 8-bit integer, it is saturated to 00h.

Related Instructions

PSUBB, PSUBD, PSUBQ, PSUBSB, PSUBSW, PSUBUSW, PSUBW

rFLAGS Affected

None

208 PSUBUSB

Exception	Real	Virtual 8086	Protected	Cause of Exception
Invalid opcode, #UD	Χ	Х	Х	The emulate bit (EM) of CR0 was set to 1.
	Х	Х	Х	The MMX [™] instructions are not supported, as indicated by bit 23 in CPUID standard function 1 or extended function 8000_0001h.
Device not available, #NM	Х	Х	Х	The task-switch bit (TS) of CR0 was set to 1.
Stack, #SS	Х	Х	Х	A memory address exceeded the stack segment limit or was non-canonical.
General protection, #GP	Х	Х	Х	A memory address exceeded a data segment limit or was non-canonical.
			Х	A null data segment was used to reference memory.
Page fault, #PF		Х	Х	A page fault resulted from the execution of the instruction.
x87 floating-point exception pending, #MF	Х	Х	Х	An unmasked x87 floating-point exception was pending.
Alignment check, #AC		Х	Х	An unaligned memory reference was performed while alignment checking was enabled.

PSUBUSW

Packed Subtract Unsigned and Saturate Words

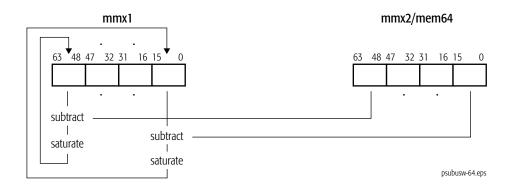
Subtracts each packed 16-bit unsigned integer value in the second source operand from the corresponding packed 16-bit unsigned integer in the first source operand and writes the unsigned integer result of each subtraction in the corresponding word of the destination (first source). The first source/destination operand is an MMX register and the second source operand is another MMX register or 64-bit memory location.

Mnemonic	Opcode	Description

PSUBUSW mmx1, mmx2/mem64

0F D9 /r

Subtracts packed 16-bit unsigned integer values in an MMX register or 64-bit memory location from packed 16-bit integer values in another MMX register and writes the result in the destination MMX register.



For each packed value in the destination, if the value is larger than the largest unsigned 16-bit integer, it is saturated to FFFFh, and if the value is smaller than the smallest unsigned 16-bit integer, it is saturated to 0000h.

Related Instructions

PSUBB, PSUBD, PSUBQ, PSUBSB, PSUBSW, PSUBUSB, PSUBW

rFLAGS Affected

None

210 PSUBUSW

Exception	Real	Virtual 8086	Protected	Cause of Exception
Invalid opcode, #UD	Х	Х	Х	The emulate bit (EM) of CR0 was set to 1.
	X	Х	Х	The MMX [™] instructions are not supported, as indicated by bit 23 in CPUID standard function 1 or extended function 8000_0001h.
Device not available, #NM	Х	Х	Х	The task-switch bit (TS) of CR0 was set to 1.
Stack, #SS	Х	Х	Х	A memory address exceeded the stack segment limit or was non-canonical.
General protection, #GP	Х	Х	Х	A memory address exceeded a data segment limit or was non-canonical.
			Х	A null data segment was used to reference memory.
Page fault, #PF		Х	Х	A page fault resulted from the execution of the instruction.
x87 floating-point exception pending, #MF	Х	Х	Х	An unmasked x87 floating-point exception was pending.
Alignment check, #AC		Х	Х	An unaligned memory reference was performed while alignment checking was enabled.

PSUBW

Packed Subtract Words

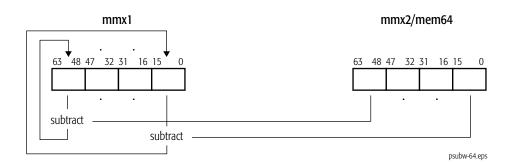
Subtracts each packed 16-bit integer value in the second source operand from the corresponding packed 16-bit integer in the first source operand and writes the integer result of each subtraction in the corresponding word of the destination (first source). The first source/destination operand is an MMX register and the second source operand is another MMX register or 64-bit memory location.

Mnemonic	Opcode	Description

PSUBW mmx1, mmx2/mem64

0F F9 /r

Subtracts packed 16-bit integer values in an MMX register or 64-bit memory location from packed 16-bit integer values in another MMX register and writes the result in the destination MMX register.



This instruction operates on both signed and unsigned integers. If the result overflows, the carry is ignored (neither the overflow nor carry bit in rFLAGS is set), and only the low-order 16 bits of the result are written in the destination.

Related Instructions

PSUBB, PSUBD, PSUBQ, PSUBSB, PSUBSW, PSUBUSB, PSUBUSW

rFLAGS Affected

None

212 PSUBW

Exception	Real	Virtual 8086	Protected	Cause of Exception
Invalid opcode, #UD	Χ	Х	Х	The emulate bit (EM) of CR0 was set to 1.
	Х	Х	Х	The MMX [™] instructions are not supported, as indicated by bit 23 in CPUID standard function 1 or extended function 8000_0001h.
Device not available, #NM	Х	Х	Х	The task-switch bit (TS) of CR0 was set to 1.
Stack, #SS	Х	Х	Х	A memory address exceeded the stack segment limit or was non-canonical.
General protection, #GP	Х	Х	Х	A memory address exceeded a data segment limit or was non-canonical.
			Х	A null data segment was used to reference memory.
Page fault, #PF		Х	Х	A page fault resulted from the execution of the instruction.
x87 floating-point exception pending, #MF	Х	Х	Х	An unmasked x87 floating-point exception was pending.
Alignment check, #AC		Х	Х	An unaligned memory reference was performed while alignment checking was enabled.

PSWAPD

Packed Swap Doubleword

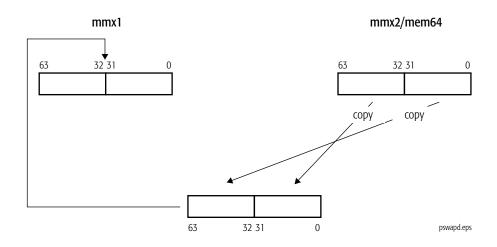
Swaps (reverses) the two packed 32-bit values in the source operand and writes each swapped value in the corresponding doubleword of the destination. The source operand is an MMX register or 64-bit memory location. The destination is another MMX register.

Mnemonic				Opcode	Description	1			
			_		_				

PSWAPD mmx1, mmx2/mem64

OF OF /r BB

Swaps packed 32-bit values in an MMX register or 64-bit memory location and writes each value in the destination MMX register.



Related Instructions

None

rFLAGS Affected

None

214 PSWAPD

Exception	Real	Virtual 8086	Protected	Cause of Exception
Invalid opcode, #UD	Χ	Х	Х	The emulate bit (EM) of CR0 was set to 1.
	X	Х	Х	The AMD Extensions to 3DNow!™ are not supported, as indicated by bit 30 in CPUID extended function 8000_0001h.
Device not available, #NM	Х	Х	Х	The task-switch bit (TS) of CR0 was set to 1.
Stack, #SS	Х	Х	Х	A memory address exceeded the stack segment limit or was non-canonical.
General protection, #GP	Х	Х	Х	A memory address exceeded a data segment limit or was non-canonical.
			Х	A null data segment was used to reference memory.
Page fault, #PF		Х	Х	A page fault resulted from the execution of the instruction.
x87 floating-point exception pending, #MF	Х	Х	Х	An unmasked x87 floating-point exception was pending.
Alignment check, #AC		Х	Х	An unaligned memory reference was performed while alignment checking was enabled.

PUNPCKHBW

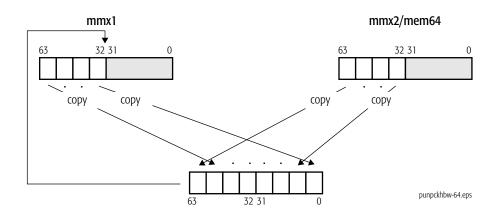
Unpack and Interleave High Bytes

Unpacks the high-order bytes from the first and second source operands and packs them into interleaved-byte words in the destination (first source). The low-order bytes of the source operands are ignored. The first source/destination operand is an MMX register and the second source operand is another MMX register or 64-bit memory location.

Mnemonic Opcode Description

PUNPCKHBW mmx1, mmx2/mem64 0F 68/r

Unpacks the four high-order bytes in an MMX register and another MMX register or 64-bit memory location and packs them into interleaved bytes in the destination MMX register.



If the second source operand is all 0s, the destination contains the bytes from the first source operand zero-extended to 16 bits. This operation is useful for expanding unsigned 8-bit values to unsigned 16-bit operands for subsequent processing that requires higher precision.

Related Instructions

PUNPCKHDQ, PUNPCKHQDQ, PUNPCKHWD, PUNPCKLBW, PUNPCKLDQ, PUNPCKLQDQ, PUNPCKLWD

rFLAGS Affected

None

Exception	Real	Virtual 8086	Protected	Cause of Exception
Invalid opcode, #UD	Χ	Х	Х	The emulate bit (EM) of CR0 was set to 1.
	Х	Х	X	The MMX [™] instructions are not supported, as indicated by bit 23 in CPUID standard function 1 or extended function 8000_0001h.
Device not available, #NM	Х	Х	Х	The task-switch bit (TS) of CR0 was set to 1.
Stack, #SS	Х	Х	Х	A memory address exceeded the stack segment limit or was non-canonical.
General protection, #GP	Х	Х	Х	A memory address exceeded a data segment limit or was non-canonical.
			Х	A null data segment was used to reference memory.
Page fault, #PF		Х	Х	A page fault resulted from the execution of the instruction.
x87 floating-point exception pending, #MF	Х	Х	Х	An unmasked x87 floating-point exception was pending.
Alignment check, #AC		Х	Х	An unaligned memory reference was performed while alignment checking was enabled.

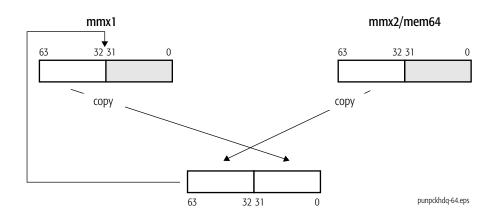
PUNPCKHDQ Unpack and Interleave High Doublewords

Unpacks the high-order doublewords from the first and second source operands and packs them into interleaved-doubleword quadwords in the destination (first source). The low-order doublewords of the source operands are ignored. The first source/destination operand is an MMX register and the second source operand is another MMX register or 64-bit memory location.

Mnemonic Opcode Description

PUNPCKHDQ mmx1, mmx2/mem64 0F 6A/r

Unpacks the high-order doubleword in an MMX register and another MMX register or 64-bit memory location and packs them into interleaved doublewords in the destination MMX register.



If the second source operand is all 0s, the destination contains the doubleword(s) from the first source operand zero-extended to 64 bits. This operation is useful for expanding unsigned 32-bit values to unsigned 64-bit operands for subsequent processing that requires higher precision.

Related Instructions

PUNPCKHBW, PUNPCKHQDQ, PUNPCKHWD, PUNPCKLBW, PUNPCKLDQ, PUNPCKLQDQ, PUNPCKLWD

rFLAGS Affected

None

Exception	Real	Virtual 8086	Protected	Cause of Exception
Invalid opcode, #UD	Χ	Х	Х	The emulate bit (EM) of CR0 was set to 1.
	Х	Х	Х	The MMX™ instructions are not supported, as indicated by bit 23 in CPUID standard function 1 or extended function 8000_0001h.
Device not available, #NM	Х	Х	Х	The task-switch bit (TS) of CR0 was set to 1.
Stack, #SS	Х	Х	Х	A memory address exceeded the stack segment limit or was non-canonical.
General protection, #GP	Х	Х	Х	A memory address exceeded a data segment limit or was non-canonical.
			Х	A null data segment was used to reference memory.
Page fault, #PF		Х	Х	A page fault resulted from the execution of the instruction.
x87 floating-point exception pending, #MF	Х	Х	Х	An unmasked x87 floating-point exception was pending.
Alignment check, #AC		Х	Х	An unaligned memory reference was performed while alignment checking was enabled.

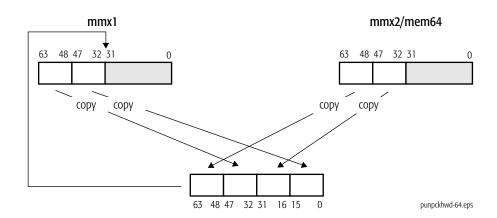
PUNPCKHWD Unpack and Interleave High Words

Unpacks the high-order words from the first and second source operands and packs them into interleaved-word doublewords in the destination (first source). The low-order words of the source operands are ignored. The first source/destination operand is an MMX register and the second source operand is another MMX register or 64-bit memory location.

PUNPCKHWD mmx1, mmx2/mem64

0F 69 /r

Unpacks two high-order words in an MMX register and another MMX register or 64-bit memory location and packs them into interleaved words in the destination MMX register.



If the second source operand is all 0s, the destination contains the words from the first source operand zero-extended to 32 bits. This operation is useful for expanding unsigned 16-bit values to unsigned 32-bit operands for subsequent processing that requires higher precision.

Related Instructions

PUNPCKHBW, PUNPCKHDQ, PUNPCKHQDQ, PUNPCKLBW, PUNPCKLDQ, PUNPCKLQDQ, PUNPCKLWD

rFLAGS Affected

None

Exception	Real	Virtual 8086	Protected	Cause of Exception
Invalid opcode, #UD	Χ	Х	Х	The emulate bit (EM) of CR0 was set to 1.
	Х	Х	X	The MMX [™] instructions are not supported, as indicated by bit 23 in CPUID standard function 1 or extended function 8000_0001h.
Device not available, #NM	Х	Х	Х	The task-switch bit (TS) of CR0 was set to 1.
Stack, #SS	Х	Х	Х	A memory address exceeded the stack segment limit or was non-canonical.
General protection, #GP	Х	Х	Х	A memory address exceeded a data segment limit or was non-canonical.
			Х	A null data segment was used to reference memory.
Page fault, #PF		Х	Х	A page fault resulted from the execution of the instruction.
x87 floating-point exception pending, #MF	Х	Х	Х	An unmasked x87 floating-point exception was pending.
Alignment check, #AC		Х	Х	An unaligned memory reference was performed while alignment checking was enabled.

PUNPCKLBW

Unpack and Interleave Low Bytes

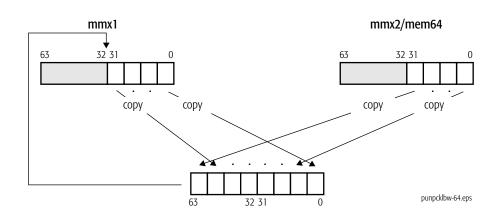
Unpacks the low-order bytes from the first and second source operands and packs them into interleaved-byte words in the destination (first source). The high-order bytes of the source operands are ignored. The first source/destination operand is an MMX register and the second source operand is another MMX register or 64-bit memory location.

Mnemonic Opcode Description

PUNPCKLBW mmx1, mmx2/mem64

0F 60 /r

Unpacks the four low-order bytes in an MMX register and another MMX register or 64-bit memory location and packs them into interleaved bytes in the destination MMX register.



If the second source operand is all 0s, the destination contains the bytes from the first source operand zero-extended to 16 bits. This operation is useful for expanding unsigned 8-bit values to unsigned 16-bit operands for subsequent processing that requires higher precision.

Related Instructions

PUNPCKHBW, PUNPCKHDQ, PUNPCKHQDQ, PUNPCKHWD, PUNPCKLDQ, PUNPCKLQDQ, PUNPCKLWD

rFLAGS Affected

None

Exception	Real	Virtual 8086	Protected	Cause of Exception
Invalid opcode, #UD	Х	Х	X	The emulate bit (EM) of CR0 was set to 1.
	Х	Х	х	The MMX™ instructions are not supported, as indicated by bit 23 in CPUID standard function 1 or extended function 8000_0001h.
Device not available, #NM	Х	Х	Х	The task-switch bit (TS) of CR0 was set to 1.
Stack, #SS	Х	Х	Х	A memory address exceeded the stack segment limit or was non-canonical.
General protection, #GP	Х	Х	Х	A memory address exceeded a data segment limit or was non-canonical.
			х	A null data segment was used to reference memory.
Page fault, #PF		Х	Х	A page fault resulted from the execution of the instruction.
x87 floating-point exception pending, #MF	Х	Х	Х	An unmasked x87 floating-point exception was pending.
Alignment check, #AC		Х	Х	An unaligned memory reference was performed while alignment checking was enabled.

PUNPCKLDQ

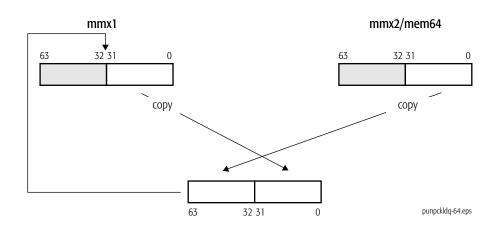
Unpack and Interleave Low Doublewords

Unpacks the low-order doublewords from the first and second source operands and packs them into interleaved-doubleword quadwords in the destination (first source). The high-order doublewords of the source operands are ignored. The first source/destination operand is an MMX register and the second source operand is another MMX register or 64-bit memory location.

Mnemonic Opcode Description

PUNPCKLDQ mmx1, mmx2/mem64 0F 62 /r

Unpacks the low-order doubleword in an MMX register and another MMX register or 64-bit memory location and packs them into interleaved doublewords in the destination MMX register.



If the second source operand is all 0s, the destination contains the doubleword(s) from the first source operand zero-extended to 64 bits. This operation is useful for expanding unsigned 32-bit values to unsigned 64-bit operands for subsequent processing that requires higher precision.

Related Instructions

PUNPCKHBW, PUNPCKHDQ, PUNPCKHQDQ, PUNPCKHWD, PUNPCKLBW, PUNPCKLQDQ, PUNPCKLWD

rFLAGS Affected

None

Exception	Real	Virtual 8086	Protected	Cause of Exception
Invalid opcode, #UD	Х	Х	Х	The emulate bit (EM) of CR0 was set to 1.
	Х	Х	Х	The MMX™ instructions are not supported, as indicated by bit 23 in CPUID standard function 1 or extended function 8000_0001h.
Device not available, #NM	Х	Х	Х	The task-switch bit (TS) of CR0 was set to 1.
Stack, #SS	Х	Х	Х	A memory address exceeded the stack segment limit or was non-canonical.
General protection, #GP	Х	Х	Х	A memory address exceeded a data segment limit or was non-canonical.
			Х	A null data segment was used to reference memory.
Page fault, #PF		Х	Х	A page fault resulted from the execution of the instruction.
x87 floating-point exception pending, #MF	Х	Х	Х	An unmasked x87 floating-point exception was pending.
Alignment check, #AC		Х	Х	An unaligned memory reference was performed while alignment checking was enabled.

PUNPCKLWD

Unpack and Interleave Low Words

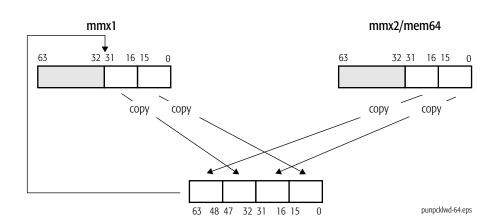
Unpacks the low-order words from the first and second source operands and packs them into interleaved-word doublewords in the destination (first source). The high-order words of the source operands are ignored. The first source/destination operand is an MMX register and the second source operand is another MMX register or 64-bit memory location.

Mnemonic Opc	code Descrip	tion
--------------	--------------	------

PUNPCKLWD mmx1, mmx2/mem64

0F 61 /r

Unpacks the two low-order words in an MMX register and another MMX register or 64-bit memory location and packs them into interleaved words in the destination MMX register.



If the second source operand is all 0s, the destination contains the words from the first source operand zero-extended to 32 bits. This operation is useful for expanding unsigned 16-bit values to unsigned 32-bit operands for subsequent processing that requires higher precision.

Related Instructions

PUNPCKHBW, PUNPCKHDQ, PUNPCKHQDQ, PUNPCKHWD, PUNPCKLBW, PUNPCKLDQ, PUNPCKLQDQ

rFLAGS Affected

None

Exception	Real	Virtual 8086	Protected	Cause of Exception
Invalid opcode, #UD	Х	Х	Х	The emulate bit (EM) of CR0 was set to 1.
	Х	Х	Х	The MMX™ instructions are not supported, as indicated by bit 23 in CPUID standard function 1 or extended function 8000_0001h.
Device not available, #NM	Х	Х	Х	The task-switch bit (TS) of CR0 was set to 1.
Stack, #SS	Х	Х	Х	A memory address exceeded the stack segment limit or was non-canonical.
General protection, #GP	Х	Х	Х	A memory address exceeded a data segment limit or was non-canonical.
			Х	A null data segment was used to reference memory.
Page fault, #PF		Х	Х	A page fault resulted from the execution of the instruction.
x87 floating-point exception pending, #MF	Х	Х	Х	An unmasked x87 floating-point exception was pending.
Alignment check, #AC		Х	Х	An unaligned memory reference was performed while alignment checking was enabled.

PXOR

Packed Logical Bitwise Exclusive OR

Performs a bitwise exclusive OR of the values in the first and second source operands and writes the result in the destination (first source). The first source/destination operand is an MMX register and the second source operand is another MMX register or 64-bit memory location.

Mnemonic	Opcode	Description

PXOR mmx1, mmx2/mem64 OF EF/r

Performs bitwise logical XOR of values in an MMX register and in another MMX register or 64-bit memory location and writes the result in the destination MMX register.



Related Instructions

PAND, PANDN, POR

rFLAGS Affected

None

228 PXOR

Exception	Real	Virtual 8086	Protected	Cause of Exception
Invalid opcode, #UD	Χ	Х	Х	The emulate bit (EM) of CR0 was set to 1.
	Х	Х	Х	The MMX™ instructions are not supported, as indicated by bit 23 in CPUID standard function 1 or extended function 8000_0001h.
Device not available, #NM	Х	Х	Х	The task-switch bit (TS) of CR0 was set to 1.
Stack, #SS	Х	Х	Х	A memory address exceeded the stack segment limit or was non-canonical.
General protection, #GP	Х	Х	Х	A memory address exceeded a data segment limit or was non-canonical.
			Х	A null data segment was used to reference memory.
Page fault, #PF		Х	Х	A page fault resulted from the execution of the instruction.
x87 floating-point exception pending, #MF	Х	Х	Х	An unmasked x87 floating-point exception was pending.
Alignment check, #AC		Х	Х	An unaligned memory reference was performed while alignment checking was enabled.

26569-Rev. 3.04-September 2003

230 PXOR

2 x87 Floating-Point Instruction Reference

This chapter describes the function, mnemonic syntax, opcodes, condition codes, affected flags, and possible exceptions generated by the x87 floating-point instructions. The x87 floating-point instructions are used in legacy floating-point applications. Most of these instructions load, store, or operate on data located in the x87 ST(0)–ST(7) stack registers (the FPR0–FPR7 physical registers). The remaining instructions within this category are used to manage the x87 floating-point environment.

A given hardware implementation of the AMD64 architecture supports the x87 floating-point instructions if the following CPUID functions are set:

- On-Chip Floating-Point Unit, indicated by bit 0 of CPUID standard function 1 and extended function 8000_0001h.
- CMOVcc (conditional moves), indicated by bit 15 of CPUID standard function 1 and extended function 8000_0001h. A 1 in this bit indicates support for x87 floating-point conditional moves (FCMOVcc) whenever the On-Chip Floating-Point Unit bit (bit 0) is also 1.

The x87 instructions can be used in legacy mode or long mode. Their use in long mode is available if the following CPUID function bit is set to 1:

■ Long Mode, indicated by bit 29 of CPUID extended function 8000 0001h.

Compilation of x87 media programs for execution in 64-bit mode offers two primary advantages: access to the 64-bit virtual address space and access to the RIP-relative addressing mode.

For further information about the x87 floating-point instructions and register resources, see:

- "x87 Floating-Point Programming" in volume 1.
- "Summary of Registers and Data Types" in volume 3.
- "Notation" in volume 3.
- "Instruction Prefixes" in volume 3.

F2XM1

Floating-Point Compute 2^x-1

Raises 2 to the power specified by the value in ST(0), subtracts 1, and stores the result in ST(0). The source value must be in the range -1.0 to +1.0. The result is undefined for source values outside this range.

This instruction, when used in conjunction with the FYL2X instruction, can be applied to calculate $z = x^y$ by taking advantage of the log property $x^y = 2^{y^* \log_2 x}$.

Mnemonic	Opcode	Description
F2XM1	D9 F0	Replace ST(0) with $(2^{ST(0)} - 1)$.

Related Instructions

FYL2X, FYL2XP1

rFLAGS Affected

None

x87 Condition Code

x87 Condition Code	Value	Description		
C0	U			
	0	x87 stack underflow, if an x87 register stack fault was detected.		
C 1	0	Result was rounded down, if a precision exception was detected.		
	1	Result was rounded up, if a precision exception was detected.		
C2	U			
C3	U			
A flag set to 1 or cleared	A flag set to 1 or cleared to 0 is M (modified). Unaffected flags are blank. Undefined flags are U.			

232 F2XM1

Exception	Real	Virtual 8086	Protected	Cause of Exception		
Device not available, #NM	Х	Х	Х	The emulate bit (EM) or the task switch bit (TS) of the control register (CR0) were set to 1.		
x87 floating-point exception pending, #MF	Х	Х	Х	An unmasked x87 floating-point exception was pending.		
	x87 Floating-Point Exception Generated, #MF					
Invalid-operation exception (IE)	Х	Х	Х	A source operand was an SNaN value or an unsupported format.		
Invalid-operation exception (IE) with stack fault (SF)	Х	Х	Х	An x87 stack underflow occured.		
Denormalized-oper- and exception (DE)	Х	Х	Х	A source operand was a denormal value.		
Underflow exception (UE)	Х	Х	Х	A rounded result was too small to fit into the format of the destination operand.		
Precision exception (PE)	Х	Х	Х	A result could not be represented exactly in the destination format.		

FABS

Floating-Point Absolute Value

Converts the value in ST(0) to its absolute value by clearing the sign bit. The resulting value depends upon the type of number used as the source value:

Source Value (ST(0))	Result (ST(0))
-∞	+∞
-FiniteReal	+FiniteReal
-0	+0
+0	+0
+FiniteReal	+FiniteReal
+∞	+∞
NaN	NaN

This operation applies even if the value in ST(0) is negative zero or negative infinity.

Mnemonic	Opcode	Description
FABS	D9 E1	Replace ST(0) with its absolute value.

Related Instructions

FPREM, FRNDINT, FXTRACT, FCHS

rFLAGS Affected

None

x87 Condition Code

x87 Condition Code	Value	Description	
CO	U		
C1	0		
C2	U		
C3	U		
A flag set to 1 or cleared to 0 is M (modified). Unaffected flags are blank. Undefined flags are U.			

234 FABS

Exception	Real	Virtual 8086	Protected	Cause of Exception		
Device not available, #NM	Х	Х	Х	The emulate bit (EM) or the task switch bit (TS) of the control register (CR0) was set to 1.		
x87 floating-point exception pending, #MF	Х	Х	Х	An unmasked x87 floating-point exception was pending.		
	x87 Floating-Point Exception Generated, #MF					
Invalid-operation exception (IE) with stack fault (SF)	Х	Х	Х	An x87 stack underflow occurred.		

FADD FADDP FIADD

Floating-Point Add

Adds two values and stores the result in a floating-point register. If two operands are specified, the values are in ST(0) and another floating-point register and the instruction stores the result in the first register specified. If one operand is specified, the instruction adds the 32-bit or 64-bit value in the specified memory location to the value in ST(0).

The FADDP instruction adds the value in ST(0) to the value in another floating-point register and pops the register stack. If two operands are specified, the first operand is the other register. If no operand is specified, then the other register is ST(1).

The FIADD instruction reads a 16-bit or 32-bit signed integer value from the specified memory location, converts it to double-extended-real format, and adds it to the value in ST(0).

Mnemonic	Opcode	Description
FADD ST(0),ST(i)	D8 C0+ <i>i</i>	Replace $ST(0)$ with $ST(0) + ST(i)$.
FADD ST(i),ST(0)	DC C0+i	Replace $ST(i)$ with $ST(0) + ST(i)$.
FADD mem32real	D8 /0	Replace ST(0) with ST(0) + mem32real.
FADD mem64real	DC/0	Replace $ST(0)$ with $ST(0) + mem64real$.
FADDP	DE C1	Replace $ST(1)$ with $ST(0) + ST(1)$, and pop the x87 register stack.
FADDP ST(i),ST(0)	DE C0+i	Replace $ST(i)$ with $ST(0) + ST(i)$, and pop the x87 register stack.
FIADD mem16int	DE/0	Replace $ST(0)$ with $ST(0) + mem16int$.
FIADD mem32int	DA /0	Replace ST(0) with ST(0) + mem32int.

Related Instructions

None

rFLAGS Affected

None

236 FADDx

x87 Condition Code

x87 Condition Code	Value	Description		
CO	U			
	0	x87 stack underflow, if an x87 register stack fault was detected.		
C1	0	Result was rounded down, if a precision exception was detected.		
	1	Result was rounded up, if a precision exception was detected.		
C2	U			
C3	U			
A flag set to 1 or cleared to 0 is M (modified). Unaffected flags are blank. Undefined flags are U.				

Exceptions

Exception	Real	Virtual 8086	Protected	Cause of Exception
Device not available, #NM	Х	Х	Х	The emulate bit (EM) or the task switch bit (TS) of the control register (CR0) was set to 1.
Stack, #SS	Х	Х	Х	A memory address exceeded the stack segment limit or was non-canonical.
General protection, #GP	Х	Х	Х	A memory address exceeded a data segment limit or was non-canonical.
			Х	A null data segment was used to reference memory.
Page fault, #PF		Х	Х	A page fault resulted from the execution of the instruction.
Alignment check, #AC		Х	Х	An unaligned memory reference was performed while alignment checking was enabled.
x87 floating-point exception pending, #MF	Х	Х	Х	An unmasked x87 floating-point exception was pending.
		x87 Fl	oating-Point	Exception Generated, #MF
Invalid-operation exception (IE)	Х	Х	Х	A source operand was an SNaN value or an unsupported format.
	Х	Х	Х	+infinity was added to –infinity.
Invalid-operation exception (IE) with stack fault (SF)	Х	Х	Х	An x87 stack underflow occurred.
Denormalized-operand exception (DE)	Х	Х	Х	A source operand was a denormal value.

FADDx 237

Exception	Real	Virtual 8086	Protected	Cause of Exception
Overflow exception (OE)	Х	Х	Х	A rounded result was too large to fit into the format of the destination operand.
Underflow exception (UE)	Х	Х	Х	A rounded result was too small to fit into the format of the destination operand.
Precision exception (PE)	Х	Х	Х	A result could not be represented exactly in the destination format.

238 FADDx

FBLD

Floating-Point Load Binary-Coded Decimal

Converts a 10-byte packed BCD value in memory into double-extended-precision format, and pushes the result onto the x87 stack. In the process, it preserves the sign of the source value.

The packed BCD digits should be in the range 0 to 9. Attempting to load invalid digits (Ah through Fh) produces undefined results.

Mnemonic	Opcode	Description
FBLD mem80dec	DF /4	Convert a packed BCD value to floating-point and push the result onto the x87 register stack.

Related Instructions

FBSTP

rFLAGS Affected

None

x87 Condition Code

x87 Condition Code	Value	Description		
CO	U			
C1	1	x87 stack overflow, if an x87 register stack fault was detected.		
0	0	If no other flags are set.		
C2	U			
C3	U			
A flag set to 1 or cleared to 0 is M (modified). Unaffected flags are blank. Undefined flags are U.				

Exception	Real	Virtual 8086	Protected	Cause of Exception
Device not available, #NM	Х	Х	Х	The emulate bit (EM) or the task switch bit (TS) of the control register (CR0) was set to 1.
Stack, #SS	Х	Х	Х	A memory address exceeded the stack segment limit or was non-canonical.
General protection, #GP	Х	Х	Х	A memory address exceeded a data segment limit or was non-canonical.
			Х	A null data segment was used to reference memory.
Page fault, #PF		Х	Х	A page fault resulted from the execution of the instruction.
Alignment check, #AC		Х	Х	An unaligned memory reference was performed while alignment checking was enabled.
x87 floating-point exception pending, #MF	Х	Х	Х	An unmasked x87 floating-point exception was pending.
		x87	Floating-Poi	nt Exception Generated, #MF
Invalid-operation exception (IE) with stack fault (SF)	Х	Х	Х	An x87 stack overflow occurred.

240 FBLD

FBSTP Floating-Point Store Binary-Coded Decimal and Pop

Converts the value in ST(0) to an 18-digit packed BCD integer, stores the result in the specified memory location, and pops the register stack. It rounds a non-integral value to an integer value, depending on the rounding mode specified by the RC field of the x87 control word.

The operand specifies the memory address of the first byte of the resulting 10-byte value.

Mnemonic	Opcode	Description
FBSTP mem80dec	DF/6	Convert the floating-point value in ST(0) to BCD, store the result in mem80, and pop the x87 register stack.

Related Instructions

FBLD

rFLAGS Affected

None

x87 Condition Code

x87 Condition Code	Value	Description
Co	U	
	0	x87 stack underflow, if an x87 register stack fault was detected.
C1	0	Result was rounded down, if a precision exception was detected.
	1	Result was rounded up, if a precision exception was detected.
C2	U	
C3	U	
A flag set to 1 or cleared	d to 0 is M	(modified). Unaffected flags are blank. Undefined flags are U.

FBSTP 241

Exception	Real	Virtual 8086	Protected	Cause of Exception
Device not available, #NM	Х	X	X	The emulate bit (EM) or the task switch bit (TS) of the control register (CR0) was set to 1.
Stack, #SS	Х	Х	Х	A memory address exceeded the stack segment limit or was non-canonical.
General protection, #GP	Х	Х	Х	A memory address exceeded a data segment limit or was non-canonical.
			Х	The destination operand was in a nonwritable segment.
			Х	A null data segment was used to reference memory.
Page fault, #PF		Х	Х	A page fault resulted from the execution of the instruction.
Alignment check, #AC		Х	Х	An unaligned memory reference was performed while alignment checking was enabled.
x87 floating-point exception pending, #MF	Х	Х	Х	An unmasked x87 floating-point exception was pending.
	ı	x87	Floating-Poi	int Exception Generated, #MF
Invalid-operation exception (IE)	Х	Х	Х	A source operand was an SNaN value, a QNaN value, ±infinity or an unsupported format.
	Х	Х	Х	A source operand was too large to fit in the destination format.
Invalid-operation exception (IE) with stack fault (SF)	Х	Х	Х	An x87 stack underflow occurred.
Precision exception (PE)	Х	Х	Х	A result could not be represented exactly in the destination format.

242 FBSTP

FCHS

Floating-Point Change Sign

Compliments the sign bit of ST(0), changing the value from negative to positive or vice versa. This operation applies to positive and negative floating point values, as well as -0 and +0, NaNs, and $+\infty$ and $-\infty$.

Mnemonic	Opcode	Description
FCHS	D9 E0	Reverse the sign bit of ST(0).

Related Instructions

FABS, FPREM, FRNDINT, FXTRACT

rFLAGS Affected

None

x87 Condition Code

x87 Condition Code	Value	Description
CO	U	
C1	0	
C2	U	
C3	U	
A flag set to 1 or cleared	d to 0 is M	(modified). Unaffected flags are blank. Undefined flags are U.

Exceptions

Exception	Real	Virtual 8086	Protected	Cause of Exception
Device not available, #NM	Х	Х	Х	The emulate bit (EM) or the task switch bit (TS) of the control register (CR0) was set to 1.

FCHS 243

Exception	Real	Virtual 8086	Protected	Cause of Exception
x87 floating-point exception pending, #MF	Х	Х	Х	An unmasked x87 floating-point exception was pending.
		x87 I	Floating-Poi	nt Exception Generated, #MF
Invalid-operation exception (IE) with stack fault (SF)	Х	Х	Х	An x87 stack underflow occurred.

244 FCHS

FCLEX (FNCLEX)

Floating-Point Clear Flags

Clears the following flags in the x87 status word:

- Floating-point exception flags (PE, UE, OE, ZE, DE, and IE)
- Stack fault flag (SF)
- Exception summary status flag (ES)
- Busy flag (B)

It leaves the four condition-code bits undefined. It does not check for possible floating-point exceptions before clearing the flags.

Assemblers usually provide an FCLEX macro that expands into the instruction sequence

WAIT ; Opcode 9B FNCLEX destination ; Opcode DB E2

The WAIT (9Bh) instruction checks for pending x87 exceptions and calls an exception handler, if necessary. The FNCLEX instruction then clears all the relevant x87 exception flags.

Mnemonic	Opcode	Description
FCLEX	9B DB E2	Perform a WAIT (9B) to check for pending floating-point exceptions, and then clear the floating-point exception flags.
FNCLEX	DB E2	Clear the floating-point flags without checking for pending unmasked floating-point exceptions.

Related Instructions

WAIT

rFLAGS Affected

None

x87 Condition Code

x87 Condition Code	Value	Description			
CO	U				
C1	U				
C2	U				
C3	U				
A flag set to 1 or cleared	A flag set to 1 or cleared to 0 is M (modified). Unaffected flags are blank. Undefined flags are U.				

Exception	Real	Virtual 8086	Protected	Cause of Exception
Device not available, #NM	Х	Х	Х	The emulate bit (EM) or the task switch bit (TS) of the control register (CRO) was set to 1.

FCMOV*cc*

Floating-Point Conditional Move

Tests the flags in the rFLAGS register and, depending upon the values encountered, moves the value in another stack register to ST(0).

This set of instructions includes the mnemonics FCMOVB, FCMOVBE, FCMOVE, FCMOVNB, FCMOVNBE, FCMOVNE, FCMOVNU, and FCMOVU.

Use the CPUID instruction to determine if this instruction is supported on a particular x86-64 implementation. It is supported if both the CMOV and FPU bits are set to 1.

Mnemonic	Opcode	Description
FCMOVB ST(0),ST(i)	DA C0+ <i>i</i>	Move the contents of $ST(i)$ into $ST(0)$ if below (CF = 1).
FCMOVBE ST(0),ST(i)	DA D0+i	Move the contents of $ST(i)$ into $ST(0)$ if below or equal (CF = 1 or $ZF = 1$).
FCMOVE ST(0),ST(i)	DA C8+ <i>i</i>	Move the contents of $ST(i)$ into $ST(0)$ if equal (ZF = 1).
FCMOVNB ST(0),ST(i)	DB C0+ <i>i</i>	Move the contents of $ST(i)$ into $ST(0)$ if not below (CF = 0).
FCMOVNBE ST(0),ST(i)	DB D0+i	Move the contents of $ST(i)$ into $ST(0)$ if not below or equal (CF = 0 and ZF = 0).
FCMOVNE ST(0),ST(i)	DB C8+ <i>i</i>	Move the contents of $ST(i)$ into $ST(0)$ if not equal $(ZF = 0)$.
FCMOVNU ST(0),ST(i)	DB D8+ <i>i</i>	Move the contents of $ST(i)$ into $ST(0)$ if not unordered (PF = 0).
FCMOVU ST(0),ST(i)	DA D8+ <i>i</i>	Move the contents of $ST(i)$ into $ST(0)$ if unordered (PF = 1).

Related Instructions

None

rFLAGS Affected

None

x87 Condition Code

x87 Condition Code	Value	Description					
CO	U						
C1	0	x87 stack underflow, if an x87 register stack fault was detected.					
C2	U						
C3 U							
A flag set to 1 or cleared to 0 is M (modified). Unaffected flags are blank. Undefined flags are U.							

Exceptions

Exception	Real	Virtual 8086	Protected	Cause of Exception
Invalid opcode, #UD	Х	Х	Х	The Conditional Move instructions are not supported, as indicated by bit 15 in CPUID standard function 1 or extended function 8000_0001h.
Device not available, #NM	Х	Х	Х	The emulate bit (EM) or the task switch bit (TS) of the control register (CR0) was set to 1.
x87 floating-point exception pending, #MF	Х	Х	Х	An unmasked x87 floating-point exception was pending.
		x8:	7 Floating-I	Point Exception Generated, #MF
Invalid-operation exception (IE) with stack fault (SF)	Х	Х	Х	An x87 stack underflow occurred.

248 FCMOVcc

FCOMP FCOMPP

Floating-Point Compare

Compares the specified value to the value in ST(0) and sets the C0, C2, and C3 condition code flags in the x87 status word as shown in the x87 Condition Code table below. The specified value can be in a floating-point register or a memory location.

The no-operand version compares the value in ST(1) with the value in ST(0).

The comparison operation ignores the sign of zero (-0.0 = +0.0).

After performing the comparison operation, the FCOMP instruction pops the x87 register stack and the FCOMPP instruction pops the x87 register stack twice.

If either or both of the compared values is a NaN or is in an unsupported format, the FCOMx instruction sets the invalid-operation exception (IE) bit in the x87 status word to 1. Then, if the exception is masked (IM bit set to 1 in the x87 control word), the instruction sets the condition flags to "unordered." If the exception is unmasked (IM bit cleared to 0), the instruction does not set the condition code flags.

The FUCOMx instructions perform the same operations as the FCOMx instructions, but do not set the IE bit for ONaNs.

Mnemonic	Opcode	Description
FCOM	D8 D1	Compare the contents of ST(0) to the contents of ST(1) and set condition flags to reflect the results of the comparison.
FCOM ST(i)	D8 D0+ <i>i</i>	Compare the contents of $ST(0)$ to the contents of $ST(i)$ and set condition flags to reflect the results of the comparison.
FCOM mem32real	D8 /2	Compare the contents of ST(0) to the contents of <i>mem32real</i> and set condition flags to reflect the results of the comparison.
FCOM mem64real	DC /2	Compare the contents of ST(0) to the contents of <i>mem64real</i> and set condition flags to reflect the results of the comparison.
FCOMP	D8 D9	Compare the contents of ST(0) to the contents of ST(1), set condition flags to reflect the results of the comparison, and pop the x87 register stack.
FCOMP ST(i)	D8 D8+ <i>i</i>	Compare the contents of ST(0) to the contents of ST(i), set condition flags to reflect the results of the comparison, and pop the x87 register stack.

FCOMx 249

FCOMP mem32real	D8/3	Compare the contents of ST(0) to the contents of <i>mem32real</i> , set condition flags to reflect the results of the comparison, and pop the x87 register stack.
FCOMP mem64real	DC /3	Compare the contents of ST(0) to the contents of <i>mem64real</i> , set condition flags to reflect the results of the comparison, and pop the x87 register stack.
FCOMPP	DE D9	Compare the contents of ST(0) to the contents of ST(1), set condition flags to reflect the results of the comparison, and pop the x87 register stack twice.

Related Instructions

FCOMI, FCOMIP, FICOM, FICOMP, FTST, FUCOMI, FUCOMIP, FXAM

rFLAGS Affected

None

x87 Condition Code

C 3	C2	C1	CO	Compare Result
0	0	0	0	ST(0) > source
0	0	0	1	ST(0) < source
1	0	0	0	ST(0) = source
1	1	0	1	Operands were unordered

Exceptions

Exception	Real	Virtual 8086	Protected	Cause of Exception
Device not available, #NM	Х	Х	Х	The emulate bit (EM) or the task switch bit (TS) of the control register (CR0) was set to 1.
Stack, #SS	Х	Х	Х	A memory address exceeded the stack segment limit or was non-canonical.
General protection, #GP	Х	Х	Х	A memory address exceeded a data segment limit or was non-canonical.
			Х	A null data segment was used to reference memory.
Page fault, #PF		Χ	Х	A page fault resulted from the execution of the instruction.
Alignment check, #AC		Х	Х	An unaligned memory reference was performed while alignment checking was enabled.

250 FCOMx

Exception	Real	Virtual 8086	Protected	Cause of Exception
x87 floating-point exception pending, #MF	Х	Х	X	An unmasked x87 floating-point exception was pending.
		x87	Floating-Poi	nt Exception Generated, #MF
Invalid-operation exception (IE)	Х	Х	Х	A source operand was an SNaN value, a QNaN value, or an unsupported format.
Invalid-operation exception (IE) with stack fault (SF)	Х	Х	Х	An x87 stack underflow occurred.
Denormalized-operand exception (DE)	Х	Х	Х	A source operand was a denormal value.

FCOMIP

Floating-Point Compare and Set Flags

Compares the value in ST(0) with the value in another floating-point register and sets the zero flag (ZF), parity flag (PF), and carry flag (CF) in the rFLAGS register based on the result as shown in the table in the x87 Condition Code section.

The comparison operation ignores the sign of zero (-0.0 = +0.0).

After performing the comparison operation, FCOMIP pops the x87 register stack.

If either or both of the compared values is a NaN or is in an unsupported format, the FCOMIx instruction sets the invalid-operation exception (IE) bit in the x87 status word to 1. Then, if the exception is masked (IM bit set to 1 in the x87 control word), the instruction sets the flags to "unordered." If the exception is unmasked (IM bit cleared to 0), the instruction does not set the flags.

The FUCOMIx instructions perform the same operations as the FCOMIx instructions, but do not set the IE bit for QNaNs.

Mnemonic	Opcode	Description
FCOMI ST(0),ST(i)	DB F0+ <i>i</i>	Compare the contents of ST(0) with the contents of ST(i) and set status flags to reflect the results of the comparison.
FCOMIP ST(0),ST(i)	DF F0+ <i>i</i>	Compare the contents of ST(0) with the contents of ST(i), set status flags to reflect the results of the comparison, and pop the x87 register stack.

Related Instructions

FCOM, FCOMPP, FICOM, FICOMP, FTST, FUCOMI, FUCOMIP, FXAM

252 FCOMIX

rFLAGS Affected

ZF	PF	CF	Compare Result
0	0	0	ST(0) > source
0	0	1	ST(0) < source
1	0	0	ST(0) = source
1	1	1	Operands were unordered

x87 Condition Code

x87 Condition Code	Value	Description
C0		
C1	0	
C2		
C3		

A flag set to 1 or cleared to 0 is M (modified). Unaffected flags are blank. Undefined flags are U.

Exception	Real	Virtual 8086	Protected	Cause of Exception
Device not available, #NM	Х	Х	Х	The emulate bit (EM) or the task switch bit (TS) of the control register (CR0) was set to 1.
x87 floating-point exception pending, #MF	Х	Х	Х	An unmasked x87 floating-point exception was pending.
	•	x87	Floating-Poi	nt Exception Generated, #MF
Invalid-operation exception (IE)	Х	X	Х	A source operand was an SNaN value, a QNaN value, or an unsupported format.
Invalid-operation exception (IE) with stack fault (SF)	Х	Х	Х	An x87 stack underflow occurred.
Denormalized-oper- and exception (DE)	Х	Х	Х	A source operand was a denormal value.

FCOS

Floating-Point Cosine

Computes the cosine of the radian value in ST(0) and stores the result in ST(0).

If the radian value lies outside the valid range of -2^{63} to $+2^{63}$ radians, the instruction sets the C2 flag in the x87 status word to 1 to indicate the value is out of range and does not change the value in ST(0). It does not set any of the exception flags. The program should check the C2 flag and, if necessary, can reduce an invalid source value to the proper range by using the FPREM instruction with the value 2π in ST(1) and the out-of-range radian value in ST(0).

Mnemonic	Opcode	Description
FCOS	D9 FF	Replace ST(0) with the cosine of ST(0).

Related Instructions

FPTAN, FPATAN, FSIN, FSINCOS

rFLAGS Affected

None

x87 Condition Code

x87 Condition Code	Value	Description	
CO	U		
	0	x87 stack underflow, if an x87 register stack fault was detected.	
C1	0	Result was rounded down, if a precision exception was detected.	
	1	Result was rounded up, if a precision exception was detected.	
C2	0	Source operand was in range.	
	1	Source operand was out of range.	
C3	U		
A flag set to 1 or cleared to 0 is M (modified). Unaffected flags are blank. Undefined flags are U.			

254 FCOS

Exception	Real	Virtual 8086	Protected	Cause of Exception
Device not available, #NM	Х	Х	Х	The emulate bit (EM) or the task switch bit (TS) of the control register (CRO) is set to 1.
x87 floating-point exception pending, #MF	Х	Х	Х	An unmasked x87 floating-point exception was pending.
	•	x87	Floating-Poi	nt Exception Generated, #MF
Invalid-operation exception (IE)	Х	Х	Х	A source operand was an SNaN value or an unsupported format.
Invalid-operation exception (IE) with stack fault (SF)	Х	Х	Х	An x87 stack underflow occurred.
Denormalized-oper- and exception (DE)	Х	Х	Х	A source operand was a denormal value.
Underflow exception (UE)	Х	Х	Х	A rounded result was too small to fit into the format of the destination operand.
Precision exception (PE)	Х	Х	Х	A result could not be represented exactly in the destination format.

FDECSTP

Floating-Point Decrement Stack-Top Pointer

Decrements the top-of-stack pointer (TOP) field of the x87 status word. If the TOP field contains 0, it is set to 7. In other words, this instruction rotates the stack by one position.

Mnemonic	Opcode	Description
FDECSTP	D9 F6	Decrement the TOP field in the x87 status word.

Data Pogistor	Before	FDECSTP	After FDECSTP	
Data Register	Value	Stack Pointer	Stack Pointer	Value
7	num1	ST(7)	 ST(0)	num1
6	num2	ST(6)	ST(7)	num2
5	num3	ST(5)	ST(6)	num3
4	num4	ST(4)	ST(5)	num4
3	num5	ST(3)	ST(4)	num5
2	num6	ST(2)	ST(3)	num6
1	num7	ST(1)	ST(2)	num7
0	num8	ST(0)	ST(1)	num8

Related Instructions

FINCSTP

rFLAGS Affected

None

256 FDECSTP

x87 Condition Code

x87 Condition Code	Value	Description		
CO	U			
C1	0			
C2	U			
C3	U			
A flag set to 1 or cleared to 0 is M (modified). Unaffected flags are blank. Undefined flags are U.				

Exceptions

Exception	Real	Virtual 8086	Protected	Cause of Exception
Exception	iveai	0000	Trotecteu	cause of exception
Device not available, #NM	Х	Х	Х	The emulate bit (EM) or the task switch bit (TS) of the control register (CR0) was set to 1.
x87 floating-point exception pending, #MF	Х	Х	Х	An unmasked x87 floating-point exception was pending.

FDECSTP 257

FDIV FDIVP FIDIV

Floating-Point Divide

Divides the value in a floating-point register by the value in another register or a memory location and stores the result in the register containing the dividend. For the FDIV and FDIVP instructions, the divisor value in memory can be stored in single-precision or double-precision floating-point format.

If only one operand is specified, the instruction divides the value in ST(0) by the value in the specified memory location.

If no operands are specified, the FDIVP instruction divides the value in ST(1) by the value in ST(0), stores the result in ST(1), and pops the x87 register stack.

The FIDIV instruction converts a divisor in word integer or short integer format to double-extended-precision floating-point format before performing the division. It treats an integer 0 as +0.

If the zero-divide exception is not masked (ZM bit cleared to 0 in the x87 control word) and the operation causes a zero-divide exception (sets the ZE bit in the x87 status word to 1), the operation stores no result. If the zero-divide exception is masked (ZM bit set to 1), a zero-divide exception causes $\pm \infty$ to be stored.

The sign of the operands, even if one of the operands is 0, determines the sign of the result.

Mnemonic	Opcode	Description
FDIV ST(0),ST(i)	D8 F0+ <i>i</i>	Replace ST(0) with ST(0)/ST(i).
FDIV ST(i),ST(0)	DC F8+ <i>i</i>	Replace ST(i) with ST(i)/ST(0).
FDIV mem32real	D8/6	Replace ST(0) with ST(0)/mem32real.
FDIV mem64real	DC /6	Replace ST(0) with ST(0)/mem64real.
FDIVP	DE F9	Replace ST(1) with ST(1)/ST(0), and pop the x87 register stack.
FDIVP ST(i),ST(0)	DE F8+ <i>i</i>	Replace ST(i) with ST(i)/ST(0), and pop the x87 register stack.
FIDIV mem 16int	DE/6	Replace ST(0) with ST(0)/mem16int.
FIDIV mem32int	DA /6	Replace ST(0) with ST(0)/mem32int.

258 FDIVx

Related Instructions

FDIVR, FDIVRP, FIDIVR

rFLAGS Affected

None

x87 Condition Code

x87 Condition Code	Value	Description			
CO	U				
	0	x87 stack underflow, if an x87 register stack fault was detected.			
C 1	0	Result was rounded down, if a precision exception was detected.			
	1	Result was rounded up, if a precision exception was detected.			
C2	U				
C3	U				
A flag set to 1 or cleared to 0 is M (modified). Unaffected flags are blank. Undefined flags are U.					

Exceptions

Exception	Real	Virtual 8086	Protected	Cause of Exception
Device not available, #NM	Х	Х	Х	The emulate bit (EM) or the task switch bit (TS) of the control register (CR0) was set to 1.
Stack, #SS	Х	Х	Х	A memory address exceeded the stack segment limit or was non-canonical.
General protection, #GP	Х	Х	Х	A memory address exceeded a data segment limit or was non-canonical.
			Х	A null data segment was used to reference memory.
Page fault, #PF		Х	Х	A page fault resulted from the execution of the instruction.
Alignment check, #AC		Х	Х	An unaligned memory reference was performed while alignment checking was enabled.
x87 floating-point exception pending, #MF	Х	Х	Х	An unmasked x87 floating-point exception was pending.

Exception	Real	Virtual 8086	Protected	Cause of Exception				
Exception	x87 Floating-Point Exception Generated, #MF							
Invalid-operation exception (IE)	X	Х	X	A source operand was an SNaN value or an unsupported format.				
	Х	Х	Х	±infinity was divided by ±infinity.				
	Х	Х	Х	±zero was divided by ±zero.				
Invalid-operation exception (IE) with stack fault (SF)	Х	Х	Х	An x87 stack underflow occurred.				
Denormalized-oper- and exception (DE)	Х	Х	Х	A source operand was a denormal value.				
Zero-divide exception (ZE)	Х	Х	Х	A non-zero value was divided by ±0.				
Overflow exception (OE)	Х	Х	Х	A rounded result was too large to fit into the format of the destination operand.				
Underflow exception (UE)	Х	Х	Х	A rounded result was too small to fit into the format of the destination operand.				
Precision exception (PE)	Х	Х	Х	A result could not be represented exactly in the destination format.				

260 FDIVx

FDIVR FDIVRP FIDIVR

Floating-Point Divide Reverse

Divides a value in a floating-point register or a memory location by the value in a floating-point register and stores the result in the register containing the divisor. For the FDIVR and FDIVRP instructions, a dividend value in memory can be stored in single-precision or double-precision floating-point format.

If one operand is specified, the instruction divides the value at the specified memory location by the value in ST(0). If two operands are specified, it divides the value in ST(0) by the value in another x87 stack register or vice versa.

The FIDIVR instruction converts a dividend in word integer or short integer format to double-extended-precision format before performing the division.

The FDIVRP instruction pops the x87 register stack after performing the division operation. If no operand is specified, the FDIVRP instruction divides the value in ST(0) by the value in ST(1).

If the zero-divide exception is not masked (ZM bit cleared to 0 in the x87 control word) and the operation causes a zero-divide exception (sets the ZE bit in the x87 status word to 1), the operation stores no result. If the zero-divide exception is masked (ZM bit set to 1), a zero-divide exception causes $\pm \infty$ to be stored.

The sign of the operands, even if one of the operands is 0, determines the sign of the result.

Mnemonic	Opcode	Description
FDIVR ST(0),ST(i)	D8 F8+ <i>i</i>	Replace ST(0) with ST(i)/ST(0).
FDIVR ST(i), ST(0)	DC F0+ <i>i</i>	Replace $ST(i)$ with $ST(0)/ST(i)$.
FDIVR mem32real	D8 /7	Replace ST(0) with mem32real/ST(0).
FDIVR mem64real	DC /7	Replace ST(0) with mem64real/ST(0).
FDIVRP	DE F1	Replace $ST(1)$ with $ST(0)/ST(1)$, and pop the x87 register stack.
FDIVRP ST(i), ST(0)	DE F0 + <i>i</i>	Replace $ST(i)$ with $ST(0)/ST(i)$, and pop the x87 register stack.
FIDIVR mem 16int	DE /7	Replace ST(0) with mem16int/ST(0).
FIDIVR mem32int	DA /7	Replace ST(0) with mem32int/ST(0).

FDIVRx 261

Related Instructions

FDIV, FDIVP, FIDIV

rFLAGS Affected

None

x87 Condition Code

x87 Condition Code	Value	Description				
CO	U					
	0	x87 stack underflow, if an x87 register stack fault was detected.				
C1	0	Result was rounded down, if a precision exception was detected.				
	1	Result was rounded up, if a precision exception was detected.				
C2	U					
C3	U					
A flag set to 1 or cleared to 0 is M (modified). Unaffected flags are blank. Undefined flags are U.						

Exceptions

Exception	Real	Virtual 8086	Protected	Cause of Exception	
Device not available, #NM	Х	Х	X The emulate bit (EM) or the task switch bit (TS) of the control register (CR0) was set to 1.		
Stack, #SS	Х	Х	X A memory address exceeded the stack segment limit or is non-canonical.		
General protection, #GP	Х	Х	Х	A memory address exceeded a data segment limit or is non-canonical.	
			Х	A null data segment was used to reference memory.	
Page fault, #PF		Χ	Х	A page fault resulted from the execution of the instruction.	
Alignment check, #AC		Х	Х	An unaligned memory reference was performed while alignment checking was enabled.	
x87 floating-point exception pending, #MF	Х	Х	Х	An unmasked x87 floating-point exception was pending.	

262 FDIVRx

		Virtual		
Exception	Real	8086	Protected	Cause of Exception
		x87	Floating-Poi	nt Exception Generated, #MF
Invalid-operation exception (IE)	Х	Х	Х	A source operand was an SNaN value or an unsupported format.
. , ,	Х	Х	Х	±infinity was divided by ±infinity.
	Х	Х	Х	±zero was divided by ±zero.
Invalid-operation exception (IE) with stack fault (SF)	Х	Х	Х	An x87 stack underflow occurred.
Denormalized-oper- and exception (DE)	Х	Х	Х	A source operand was a denormal value.
Zero-divide exception (ZE)	Х	Х	Х	A non-zero value was divided by ±zero.
Overflow exception (OE)	Х	Х	Х	A rounded result was too large to fit into the format of the destination operand.
Underflow exception (UE)	Х	Х	Х	A rounded result was too small to fit into the format of the destination operand.
Precision exception (PE)	Х	Х	Х	A result could not be represented exactly in the destination format.

FFREE

Floating-Point Free Register

Frees the specified x87 stack register by marking its tag register entry as empty. The instruction does not affect the contents of the freed register or the top-of-stack pointer (TOP).

Mnemonic	Opcode	Description
FFREE ST(i)	DD C0+ <i>i</i>	Set the tag for x87 stack register i to empty (11b).

Related Instructions

FLD, FST, FSTP

rFLAGS Affected

None

x87 Condition Code

x87 Condition Code	Value	Description				
CO	U					
C1	U					
C2	U					
C3	U					
A flag set to 1 or cleared	A flag set to 1 or cleared to 0 is M (modified). Unaffected flags are blank. Undefined flags are U.					

Exceptions

Exception	Real	Virtual 8086	Protected	Cause of Exception
Device not available, #NM	Х	Х	Х	The emulate bit (EM) or the task switch bit (TS) of the control register (CR0) is set to 1.
x87 floating-point exception pending, #MF	Х	Х	Х	An unmasked x87 floating-point exception was pending.

264 FFREE

FICOM FICOMP

Floating-Point Integer Compare

Converts a 16-bit or 32-bit signed integer value to double-extended-precision format, compares it to the value in ST(0), and sets the C0, C2, and C3 condition code flags in the x87 status word to reflect the results.

The comparison operation ignores the sign of zero (-0.0 = +0.0).

After performing the comparison operation, the FICOMP instruction pops the x87 register stack.

If ST(0) is a NaN or is in an unsupported format, the instruction sets the condition flags to "unordered."

Mnemonic	Opcode	Description
FICOM mem16int	DE /2	Convert the contents of <i>mem16int</i> to double-extended-precision format, compare the result to the contents of ST(0), and set condition flags to reflect the results of the comparison.
FICOM mem32int	DA /2	Convert the contents of <i>mem32int</i> to double-extended-precision format, compare the result to the contents of ST(0), and set condition flags to reflect the results of the comparison.
FICOMP mem16int	DE/3	Convert the contents of <i>mem16int</i> to double-extended-precision format, compare the result to the contents of ST(0), set condition flags to reflect the results of the comparison, and pop the x87 register stack.
FICOMP mem32int	DA /3	Convert the contents of <i>mem32int</i> to double-extended-precision format, compare the result to the contents of ST(0), set condition flags to reflect the results of the comparison, and pop the x87 register stack.

Related Instructions

FCOM, FCOMPP, FCOMI, FCOMIP, FTST, FUCOMI, FUCOMIP, FXAM

rFLAGS Affected

None

x87 Condition Code

C 3	C 2	C 1	CO	Compare Result
0	0	0	0	ST(0) > source
0	0	0	1	ST(0) < source
1	0	0	0	ST(0) = source
1	1	0	1	Operands were unordered

Exceptions

Exception	Real	Virtual 8086	Protected	Cause of Exception
Device not available, #NM	Х	Х	Х	The emulate bit (EM) or the task switch bit (TS) of the control register (CR0) was set to 1.
Stack, #SS	Х	Х	Х	A memory address exceeded the stack segment limit or was non-canonical.
General protection, #GP	Х	Х	Х	A memory address exceeded a data segment limit or was non-canonical.
			Х	A null data segment was used to reference memory.
Page fault, #PF		Х	Х	A page fault resulted from the execution of the instruction.
Alignment check, #AC		Х	Х	An unaligned memory reference was performed while alignment checking was enabled.
x87 floating-point exception pending, #MF	Х	Х	Х	An unmasked x87 floating-point exception was pending.
	l	x87	Floating-Poi	nt Exception Generated, #MF
Invalid-operation exception (IE)	X	Х	Х	A source operand was an SNaN value, a QNaN value, or an unsupported format.
Invalid-operation exception (IE) with stack fault (SF)	Х	Х	Х	An x87 stack underflow occurred.
Denormalized-oper- and exception (DE)	Х	Х	Х	A source operand was a denormal value.

266 FICOMx

FILD

Floating-Point Load Integer

Converts a signed-integer in memory to double-extended-precision format and pushes the value onto the x87 register stack. The value can be a 16-bit, 32-bit, or 64-bit integer value. Signed values from memory can always be represented exactly in x87 registers without rounding.

Mnemonic	Opcode	Description
FILD mem 16int	DF/0	Push the contents of <i>mem16int</i> onto the x87 register stack.
FILD mem32int	DB /0	Push the contents of <i>mem32int</i> onto the x87 register stack.
FILD mem64int	DF /5	Push the contents of <i>mem64int</i> onto the x87 register stack.

Related Instructions

FLD, FST, FSTP, FIST, FISTP, FBLD, FBSTP

rFLAGS Affected

None

x87 Condition Code

x87 Condition Code	Value	Description		
CO	U			
C1	0	No stack overflow		
	1	x87 stack overflow, if an x87 register stack fault was detected.		
C2	U			
C3	U			
A flag set to 1 or cleared to 0 is M (modified). Unaffected flags are blank. Undefined flags are U.				

Exception	Real	Virtual 8086	Protected	Cause of Exception	
Device not available, #NM	Х	Х	Х	The emulate bit (EM) or the task switch bit (TS) of the control register (CRO) is set to 1.	
Stack, #SS	Х	Х	Х	A memory address exceeded the stack segment limit or was non-canonical.	
General protection, #GP	Х	Х	Х	A memory address exceeded a data segment limit or was non-canonical.	
			Х	A null data segment was used to reference memory.	
Page fault, #PF		Х	Х	A page fault resulted from the execution of the instruction.	
Alignment check, #AC		Х	Х	An unaligned memory reference was performed while alignment checking was enabled.	
x87 floating-point exception pending, #MF	Х	Х	Х	An unmasked x87 floating-point exception was pending.	
	x87 Floating-Point Exception Generated, #MF				
Invalid-operation exception (IE) with stack fault (SF)	Х	Х	Х	An x87 stack overflow occurred.	

268 FILD

FINCSTP

Floating-Point Increment Stack-Top Pointer

Increments the top-of-stack pointer (TOP) field of the x87 status word. If the TOP field contains 7, it is cleared to 0. In other words, this instruction rotates the stack by one position.

Mnemonic	Opcode	Description
FINCSTP	D9 F7	Increment the TOP field in the x87 status word.

Data Register	Before	FINCSTP		After F	INCSTP
Data Register	Value	Stack Pointer		Stack Pointer	Value
7	num1	ST(7)	, .	ST(6)	num1
6	num2	ST(6)		ST(5)	num2
5	num3	ST(5)		ST(4)	num3
4	num4	ST(4)		ST(3)	num4
3	num5	ST(3)		ST(2)	num5
2	num6	ST(2)		ST(1)	num6
1	num7	ST(1)		ST(0)	num7
0	num8	ST(0)		ST(7)	num8

Related Instructions

FDECSTP

rFLAGS Affected

None

x87 Condition Code

x87 Condition Code	Value	Description		
CO	U			
C1	0			
C2	U			
C3	U			
A flag set to 1 or cleared to 0 is M (modified). Unaffected flags are blank. Undefined flags are U.				

Exceptions

Exception	Real	Virtual 8086	Protected	Cause of Exception
Device not available, #NM	Х	Х	Х	The emulate bit (EM) or the task switch bit (TS) of the control register (CR0) was set to 1.
x87 floating-point exception pending, #MF	Х	Х	Х	An unmasked x87 floating-point exception was pending.

270 FINCSTP

FINIT (FNINIT)

Floating-Point Initialize

Sets the x87 control word register, status word register, tag word register, instruction pointer, and data pointer to their default states as follows:

- Sets the x87 control word to 037Fh—round to nearest (RC = 00b); double-extended-precision (PC = 11b); all exceptions masked (PM, UM, OM, ZM, DM, and IM all set to 1).
- Clears all bits in the x87 status word (TOP is set to 0, which maps ST(0) onto FPR0).
- Marks all x87 stack registers as empty (11b) in the x87 tag register.
- Clears the instruction pointer and the data pointer.

These instructions do not actually zero out the x87 stack registers.

Assemblers usually provide an FINIT macro that expands into the instruction sequence

WAIT ; Opcode 9B FNINIT destination ; Opcode DB E3

The WAIT (9Bh) instruction checks for pending x87 exceptions and calls an exception handler, if necessary. The FNINIT instruction then resets the x87 environment to its default state.

Mnemonic	Opcode	Description
FINIT	9B DB E3	Perform a WAIT (9B) to check for pending floating-point exceptions and then initialize the x87 unit.
FNINIT	DB E3	Initialize the x87 unit without checking for unmasked floating-point exceptions.

Related Instructions

FWAIT, WAIT

rFLAGS Affected

None

x87 Condition Code

x87 Condition Code	Value	Description		
CO	0			
C1	0			
C2	0			
C3	0			
A flag set to 1 or cleared to 0 is M (modified). Unaffected flags are blank. Undefined flags are U.				

Exceptions

Exception	Real	Virtual 8086	Protected	Cause of Exception
Device not available, #NM	Х	Х	Х	The emulate bit (EM) or the task switch bit (TS) of the control register (CR0) was set to 1.

FIST FISTP

Floating-Point Integer Store

Converts the value in ST(0) to a signed integer, rounds it if necessary, and copies it to the specified memory location. The rounding control (RC) field of the x87 control word determines the type of rounding used.

The FIST instruction supports 16-bit and 32-bit values. The FISTP instructions supports 16-bit, 32-bit, and 64-bit values.

The FISTP instruction pops the stack after storing the rounded value in memory.

If the value is too large for the destination location, is a NaN, or is in an unsupported format, the instruction sets the invalid-operation exception (IE) bit in the x87 status word to 1. Then, if the exception is masked (IM bit set to 1 in the x87 control word), the instruction stores the integer indefinite value. If the exception is unmasked (IM bit cleared to 0), the instruction does not store the value.

Mnemonic	Opcode	Description
FIST mem16int	DF/2	Convert the contents of ST(0) to integer and store the result in <i>mem16int</i> .
FIST mem32int	DB /2	Convert the contents of ST(0) to integer and store the result in <i>mem32int</i> .
FISTP mem 16int	DF/3	Convert the contents of ST(0) to integer, store the result in <i>mem16int</i> , and pop the x87 register stack.
FISTP mem32int	DB /3	Convert the contents of ST(0) to integer, store the result in <i>mem32int</i> , and pop the x87 register stack.
FISTP mem64int	DF/7	Convert the contents of ST(0) to integer, store the result in <i>mem64int</i> , and pop the x87 register stack.

Table 2-1 on page 274 shows the results of storing various types of numbers as integers.

FISTx 273

Table 2-1. Storing Numbers as Integers

ST(0)	DEST
-∞	Invalid-operation (IE) exception
–Finite-real < −1	-Integer (Invalid-operation (IE) exception if the integer is too large for the destination)
-1 < -Finite-real< -0	0 or −1, depending on the rounding mode
-0	0
+0	0
+0 < +Finite-real < +1	0 or +1, depending on the rounding mode
+Finite-real > +1	+Integer (Invalid-operation (IE) exception if the integer is too large for the destination)
+∞	Invalid-operation (IE) exception
NaN	Invalid-operation (IE) exception

Related Instructions

FLD, FST, FSTP, FILD, FBLD, FBSTP

rFLAGS Affected

None

x87 Condition Code

x87 Condition Code	Value	Description		
CO	U			
	0	x87 stack underflow, if an x87 register stack fault was detected.		
C1	0	Result was rounded down, if a precision exception was detected.		
	1	Result was rounded up, if a precision exception was detected.		
C2	U			
C3	U			
A flag set to 1 or cleared to 0 is M (modified). Unaffected flags are blank. Undefined flags are U.				

274 FISTx

Exception	Real	Virtual 8086	Protected	Cause of Exception
Device not available, #NM	Х	Х	Х	The emulate bit (EM) or the task switch bit (TS) of the control register (CR0) was set to 1.
Stack, #SS	Х	Х	Х	A memory address exceeded the stack segment limit or was non-canonical.
General protection, #GP	Х	Х	Х	A memory address exceeded a data segment limit or was non-canonical.
			Х	The destination operand was in a nonwritable segment.
			Х	A null data segment was used to reference memory.
Page fault, #PF		Х	Х	A page fault resulted from the execution of the instruction.
Alignment check, #AC		Х	Х	An unaligned memory reference was performed while alignment checking was enabled.
x87 floating-point exception pending, #MF	Х	Х	Х	An unmasked x87 floating-point exception was pending.
		x87	Floating-Poi	nt Exception Generated, #MF
Invalid-operation exception (IE)	Х	Х	Х	The source operand was too large for the destination format.
. ,	Х	Х	Х	A source operand was an SNaN value, a QNaN value, or an unsupported format.
Invalid-operation exception (IE) with stack fault (SF)	Х	Х	Х	An x87 stack underflow occurred.
Precision exception (PE)	Х	Х	Х	A result could not be represented exactly in the destination format.

FLD

Floating-Point Load

Pushes a value in memory or in a floating-point register onto the register stack. If in memory, the value can be a single-precision, double-precision, or double-extended-precision floating-point value. The operation converts a single-precision or double-precision value to double-extended-precision format before pushing it onto the stack.

Mnemonic	Opcode	Description
FLD ST(i)	D9 C0+ <i>i</i>	Push the contents of ST(i) onto the x87 register stack.
FLD mem32real	D9 /0	Push the contents of mem32real onto the x87 register stack.
FLD mem64real	DD /0	Push the contents of mem64real onto the x87 register stack.
FLD mem80real	DB /5	Push the contents of mem80real onto the x87 register stack.

Related Instructions

FFREE, FST, FSTP, FILD, FIST, FISTP, FBLD, FBSTP

rFLAGS Affected

None

x87 Condition Code

x87 Condition Code	Value	Description		
CO	U			
	0	x87 stack underflow, if an x87 register stack fault was detected.		
C1	1	x87 stack overflow, if an x87 register stack fault was detected.		
	0	No x87 stack fault.		
C2	U			
C3	U			
A flag set to 1 or cleared to 0 is M (modified). Unaffected flags are blank. Undefined flags are U.				

276 FLD

		Virtual		
Exception	Real	8086	Protected	Cause of Exception
Device not available, #NM	Х	Х	Х	The emulate bit (EM) or the task switch bit (TS) of the control register (CRO) was set to 1.
Stack, #SS	Х	Х	Х	A memory address exceeded the stack segment limit or was non-canonical.
General protection, #GP	Х	Х	Х	A memory address exceeded a data segment limit or was non-canonical.
			Х	A null data segment was used to reference memory.
Page fault, #PF		Х	Х	A page fault resulted from the execution of the instruction.
Alignment check, #AC		Х	Х	An unaligned memory reference was performed while alignment checking was enabled.
x87 floating-point exception pending, #MF	Х	Х	Х	An unmasked x87 floating-point exception was pending.
		x87	Floating-Poi	nt Exception Generated, #MF
Invalid-operation exception (IE)	Х	Х	Х	A source operand was an SNaN value.
Invalid-operation exception (IE) with	Х	Х	Х	An x87 stack underflow occurred.
stack fault (SF)	X	Х	Х	An x87 stack overflow occurred.
Denormalized-oper- and exception (DE)	Х	X	X	A source operand was a denormal value. This exception does not occur if the source operand was in double-extended-precision format.

FLD1

Floating-Point Load +1.0

Pushes the floating-point value +1.0 onto the register stack.

Mnemonic	Opcode	Description
FLD1	D9 E8	Push +1.0 onto the x87 register stack.

Related Instructions

FLD, FLDZ, FLDPI, FLDL2T, FLDL2E, FLDLG2, FLDLN2

rFLAGS Affected

None

x87 Condition Code

x87 Condition Code	Value	Description			
CO	U				
Cl	0	No x87 stack fault occurred.			
C1 1		x87 stack overflow, if an x87 register stack fault was detected.			
C2	U				
C3	U				
A flag set to 1 or cleared to 0 is M (modified). Unaffected flags are blank. Undefined flags are U.					

Exceptions

Exception	Real	Virtual 8086	Protected	Cause of Exception
Device not available, #NM	Х	Х	Х	The emulate bit (EM) or the task switch bit (TS) of the control register (CR0) is set to 1.
x87 floating-point exception pending, #MF	Х	Х	Х	An unmasked x87 floating-point exception was pending.
x87 Floating-Point Exception Generated, #MF				
Invalid-operation exception (IE) with stack fault (SF)	Х	X	X	An x87 stack overflow occurred.

278 FLD1

FLDCW

Floating-Point Load x87 Control Word

Loads a 16-bit value from the specified memory location into the x87 control word. If the new x87 control word unmasks any pending floating point exceptions, then they are handled upon execution of the next x87 floating-point or 64-bit media instruction.

To avoid generating exceptions when loading a new control word, use the FCLEX or FNCLEX instruction to clear any pending exceptions.

Mnemonic	Opcode	Description
FLDCW mem2env	D9 /5	Load the contents of <i>mem2env</i> into the x87 control word.

Related Instructions

FSTCW, FNSTCW, FSTSW, FNSTSW, FSTENV, FNSTENV, FLDENV, FCLEX, FNCLEX

rFLAGS Affected

None

x87 Condition Code

x87 Condition Code	Value	Description			
CO	U				
C1	U				
C2	U				
C3	U				
A flag set to 1 or cleared to 0 is M (modified). Unaffected flags are blank. Undefined flags are U.					

FLDCW 279

Exception	Real	Virtual 8086	Protected	Cause of Exception
Device not available, #NM	Х	Х	Х	The emulate bit (EM) or the task switch bit (TS) of the control register (CRO) was set to 1.
Stack, #SS	Х	Х	Х	A memory address exceeded the stack segment limit or was non-canonical.
General protection, #GP	Х	Х	Х	A memory address exceeded a data segment limit or was non-canonical.
			Х	A null data segment was used to reference memory.
Page fault, #PF		Χ	Х	A page fault resulted from the execution of the instruction.
Alignment check, #AC		Х	Х	An unaligned memory reference was performed while alignment checking was enabled.
x87 floating-point exception pending, #MF	Х	Х	Х	An unmasked x87 floating-point exception was pending.

280 FLDCW

FLDENV

Floating-Point Load x87 Environment

Restores the x87 environment from memory starting at the specified address. The x87 environment consists of the x87 control, status, and tag word registers, the last non-control x87 instruction pointer, the last x87 data pointer, and the opcode of the last completed non-control x87 instruction.

The x87 environment requires a 14-byte or 28-byte area in memory, depending on whether the processor is operating in protected or real mode and whether the operand-size attribute is 16-bit or 32-bit. See "Media and x87 Processor State" in volume 2 for details on how this instruction stores the x87 environment in memory.

The environment to be loaded is typically stored by a previous FNSTENV or FSTENV instruction. The FLDENV instruction should be executed in the same operating mode as the instruction that stored the x87 environment.

If FLDENV results in set exception flags in the loaded x87 status word register, and these exceptions are unmasked in the x87 control word register, a floating-point exception occurs when the next floating-point instruction is executed (except for the no-wait floating-point instructions).

To avoid generating exceptions when loading a new environment, use the FCLEX or FNCLEX instruction to clear the exception flags in the x87 status word before storing that environment.

Mnemonic	Opcode	Description
FLDENV mem14/28env	D9 /4	Load the complete contents of the x87 environment from mem14/28env.

Related Instructions

FSTENV, FNSTENV, FCLEX, FNCLEX

rFLAGS Affected

None

x87 Condition Code

x87 Condition Code	Value	Description				
CO	M	Loaded from memory.				
C1	М	Loaded from memory.				
C2	М	Loaded from memory.				
C3	C3 M Loaded from memory.					
A flag set to 1 or cleared to 0 is M (modified). Unaffected flags are blank. Undefined flags are U.						

Exceptions

Exception	Real	Virtual 8086	Protected	Cause of Exception
Device not available, #NM	Х	Х	Х	The emulate bit (EM) or the task switch bit (TS) of the control register (CRO) was set to 1.
Stack, #SS	Х	Х	Х	A memory address exceeded the stack segment limit or was non-canonical.
General protection, #GP	Х	Х	Х	A memory address exceeded a data segment limit or was non-canonical.
			Х	A null data segment was used to reference memory.
Page fault, #PF		Х	Х	A page fault resulted from the execution of the instruction.
Alignment check, #AC		Х	Х	An unaligned memory reference was performed while alignment checking was enabled.
x87 floating-point exception pending, #MF	X	Х	Х	An unmasked x87 floating-point exception was pending.

282 FLDENV

FLDL₂E

Floating-Point Load Log₂ e

Pushes log_2e onto the x87 register stack. The value in ST(0) is the result, in double-extended-precision format, of rounding an internal 66-bit constant according to the setting of the RC field in the x87 control word register.

Mnemonic	Opcode	Description		
FLDL2E	D9 EA	Push log ₂ e onto the x87 register stack.		

Related Instructions

FLD, FLD1, FLDZ, FLDPI, FLDL2T, FLDLG2, FLDLN2

rFLAGS Affected

None

x87 Condition Code

x87 Condition Code	Value	Description				
CO	U					
C1	0	No x87 stack fault occurred.				
Ci	1	x87 stack overflow, if an x87 register stack fault was detected.				
C2	U					
C3	U	U				
A flag set to 1 or cleared to 0 is M (modified). Unaffected flags are blank. Undefined flags are U.						

FLDL2E 283

Exception	Real	Virtual 8086	Protected	Cause of Exception
Device not available, #NM	Х	Х	Х	The emulate bit (EM) or the task switch bit (TS) of the control register (CR0) was set to 1.
x87 floating-point exception pending, #MF	Х	Х	Х	An unmasked x87 floating-point exception was pending.
x87 Floating-Point Exception Generated, #MF				
Invalid-operation exception (IE) with stack fault (SF)	Х	Х	Х	An x87 stack overflow occurred.

284 FLDL2E

FLDL2T

Floating-Point Load Log₂ 10

Pushes $\log_2 10$ onto the x87 register stack. The value in ST(0) is the result, in double-extended-precision format, of rounding an internal 66-bit constant according to the setting of the RC field in the x87 control word register.

Mnemonic	Opcode	Description
FLDL2T	D9 E9	Push log ₂ 10 onto the x87 register stack.

Related Instructions

FLD, FLD1, FLDZ, FLDPI, FLDL2E, FLDLG2, FLDLN2

rFLAGS Affected

None

x87 Condition Code

x87 Condition Code	Value	Description				
CO	U					
C1	0	No x87 stack fault occurred.				
1		x87 stack overflow, if an x87 register stack fault was detected.				
C2	U					
C3	U	U				
A flag set to 1 or cleared to 0 is M (modified). Unaffected flags are blank. Undefined flags are U.						

FLDL2T 285

Exception	Real	Virtual 8086	Protected	Cause of Exception
Device not available, #NM	Х	Х	Х	The emulate bit (EM) or the task switch bit (TS) of the control register (CR0) was set to 1.
x87 floating-point exception pending, #MF	Х	Х	Х	An unmasked x87 floating-point exception was pending.
x87 Floating-Point Exception Generated, #MF				
Invalid-operation exception (IE) with stack fault (SF)	Х	Х	Х	An x87 stack overflow occurred.

286 FLDL2T

FLDLG2

Floating-Point Load Log₁₀ 2

Pushes $\log_{10} 2$ onto the x87 register stack. The value in ST(0) is the result, in double-extended-precision format, of rounding an internal 66-bit constant according to the setting of the RC field in the x87 control word register.

Mnemonic	Opcode	Description
FLDLG2	D9 EC	Push log ₁₀ 2 onto the x87 register stack.

Related Instructions

FLD, FLD1, FLDZ, FLDPI, FLDL2T, FLDL2E, FLDLN2

rFLAGS Affected

None

x87 Condition Code

x87 Condition Code	Value	Description					
CO	U						
C1	0	No x87 stack fault occurred.					
Ci	1	x87 stack overflow, if an x87 register stack fault was detected.					
C2	U						
C3	U	U					
A flag set to 1 or cleared to 0 is M (modified). Unaffected flags are blank. Undefined flags are U.							

Exception	Real	Virtual 8086	Protected	Cause of Exception
Device not available, #NM	Х	Х	Х	The emulate bit (EM) or the task switch bit (TS) of the control register (CR0) was set to 1.
x87 floating-point exception pending, #MF	Х	Х	Х	An unmasked x87 floating-point exception was pending.
x87 Floating-Point Exception Generated, #MF				
Invalid-operation exception (IE) with stack fault (SF)	Х	Х	Х	An x87 stack overflow occurred.

288 FLDLG2

FLDLN2

Floating-Point Load Ln 2

Pushes $\log_{e}2$ onto the x87 register stack. The value in ST(0) is the result, in double-extended-precision format, of rounding an internal 66-bit constant according to the setting of the RC field in the x87 control word register.

Mnemonic	Opcode	Description
FLDLN2	D9 ED	Push log _e 2 onto the x87 register stack.

Related Instructions

FLD, FLD1, FLDZ, FLDPI, FLDL2T, FLDL2E, FLDLG2

rFLAGS Affected

None

x87 Condition Code

x87 Condition Code	Value	Description
CO	U	
C1	0	No x87 stack fault occurred.
1	1	x87 stack overflow, if an x87 register stack fault was detected.
C2	U	
C3	U	
A flag set to 1 or cleared to 0 is M (modified). Unaffected flags are blank. Undefined flags are U.		

FLDLN2 289

Exception	Real	Virtual 8086	Protected	Cause of Exception
Device not available, #NM	Х	Х	Х	The emulate bit (EM) or the task switch bit (TS) of the control register (CR0) was set to 1.
x87 floating-point exception pending, #MF	Х	Х	Х	An unmasked x87 floating-point exception was pending.
		x87	Floating-Poi	nt Exception Generated, #MF
Invalid-operation exception (IE) with stack fault (SF)	Х	Х	Х	An x87 stack overflow occurred.

290 FLDLN2

FLDPI

Floating-Point Load Pi

Pushes π onto the x87 register stack. The value in ST(0) is the result, in double-extended-precision format, of rounding an internal 66-bit constant according to the setting of the RC field in the x87 control word register.

Mnemonic	Opcode	Description
FLDPI	D9 EB	Push π onto the x87 register stack.

Related Instructions

FLD, FLD1, FLDZ, FLDL2T, FLDL2E, FLDLG2, FLDLN2

rFLAGS Affected

None

x87 Condition Code

x87 Condition Code	Value	Description	
CO	U		
Cl	0	No x87 stack fault occurred.	
Ci	1	x87 stack overflow, if an x87 register stack fault was detected.	
C2	U		
C3	U		
A flag set to 1 or cleared	A flag set to 1 or cleared to 0 is M (modified). Unaffected flags are blank. Undefined flags are U.		

FLDPI 291

Exception	Real	Virtual 8086	Protected	Cause of Exception
Device not available, #NM	Х	Х	Х	The emulate bit (EM) or the task switch bit (TS) of the control register (CRO) was set to 1.
x87 floating-point exception pending, #MF	Х	Х	Х	An unmasked x87 floating-point exception was pending.
	•	x87	Floating-Poi	nt Exception Generated, #MF
Invalid-operation exception (IE) with stack fault (SF)	Х	Х	Х	An x87 stack overflow occurred.

292 FLDPI

FLDZ

Floating-Point Load +0.0

Pushes +0.0 onto the x87 register stack.

Mnemonic	Opcode	Description
FLDZ	D9 EE	Push zero onto the x87 register stack.

Related Instructions

FLD, FLD1, FLDPI, FLDL2T, FLDL2E, FLDLG2, FLDLN2

rFLAGS Affected

None

x87 Condition Code

x87 Condition Code	Value	Description
C0	U	
C1	0	No x87 stack fault occurred.
C1 1	x87 stack overflow, if an x87 register stack fault was detected.	
C2	U	
C3	U	
A flag set to 1 or cleared to 0 is M (modified). Unaffected flags are blank. Undefined flags are U.		

Exceptions

Exception	Real	Virtual 8086	Protected	Cause of Exception
Device not available, #NM	Х	Х	Х	The emulate bit (EM) or the task switch bit (TS) of the control register (CR0) was set to 1.
x87 floating-point exception pending, #MF	Х	Х	Х	An unmasked x87 floating-point exception was pending.
x87 Floating-Point Exception Generated, #MF				
Invalid-operation exception (IE) with stack fault (SF)	Х	Х	X	An x87 stack overflow occurred.

FLDZ 293

FMUL FMULP FIMUL

Floating-Point Multiply

Multiplies the value in a floating-point register by the value in a memory location or another stack register and stores the result in the first register. The instruction converts a single-precision or double-precision value in memory to double-extended-precision format before multiplying.

If one operand is specified, the instruction multiplies the value in the ST(0) register by the value in the specified memory location and stores the result in the ST(0) register.

If two operands are specified, the instruction multiplies the value in the ST(0) register by the value in another specified floating-point register and stores the result in the register specified in the first operand.

The FMULP instruction pops the x87 stack after storing the product. The no-operand version of the FMULP instruction multiplies the value in the ST(1) register by the value in the ST(0) register and stores the product in the ST(1) register.

The FIMUL instruction converts a short-integer or word-integer value in memory to double-extended-precision format, multiplies it by the value in ST(0), and stores the product in ST(0).

Mnemonic	Opcode	Description
FMUL ST(0),ST(i)	D8 C8+i	Replace $ST(0)$ with $ST(0) * ST(i)$.
FMUL ST(i),ST(0)	DC C8+ <i>i</i>	Replace $ST(i)$ with $ST(0) * ST(i)$.
FMUL mem32real	D8 /1	Replace $ST(0)$ with $mem32real * ST(0)$.
FMUL mem64real	DC /1	Replace $ST(0)$ with $mem64real * ST(0)$.
FMULP	DE C9	Replace $ST(1)$ with $ST(0) * ST(1)$, and pop the x87 register stack.
FMULP ST(i),ST(0)	DE C8+ <i>i</i>	Replace $ST(i)$ with $ST(0) * ST(i)$, and pop the x87 register stack.
FIMUL mem 16int	DE/1	Replace $ST(0)$ with $mem16int * ST(0)$.
FIMUL mem32int	DA /1	Replace ST(0) with mem32int * ST(0).

294 FMULx

Related Instructions

None.

rFLAGS Affected

None

x87 Condition Code

x87 Condition Code	Value	Description			
CO	U				
	0	x87 stack underflow, if an x87 register stack fault was detected.			
C1	0	Result was rounded down, if a precision exception was detected.			
	1	Result was rounded up, if a precision exception was detected.			
C2	U				
C3	U				
A flag set to 1 or cleared to 0 is M (modified). Unaffected flags are blank. Undefined flags are U.					

Exception	Real	Virtual 8086	Protected	Cause of Exception
Device not available, #NM	Х	Х	Х	The emulate bit (EM) or the task switch bit (TS) of the control register (CRO) was set to 1.
Stack, #SS	Х	Х	Х	A memory address exceeded the stack segment limit or was non-canonical.
General protection, #GP	Х	Х	Х	A memory address exceeded a data segment limit or was non-canonical.
			Х	A null data segment was used to reference memory.
Page fault, #PF		X	Х	A page fault resulted from the execution of the instruction.
Alignment check, #AC		Х	Х	An unaligned memory reference was performed while alignment checking was enabled.
x87 floating-point exception pending, #MF	Х	Х	Х	An unmasked x87 floating-point exception was pending.

Exception	Real	Virtual 8086	Protected	Cause of Exception					
	x87 Floating-Point Exception Generated, #MF								
Invalid-operation exception (IE)	Х	Х	Х	A source operand was an SNaN value or an unsupported format.					
	Х	Х	Х	±infinity was multiplied by ±zero.					
Invalid-operation exception (IE) with stack fault (SF)	Х	Х	Х	An x87 stack underflow occurred.					
Denormalized-oper- and exception (DE)	Х	Х	Х	A source operand was a denormal value.					
Overflow exception (OE)	Х	Х	Х	A rounded result was too large to fit into the format of the destination operand.					
Underflow exception (UE)	Х	Х	Х	A rounded result was too small to fit into the format of the destination operand.					
Precision exception (PE)	Х	Х	Х	A result could not be represented exactly in the destination format.					

296 FMULx

FNOP

Floating-Point No Operation

Performs no operation. This instruction affects only the rIP register. It does not otherwise affect the processor context.

Mnemonic	Opcode	Description
FNOP	D9 D0	Perform no operation.

Related Instructions

FWAIT, NOP

rFLAGS Affected

None

x87 Condition Code

None

Exceptions

Exception	Real	Virtual 8086	Protected	Cause of Exception
Device not available, #NM	Х	Х	Х	The emulate bit (EM) or the task switch bit (TS) of the control register (CR0) was set to 1.
x87 floating-point exception pending, #MF	Х	Х	Х	An unmasked x87 floating-point exception was pending.

FNOP 297

FPATAN

Floating-Point Partial Arctangent

Computes the arctangent of the ordinate (Y) in ST(1) divided by the abscissa (X) in ST(0), which is the angle in radians between the X axis and the radius vector from the origin to the point (X,Y). It then stores the result in ST(1) and pops the x87 register stack. The resulting value has the same sign as the ordinate value and a magnitude less than or equal to π .

There is no restriction on the range of values that FPATAN can accept. Table 2-2 shows the results obtained when computing the arctangent of various classes of numbers, assuming that underflow does not occur:

Table 2-2. Computing Arctangent of Numbers

			X (ST(0))							
		- ∞	-Finite	-0	+0	+Finite	+∞	NaN		
		-3π/4	-π/2	- π/2	- π/2	-π/2	−π/4	NaN		
	-Finite	-π	$-\pi$ to $-\pi/2$	-π/2	−π/2	−π/2 to −0	-0	NaN		
	-0	-π	-π	-π	-0	-0	-0	NaN		
Y (ST(1))	+0	+π	+π	+π	+0	+0	+0	NaN		
	+Finite	+π	$+\pi$ to $+\pi/2$	+ π/2	+ π/2	+π/2 to +0	+0	NaN		
	+∞	+3π/4	+π/2	+π/2	+π/2	+π/2	+π/4	NaN		
	NaN	NaN	NaN	NaN	NaN	NaN	NaN	NaN		

Mnemonic	Opcode	Description
FPATAN	D9 F3	Compute arctan(ST(1)/ST(0)), store the result in ST(1), and pop the x87 register stack.

Related Instructions

FCOS, FPTAN, FSIN, FSINCOS

rFLAGS Affected

None

298 FPATAN

x87 Condition Code

x87 Condition Code	Value	Description			
CO	U				
	0	x87 stack underflow, if an x87 register stack fault was detected.			
C1	0	Result was rounded down, if a precision exception was detected.			
	1	Result was rounded up, if a precision exception was detected.			
C2	U				
C3	U				
A flag set to 1 or cleared to 0 is M (modified). Unaffected flags are blank. Undefined flags are U.					

Exception	Real	Virtual 8086	Protected	Cause of Exception
Device not available, #NM	Х	Х	Х	The emulate bit (EM) or the task switch bit (TS) of the control register (CRO) is set to 1.
x87 floating-point exception pending, #MF	Х	Х	Х	An unmasked x87 floating-point exception was pending.
	*	x87	Floating-Po	int Exception Generated, #MF
Invalid-operation exception (IE)	Х	Х	Х	A source operand was an SNaN value or an unsupported format.
Invalid-operation exception (IE) with stack fault (SF)	Х	Х	Х	An x87 stack underflow occurred.
Denormalized-oper- and exception (DE)	Х	Х	Х	A source operand was a denormal value.
Underflow exception (UE)	Х	Х	Х	A rounded result was too small to fit into the format of the destination operand.
Precision exception (PE)	Х	Х	Х	A result could not be represented exactly in the destination format.

FPREM

Floating-Point Partial Remainder

Computes the exact remainder obtained by dividing the value in ST(0) by that in ST(1), and stores the result in ST(0). It computes the remainder by an iterative subtract-and-shift long division algorithm in which one quotient bit is calculated in each iteration.

If the exponent difference between ST(0) and ST(1) is less than 64, the instruction computes all integer bits of the quotient, guaranteeing that the remainder is less in magnitude than the divisor in ST(1). If the exponent difference is equal to or greater than 64, it computes only the subset of integer quotient bits numbering between 32 and 63, returns a partial remainder, and sets the C2 condition code bit to 1.

FPREM is supported for software that was written for early x87 coprocessors. Unlike the FPREM1 instruction, FPREM does not compute the partial remainder as specified in IEEE Standard 754.

MnemonicOpcodeDescriptionFPREMD9 F8Compute the remainder of the division of ST(0) by ST(1) and store the result in ST(0).

```
ExpDiff = Exponent(ST(0)) - Exponent(ST(1)
IF (ExpDiff < 0)
{
    SW.C2 = 0
    {SW.C0, SW.C3, SW.C1} = 0
}
ELSIF (ExpDiff < 64)
{
    Quotient = Floor(ST(0)/ST(1))
    ST(0) = ST(0) - (ST(1) * Quotient)
    SW.C2 = 0
    {SW.C0, SW.C3, SW.C1} = Quotient mod 8
}
ELSE
{
    N = 32 + (ExpDiff mod 32)
    Quotient = Floor ((ST(0)/ST(1))/2^(ExpDiff-N))
    ST(0) = ST(0) - (ST(1) * Quotient * 2^(ExpDiff-N))
    SW.C2 = 1
    {SW.C0, SW.C3, SW.C1} = 0
}</pre>
```

300 FPREM

Related Instructions

FPREM1, FABS, FRNDINT, FXTRACT, FCHS

rFLAGS Affected

None

x87 Condition Code

x87 Condition Code	Value	Description			
CO	М	Set equal to the value of bit 2 of the quotient.			
C1	0	x87 stack underflow, if an x87 register stack fault was detected.			
Ci	М	Set equal to the value of bit 0 of the quotient, if there was no fault.			
	0	FPREM generated the partial remainder.			
C2	1	The source operands differed by more than a factor of 2 ⁶⁴ , so the result is incomplete.			
C3	М	Set equal to the value of bit 1 of the quotient.			
A flag set to 1 or cleared to 0 is M (modified). Unaffected flags are blank. Undefined flags are U.					

Exception	Real	Virtual 8086	Protected	Cause of Exception
Device not available, #NM	Х	Х	Х	The emulate bit (EM) or the task switch bit (TS) of the control register (CRO) is set to 1.
x87 floating-point exception pending, #MF	Х	Х	Х	An unmasked x87 floating-point exception was pending.
	•	x87	Floating-Po	int Exception Generated, #MF
Invalid-operation exception (IE)	Х	Х	Х	A source operand was an SNaN value or an unsupported format.
(-2)	Х	Х	Х	ST(0) was ±infinity.
	Х	Х	Х	ST(0) and ST(1) were both ±zero.
Invalid-operation exception (IE) with stack fault (SF)	Х	Х	Х	An x87 stack underflow occurred.

Exception	Real	Virtual 8086	Protected	Cause of Exception
Zero-divide exception (ZE)	Х	Х	Х	ST(1) was ±zero and ST(0) was not ±zero or ±infinity.
Denormalized-oper- and exception (DE)	Х	Х	Х	A source operand was a denormal value.
Underflow exception (UE)	Х	Х	Х	A rounded result was too small to fit into the format of the destination operand.

302 FPREM

FPREM1

Floating-Point Partial Remainder

Computes the IEEE Standard 754 remainder obtained by dividing the value in ST(0) by that in ST(1), and stores the result in ST(0). Unlike FPREM, it rounds the integer quotient to the nearest even integer and returns the remainder corresponding to the back multiply of the rounded quotient.

If the exponent difference between ST(0) and ST(1) is less than 64, the instruction computes all integer as well as additional fractional bits of the quotient to do the rounding. The remainder returned is a complete remainder and is less than or equal to one half of the magnitude of the divisor. If the exponent difference is equal to or greater than 64, it computes only the subset of integer quotient bits numbering between 32 and 63, returns the partial remainder, and sets the C2 condition code bit to 1.

Rounding control has no effect. FPREM1 results are exact.

Mnemonic	Opcode	Description
FPREM1	D9 F5	Compute the IEEE standard 754 remainder of the division of ST(0) by ST(1) and store the result in ST(0).

Action

```
ExpDiff = Exponent(ST(0)) - Exponent(ST(1))
IF (ExpDiff < 0)</pre>
   SW.C2 = 0
   \{SW.CO, SW.C3, SW.C1\} = 0
ELSIF (ExpDiff < 64)
   Quotient = Integer obtained by rounding (ST(0)/ST(1))
          to nearest even integer
   ST(0) = ST(0) - (ST(1) * Quotient)
   \{SW.CO. SW.C3. SW.C1\} = Ouotient mod 8
ELSE
   N = 32 + (ExpDiff mod 32)
   Quotient = Floor ((ST(0)/ST(1))/2^{(ExpDiff-N)})
   ST(0) = ST(0) - (ST(1) * Ouotient * 2^(ExpDiff-N))
   SW.C2 = 1
   \{SW.CO, SW.C3, SW.C1\} = 0
}
```

FPREM1 303

Related Instructions

FPREM, FABS, FRNDINT, FXTRACT, FCHS

rFLAGS Affected

None

x87 Condition Code

x87 Condition Code	Value	Description	
CO	М	Set equal to the value of bit 2 of the quotient.	
C1	0	x87 stack underflow, if an x87 register stack fault was detected.	
Ci	М	Set equal to the value of the bit 0 of the quotient, if there was no fault.	
	0	FPREM1 generated the partial remainder.	
C2	1	The source operands differed by more than a factor of 2 ⁶⁴ , so the result is incomplete.	
C3	M Set equal to the value of bit 1 of the quotient.		
A flag set to 1 or cleared to 0 is M (modified). Unaffected flags are blank. Undefined flags are U.			

Exceptions

Exception	Real	Virtual 8086	Protected	Cause of Exception
Device not available, #NM	Х	Х	Х	The emulate bit (EM) or the task switch bit (TS) of the control register (CR0) is set to 1.
x87 floating-point exception pending, #MF	Х	Х	Х	An unmasked x87 floating-point exception was pending.
	•	x87	Floating-Poi	nt Exception Generated, #MF
Invalid-operation exception (IE)	Х	Х	Х	A source operand was an SNaN value or an unsupported format.
(-2)	X	Х	Х	ST(0) was ±infinity.
	Х	Х	Х	ST(0) and ST(1) were both ±zero.
Invalid-operation exception (IE) with stack fault (SF)	Х	Х	Х	An x87 stack underflow occurred.

304 FPREM1

Exception	Real	Virtual 8086	Protected	Cause of Exception
Zero-divide exception (ZE)	Х	Х	Х	ST(1) was ±0 and ST(0) was not ±zero or ±infinity.
Denormalized-oper- and exception (DE)	Х	Х	Х	A source operand was a denormal value.
Underflow exception (UE)	Х	Х	Х	A rounded result was too small to fit into the format of the destination operand.

FPTAN

Floating-Point Partial Tangent

Computes the tangent of the radian value in ST(0), stores the result in ST(0), and pushes a value of 1.0 onto the x87 register stack.

The source value must be between -2^{63} and $+2^{63}$ radians. To convert a source value outside of this range to an equivalent acceptable value, use the FPREM instruction to divide the value with a divisor of 2π . If the source value lies outside the specified range, the instruction sets the C2 bit of the x87 status word to 1 and does not change the value in ST(0).

Mnemonic	Opcode	Description
FPTAN	D9 F2	Replace ST(0) with the tangent of ST(0), then push 1.0 onto the x87 register stack.

Related Instructions

FCOS, FPATAN, FSIN, FSINCOS

rFLAGS Affected

None

x87 Condition Code

x87 Condition Code	Value	Description	
C0	U		
	0	x87 stack underflow, if an x87 register stack fault was detected.	
C1	1	x87 stack overflow, if an x87 register stack fault was detected.	
Ci	0	Result was rounded down, if a precision exception was detected.	
	1	Result was rounded up, if a precision exception was detected.	
C2	0	Source operand was in range.	
CZ	1	Source operand was out of range.	
C3	U		
A flag set to 1 or cleared to 0 is M (modified). Unaffected flags are blank. Undefined flags are U.			

306 FPTAN

Exception	Real	Virtual 8086	Protected	Cause of Exception
Device not available, #NM	Х	Х	Х	The emulate bit (EM) or the task switch bit (TS) of the control register (CRO) is set to 1.
x87 floating-point exception pending, #MF	Х	Х	X	An unmasked x87 floating-point exception was pending.
	ч	x87	Floating-Po	int Exception Generated, #MF
Invalid-operation exception (IE)	Х	Х	Х	A source operand was an SNaN value or an unsupported format.
	Х	Χ	Х	A source operand was ±infinity.
Invalid-operation exception (IE) with	Х	Х	Х	An x87 stack underflow occurred.
stack fault (SF)	X	Х	Х	An x87 stack overflow occurred.
Denormalized-oper- and exception (DE)	Х	Х	Х	A source operand was a denormal value.
Underflow exception (UE)	Х	Х	Х	A rounded result was too small to fit into the format of the destination operand.
Precision exception (PE)	Х	Х	Х	A result could not be represented exactly in the destination format.

FRNDINT

Floating-Point Round to Integer

Rounds the value in ST(0) to an integer, depending on the setting of the rounding control (RC) field of the x87 control word, and stores the result in ST(0).

If the initial value in ST(0) is ∞ , the instruction does not change ST(0). If the value in ST(0) is not an integer, it sets the precision exception (PE) bit of the x87 status word to 1.

Mnemonic	Opcode	Description
FRNDINT	D9 FC	Round the contents of ST(0) to an integer.

Related Instructions

FABS, FPREM, FXTRACT, FCHS

rFLAGS Affected

None

x87 Condition Code

x87 Condition Code	Value	Description		
CO	U			
	0	x87 stack underflow, if an x87 register stack fault was detected.		
C1	0	Result was rounded down, if a precision exception was detected.		
	1	Result was rounded up, if a precision exception was detected.		
C2	U			
C3	U			
A flag set to 1 or cleared to 0 is M (modified). Unaffected flags are blank. Undefined flags are U.				

308 FRNDINT

Exceptions

Exception	Real	Virtual 8086	Protected	Cause of Exception		
Device not available, #NM	Х	Х	Х	The emulate bit (EM) or the task switch bit (TS) of the control register (CR0) is set to 1.		
x87 floating-point exception pending, #MF	Х	Х	Х	An unmasked x87 floating-point exception was pending.		
	x87 Floating-Point Exception Generated, #MF					
Invalid-operation exception (IE)	Х	Х	Х	A source operand was an SNaN value or an unsupported format.		
Invalid-operation exception (IE) with stack fault (SF)	Х	Х	Х	An x87 stack underflow occurred.		
Denormalized-oper- and exception (DE)	Х	Х	Х	A source operand was a denormal value.		
Precision exception (PE)	Х	Х	Х	The source operand was not an integral value.		

FRNDINT 309

FRSTOR

Floating-Point Restore x87 and MMX™ State

Restores the complete x87 state from memory starting at the specified address, as stored by a previous call to FNSAVE. The x87 state occupies 94 or 108 bytes of memory depending on whether the processor is operating in real or protected mode and whether the operand-size attribute is 16-bit or 32-bit. Because the MMX registers are mapped onto the low 64 bits of the x87 floating-point registers, this operation also restores the MMX state.

If FRSTOR results in set exception flags in the loaded x87 status word register, and these exceptions are unmasked in the x87 control word register, a floating-point exception occurs when the next floating-point instruction is executed (except for the no-wait floating-point instructions).

To avoid generating exceptions when loading a new environment, use the FCLEX or FNCLEX instruction to clear the exception flags in the x87 status word before storing that environment.

For details about the memory image restored by FRSTOR, see "Media and x87 Processor State" in volume 2.

Mnemonic	Opcode	Description
FRSTOR mem94/108env	DD /4	Load the x87 state from mem94/108env.

Related Instructions

FSAVE, FNSAVE, FXSAVE, FXRSTOR

rFLAGS Affected

None

x87 Condition Code

x87 Condition Code	Value	Description		
C0	M	Loaded from memory.		
A flag set to 1 or cleared to 0 is M (modified). Unaffected flags are blank. Undefined flags are U.				

310 FRSTOR

x87 Condition Code	Value	Description
C1	М	Loaded from memory.
C2	М	Loaded from memory.
C3	М	Loaded from memory.
A floorable 1 and around to 0 is Marco 155 A. Har floorable floorable like 155 and floorable		

A flag set to 1 or cleared to 0 is M (modified). Unaffected flags are blank. Undefined flags are U.

Exception	Real	Virtual 8086	Protected	Cause of Exception
Device not available, #NM	Х	Х	Х	The emulate bit (EM) or the task switch bit (TS) of the control register (CRO) was set to 1.
Stack, #SS	Х	Х	Х	A memory address exceeded the stack segment limit or was non-canonical.
General protection, #GP	Х	Х	Х	A memory address exceeded a data segment limit or was non-canonical.
			Х	A null data segment was used to reference memory.
Page fault, #PF		Χ	Х	A page fault resulted from the execution of the instruction.
Alignment check, #AC		Х	Х	An unaligned memory reference was performed while alignment checking was enabled.
x87 floating-point exception pending, #MF	Х	Х	Х	An unmasked x87 floating-point exception was pending.

FSAVE Floating-Point Save x87 and MMX™ State (FNSAVE)

Stores the complete x87 state to memory starting at the specified address and reinitializes the x87 state. The x87 state requires 94 or 108 bytes of memory, depending upon whether the processor is operating in real or protected mode and whether the operand-size attribute is 16-bit or 32-bit. Because the MMX registers are mapped onto the low 64 bits of the x87 floating-point registers, this operation also saves the MMX state. For details about the memory image saved by FNSAVE, see "Media and x87 Processor State" in volume 2.

The FNSAVE instruction does not wait for pending unmasked x87 floating-point exceptions to be processed.

Assemblers usually provide an FSAVE macro that expands into the instruction sequence

WAIT ; Opcode 9B FNSAVE destination ; Opcode DD /6

The WAIT (9Bh) instruction checks for pending x87 exceptions and calls an exception handler, if necessary. The FNSAVE instruction then stores the x87 state to the specified destination.

Mnemonic	Opcode	Description
FSAVE mem94/108env	9B DD /6	Copy the x87 state to <i>mem94/108env</i> after checking for pending floating-point exceptions, then reinitialize the x87 state.
FNSAVE mem94/108env	DD /6	Copy the x87 state to <i>mem94/108env</i> without checking for pending floating-point exceptions, then reinitialize the x87 state.

Related Instructions

FRSTOR, FXSAVE, FXRSTOR

rFLAGS Affected

None

x87 Condition Code

x87 Condition Code	Value	Description
CO	0	
C 1	0	
C2	0	
C3	0	

Exception	Real	Virtual 8086	Protected	Cause of Exception
Device not available, #NM	Х	Х	Х	The emulate bit (EM) or the task switch bit (TS) of the control register (CR0) was set to 1.
Stack, #SS	Х	Х	Х	A memory address exceeded the stack segment limit or was non-canonical.
General protection, #GP	Х	Х	Х	A memory address exceeded a data segment limit or was non-canonical.
			X	The destination operand was in a nonwritable segment.
			Х	A null data segment was used to reference memory.
Page fault, #PF		Х	Х	A page fault resulted from the execution of the instruction.
Alignment check, #AC		Х	Х	An unaligned memory reference was performed while alignment checking was enabled.

FSCALE

Floating-Point Scale

Multiplies the floating-point value in ST(0) by 2 to the power of the integer portion of the floating-point value in ST(1).

This instruction provides an efficient method of multiplying (or dividing) by integral powers of 2 because, typically, it simply adds the integer value to the exponent of the value in ST(0), leaving the significand unaffected. However, if the value in ST(0) is a denormal value, the mantissa is also modified and the result may end up being a normalized number. Likewise, if overflow or underflow results from a scale operation, the mantissa of the resulting value will be different from that of the source.

The FSCALE instruction performs the reverse operation to that of the FXTRACT instruction.

Mnemonic	Opcode	Description
FSCALE	D9 FD	Replace ST(0) with ST(0) * $2^{\text{rndint}(ST(1))}$

Related Instructions

FSQRT, FPREM, FPREM1, FRNDINT, FXTRACT, FABS, FCHS

rFLAGS Affected

None

x87 Condition Code

x87 Condition Code	Value	Description	
CO	U	Undefined.	
	0	x87 stack underflow, if an x87 register stack fault was detected.	
C1	0	Result was rounded down, if a precision exception was detected.	
	1	Result was rounded up, if a precision exception was detected.	
C2	U	Undefined.	
C3	U	Undefined	
A flag set to 1 or cleared to 0 is M (modified). Unaffected flags are blank. Undefined flags are U.			

314 FSCALE

Exception	Real	Virtual 8086	Protected	Cause of Exception
Device not available, #NM	Х	Х	Х	The emulate bit (EM) or the task switch bit (TS) of the control register (CRO) is set to 1.
x87 floating-point exception pending, #MF	Х	Х	Х	An unmasked x87 floating-point exception was pending.
	- I	x87 l	Floating-Poi	nt Exception Generated, #MF
Invalid-operation exception (IE)	Х	Х	Х	A source operand was an SNaN value or an unsupported format.
Invalid-operation exception (IE) with stack fault (SF)	Х	Х	Х	An x87 stack underflow occurred.
Denormalized-oper- and exception (DE)	Х	Х	Х	A source operand was a denormal value.
Overflow exception (OE)	Х	Х	Х	A rounded result was too large to fit into the format of the destination operand.
Underflow exception (UE)	Х	Х	Х	A rounded result was too small to fit into the format of the destination operand.
Precision exception (PE)	Х	Х	Х	A result could not be represented exactly in the destination format.

FSIN

Floating-Point Sine

Computes the sine of the radian value in ST(0) and stores the result in ST(0).

The source value must be in the range -2^{63} to $+2^{63}$ radians. If the value lies outside this range, the instruction sets the C2 bit in the x87 status word to 1 and does not change the value in ST(0). To convert a source value outside the range -2^{63} and $+2^{63}$ to an equivalent acceptable value, use the FPREM instruction to divide it by 2π .

Mnemonic	Opcode	Description
FSIN	D9 FE	Replace ST(0) with the sine of ST(0).

Related Instructions

FCOS, FPATAN, FPTAN, FSINCOS

rFLAGS Affected

None

x87 Condition Code

x87 Condition Code		Description	
CO	U		
	0	x87 stack underflow, if an x87 register stack fault was detected.	
C 1	0	Result was rounded down, if a precision exception was detected.	
	1	Result was rounded up, if a precision exception was detected.	
C2	0	Source operand was in range.	
C2	1	Source operand was out of range.	
C3	U		
A flag set to 1 or cleared to 0 is M (modified). Unaffected flags are blank. Undefined flags are U.			

316 FSIN

Exception	Real	Virtual 8086	Protected	Cause of Exception
Device not available, #NM	X	X	X	The emulate bit (EM) or the task switch bit (TS) of the control register (CR0) was set to 1.
x87 floating-point exception pending, #MF	Х	Х	Х	An unmasked x87 floating-point exception was pending.
		x87	Floating-Poi	nt Exception Generated, #MF
Invalid-operation exception (IE)	Х	Х	Х	A source operand was an SNaN value or an unsupported format.
	Χ	Х	Х	A source operand was ±infinity.
Invalid-operation exception (IE) with stack fault (SF)	Х	Х	Х	An x87 stack underflow occurred.
Denormalized-oper- and exception (DE)	Х	Х	Х	A source operand was a denormal value.
Precision exception (PE)	Х	Х	Х	A result could not be represented exactly in the destination format.

FSINCOS

Floating-Point Sine and Cosine

Computes the sine and cosine of the value in ST(0), stores the sine in ST(0), and pushes the cosine onto the x87 register stack. The source value must be in the range -2^{63} to $+2^{63}$ radians.

If the source operand is outside this range, the instruction sets the C2 bit in the x87 status word to 1 and does not change the value in ST(0). To convert a source value outside the range -2^{63} and $+2^{63}$ to an equivalent acceptable value, use the FPREM instruction to divide it by 2π .

Mnemonic	Opcode	Description
FSINCOS	D9 FB	Replace ST(0) with the sine of ST(0), then push the cosine of ST(0) onto the x87 register stack.

Related Instructions

FCOS, FPATAN, FPTAN, FSIN

rFLAGS Affected

None

x87 Condition Code

x87 Condition Code	Value	Description	
CO	U		
	0	x87 stack underflow, if an x87 register stack fault was detected.	
C1	1	x87 stack overflow, if an x87 register stack fault was detected.	
CI	0	Result was rounded down, if a precision exception was detected.	
	1	Result was rounded up, if a precision exception was detected.	
C2	0	Source operand was in range.	
C2	1	Source operand was out of range.	
C3	U		
A flag set to 1 or cleared to 0 is M (modified). Unaffected flags are blank. Undefined flags are U.			

318 FSINCOS

Exceptions

Exception	Real	Virtual 8086	Protected	Cause of Exception
Device not available, #NM	Х	Х	Х	The emulate bit (EM) or the task switch bit (TS) of the control register (CRO) was set to 1.
x87 floating-point exception pending, #MF	Х	Х	Х	An unmasked x87 floating-point exception was pending.
	1	x87	Floating-Po	int Exception Generated, #MF
Invalid-operation exception (IE)	Х	Х	Х	A source operand was an SNaN value or an unsupported format.
	X	Х	Х	A source operand was ±infinity.
Invalid-operation exception (IE) with	Х	Х	Х	An x87 stack underflow occurred.
stack fault (SF)	X	Х	Х	An x87 stack overflow occurred.
Denormalized-oper- and exception (DE)	Х	Х	Х	A source operand was a denormal value.
Underflow exception (UE)	Х	Х	Х	A rounded result was too small to fit into the format of the destination operand.
Precision exception (PE)	Х	Х	Х	A result could not be represented exactly in the destination format.

FSINCOS 319

FSQRT

Floating-Point Square Root

Computes the square root of the value in ST(0) and stores the result in ST(0). Taking the square root of +infinity returns +infinity.

Mnemonic	Opcode	Description
FSQRT	D9 FA	Replace $ST(0)$ with the square root of $ST(0)$.

Related Instructions

FSCALE, FPREM, FPREM1, FRNDINT, FXTRACT, FABS, FCHS

rFLAGS Affected

None

x87 Condition Code

x87 Condition Code	Value	Description		
CO	U			
	0	x87 stack underflow, if an x87 register stack fault was detected.		
C 1	0	Result was rounded down, if a precision exception was detected.		
	1	Result was rounded up, if a precision exception was detected.		
C2	U			
C3	U			
A flag set to 1 or cleared to 0 is M (modified). Unaffected flags are blank. Undefined flags are U.				

Exceptions

Exception	Real	Virtual 8086	Protected	Cause of Exception
Device not available, #NM	Х	Х	Х	The emulate bit (EM) or the task switch bit (TS) of the control register (CR0) was set to 1.
x87 floating-point exception pending, #MF	Х	Х	Х	An unmasked x87 floating-point exception was pending.

320 FSQRT

Exception	Real	Virtual 8086	Protected	Cause of Exception
		x87	Floating-Poi	nt Exception Generated, #MF
Invalid-operation exception (IE)	Х	Х	Х	A source operand was an SNaN value or an unsupported format.
	Х	Х	Х	A source operand was a negative value (not including -zero).
Invalid-operation exception (IE) with stack fault (SF)	Х	Х	Х	An x87 stack underflow occurred.
Denormalized-oper- and exception (DE)	Х	Х	Х	A source operand was a denormal value.
Precision exception (PE)	Х	Х	Х	A result could not be represented exactly in the destination format.

FST FSTP

Floating-Point Store Stack Top

Copies the value in ST(0) to the specified floating-point register or memory location.

The FSTP instruction pops the x87 stack after copying the value. The instruction FSTP ST(0) is the same as popping the stack with no data transfer.

If the specified destination is a single-precision or double-precision memory location, the instruction converts the value to the appropriate precision format. It does this by truncating the significand of the source value to the width of the memory location and rounding as specified by the rounding mode determined by the RC field of the x87 control word. It also converts the exponent to the width and bias of the destination format.

If the value is too large for the destination format, the instruction sets the overflow exception (OE) bit of the x87 status word. Then, if the overflow exception is unmasked (OM bit cleared to 0 in the x87 control word), the instruction does not perform the store.

If the value is a denormal value, the instruction sets the underflow exception (UE) bit in the x87 status word.

If the value is ± 0 , $\pm \infty$, or a NaN, the instruction truncates the least significant bits of the significand and exponent to fit the destination location.

Mnemonic	Opcode	Description
FST ST(i)	DD D0+i	Copy the contents of $ST(0)$ to $ST(i)$.
FST mem32real	D9/2	Copy the contents of ST(0) to mem32real.
FST mem64real	DD /2	Copy the contents of ST(0) to mem64real.
FSTP ST(i)	DD D8+i	Copy the contents of $ST(0)$ to $ST(i)$ and pop the x87 register stack.
FSTP mem32real	D9 /3	Copy the contents of ST(0) to <i>mem32real</i> and pop the x87 register stack
FSTP mem64real	DD /3	Copy the contents of ST(0) to <i>mem64real</i> and pop the x87 register stack.
FSTP mem80real	DB /7	Copy the contents of ST(0) to <i>mem80real</i> and pop the x87 register stack.

322 FST

Related Instructions

FFREE, FLD, FILD, FIST, FISTP, FBLD, FBSTP

rFLAGS Affected

None

x87 Condition Code

x87 Condition Code	Value	Description		
CO	U			
	0	x87 stack underflow, if an x87 register stack fault was detected.		
CI	1	x87 stack overflow, if an x87 register stack fault was detected.		
C1	0	Result was rounded down, if a precision exception was detected.		
	1	Result was rounded up, if a precision exception was detected.		
C2	U			
C3	U			
A flag set to 1 or cleared to 0 is M (modified). Unaffected flags are blank. Undefined flags are U.				

Exception	Real	Virtual 8086	Protected	Cause of Exception
Device not available, #NM	Х	Х	Х	The emulate bit (EM) or the task switch bit (TS) of the control register (CR0) was set to 1.
Stack, #SS	Х	Х	Х	A memory address exceeded the stack segment limit or was non-canonical.
General protection, #GP	Х	Х	Х	A memory address exceeded a data segment limit or was non-canonical.
			Х	The destination operand was in a nonwritable segment.
			Х	A null data segment was used to reference memory.
Page fault, #PF		Х	Х	A page fault resulted from the execution of the instruction.
Alignment check, #AC		Х	Х	An unaligned memory reference was performed while alignment checking was enabled.
x87 floating-point exception pending, #MF	Х	Х	Х	An unmasked x87 floating-point exception was pending.

Exception	Real	Virtual 8086	Protected	Cause of Exception
		x87 Fl	oating-Poin	t Exception Generated, #MF
Invalid-operation exception (IE)	Х	Х	Х	A source operand was an SNaN value or an unsupported format.
Invalid-operation exception (IE) with	Х	Х	Х	An x87 stack underflow occurred.
stack fault (SF)	Х	X	X	An x87 stack overflow occurred.
Overflow exception (OE)	Х	Х	Х	A rounded result was too large to fit into the format of the destination operand.
Underflow exception (UE)	Х	Х	Х	A rounded result was too small to fit into the format of the destination operand.
Precision exception (PE)	Х	Х	Х	A result could not be represented exactly in the destination format.

324 FST

FSTCW (FNSTCW)

Floating-Point Store Control Word

Stores the x87 control word in the specified 2-byte memory location. The FNSTCW instruction does not check for possible floating-point exceptions before copying the image of the x87 status register.

Assemblers usually provide an FSTCW macro that expands into the instruction sequence:

WAIT ; Opcode 9B FNSTCW destination ; Opcode D9 /7

The WAIT (9Bh) instruction checks for pending x87 exception and calls an exception handler, if necessary. The FNSTCW instruction then stores the state of the x87 control register to the desired destination.

Mnemonic	Opcode	Description
FSTCW mem2env	9B D9 /7	Perform a WAIT (9B) to check for pending floating-point exceptions, then copy the x87 control word to <i>mem2env</i> .
FNSTCW mem2env	D9 /7	Copy the x87 control word to <i>mem2env</i> without checking for floating-point exceptions.

Related Instructions

FSTSW, FNSTSW, FSTENV, FNSTENV

rFLAGS Affected

None

x87 Condition Code

x87 Condition Code	Value	Description		
CO	U			
C1	U			
C2	U			
C3	U			
A flag set to 1 or cleared to 0 is M (modified). Unaffected flags are blank. Undefined flags are U.				

Exception	Real	Virtual 8086	Protected	Cause of Exception
Device not available, #NM	Х	Х	Х	The emulate bit (EM) or the task switch bit (TS) of the control register (CR0) was set to 1.
Stack, #SS	Х	Х	Х	A memory address exceeded the stack segment limit or was non-canonical.
General protection, #GP	Х	Х	Х	A memory address exceeded a data segment limit or was non-canonical.
			Х	The destination operand was in a nonwritable segment.
			Х	A null data segment was used to reference memory.
Page fault, #PF		Х	Х	A page fault resulted from the execution of the instruction.
Alignment check, #AC		Х	Х	An unaligned memory reference was performed while alignment checking was enabled.

FSTENV (FNSTENV)

Floating-Point Store x87 Environment

Stores the current x87 environment to memory starting at the specified address, and then masks all floating-point exceptions. The x87 environment consists of the x87 control, status, and tag word registers, the last non-control x87 instruction pointer, the last x87 data pointer, and the opcode of the last completed non-control x87 instruction.

The x87 environment requires a 14-byte or 28-byte area in memory, depending on whether the processor is operating in protected or real mode and whether the operand-size attribute is 16-bit or 32-bit. See "Media and x87 Processor State" in volume 2 for details on how this instruction stores the x87 environment in memory.

The FNSTENV instruction does not check for possible floating-point exceptions before storing the environment.

Assemblers usually provide an FSTENV macro that expands into the instruction sequence

WAIT ; Opcode 9B FNSTENV destination : Opcode D9 /6

The WAIT (9Bh) instruction checks for pending x87 exceptions and calls an exception handler if necessary. The FNSTENV instruction then stores the state of the x87 environment to the specified destination.

Exception handlers often use these instructions because they provide access to the x87 instruction and data pointers. An exception handler typically saves the environment on the stack. The instructions mask all floating-point exceptions after saving the environment to prevent those exceptions from interrupting the exception handler.

Mnemonic	Opcode	Description
FSTENV mem14/28env	9B D9 /6	Perform a WAIT (9B) to check for pending floating-point exceptions, then copy the x87 environment to <i>mem14/28env</i> and mask the floating-point exceptions.
FNSTENV mem14/28env	D9/6	Copy the x87 environment to <i>mem14/28env</i> without checking for pending floating-point exceptions, and mask the exceptions.

Related Instructions

FLDENV, FSTSW, FNSTSW, FSTCW, FNSTCW

rFLAGS Affected

None

x87 Condition Code

x87 Condition Code	Value	Description		
CO	U			
C1	U			
C2	U			
C3	U			
A flag set to 1 or cleared to 0 is M (modified). Unaffected flags are blank. Undefined flags are U.				

Exception	Real	Virtual 8086	Protected	Cause of Exception
Device not available, #NM	Х	Х	Х	The emulate bit (EM) or the task switch bit (TS) of the control register (CR0) was set to 1.
Stack, #SS	Х	Х	Х	A memory address exceeded the stack segment limit or was non-canonical.
General protection, #GP	Х	Х	Х	A memory address exceeded a data segment limit or was non-canonical.
			Х	The destination operand was in a nonwritable segment.
			Х	A null data segment was used to reference memory.
Page fault, #PF		Х	Х	A page fault resulted from the execution of the instruction.
Alignment check, #AC		Х	Х	An unaligned memory reference was performed while alignment checking was enabled.

FSTSW (FNSTSW)

Floating-Point Store x87 Status Word

Stores the current state of the x87 status word register in either the AX register or a specified two-byte memory location. The image of the status word placed in the AX register always reflects the result after the execution of the previous x87 instruction.

The AX form of the instruction is useful for performing conditional branching operations based on the values of x87 condition flags.

The FNSTSW instruction does not check for possible floating-point exceptions before storing the x87 status word.

Assemblers usually provide an FSTSW macro that expands into the instruction sequence:

WAIT ; Opcode 9B

FNSTSW destination : Opcode DD /7 or DF E0

The WAIT (9Bh) instruction checks for pending x87 exceptions and calls an exception handler if necessary. The FNSTSW instruction then stores the state of the x87 status register to the desired destination.

Mnemonic	Opcode	Description
FSTSW AX	9B DF E0	Perform a WAIT (9B) to check for pending floating-point exceptions, then copy the x87 status word to the AX register.
FSTSW mem2env	9B DD /7	Perform a WAIT (9B) to check for pending floating-point exceptions, then copy the x87 status word to <i>mem12byte</i> .
FNSTSW AX	DF E0	Copy the x87 status word to the AX register without checking for pending floating-point exceptions.
FNSTSW mem2env	DD /7	Copy the x87 status word to <i>mem12byte</i> without checking for pending floating-point exceptions.

Related Instructions

FSTCW, FNSTCW, FSTENV, FNSTENV

rFLAGS Affected

None

x87 Condition Code

x87 Condition Code	Value	Description		
CO	U			
C 1	U			
C2	U			
C3	U			
A flag set to 1 or cleared to 0 is M (modified). Unaffected flags are blank. Undefined flags are U.				

Exception	Real	Virtual 8086	Protected	Cause of Exception
Device not available, #NM	Х	Х	Х	The emulate bit (EM) or the task switch bit (TS) of the control register (CR0) was set to 1.
Stack, #SS	Х	Х	Х	A memory address exceeded the stack segment limit or was non-canonical.
General protection, #GP	Х	Х	Х	A memory address exceeded a data segment limit or was non-canonical.
			Х	The destination operand was in a nonwritable segment.
			Х	A null data segment was used to reference memory.
Page fault, #PF		Х	Х	A page fault resulted from the execution of the instruction.
Alignment check, #AC		Х	Х	An unaligned memory reference was performed while alignment checking was enabled.

FSUBP FSUBP FISUB

Floating-Point Subtract

Subtracts the value in a floating-point register or memory location from the value in a another register and stores the result in that register.

If no operands are specified, the instruction subtracts the value in ST(0) from that in ST(1) and stores the result in ST(1).

If one operand is specified, it subtracts a floating-point or integer value in memory from the contents of ST(0) and stores the result in ST(0).

If two operands are specified, it subtracts the value in ST(0) from the value in another floating-point register or vice versa.

The FSUBP instruction pops the x87 register stack after performing the subtraction.

The no-operand version of the instruction always pops the register stack. In some assemblers, the mnemonic for this instruction is FSUB rather than FSUBP.

The FISUB instruction converts a signed integer value to double-extended-precision format before performing the subtraction.

Mnemonic	Opcode	Description
FSUB ST(0),ST(i)	D8 E0+ <i>i</i>	Replace ST(0) with ST(0) – ST(i).
FSUB ST(i),ST(0)	DC E8+ <i>i</i>	Replace $ST(i)$ with $ST(i) - ST(0)$
FSUB mem32real	D8 /4	Replace ST(0) with ST(0) – mem32real.
FSUB mem64real	DC /4	Replace ST(0) with ST(0) – mem64real.
FSUBP	DE E9	Replace $ST(1)$ with $ST(1) - ST(0)$ and pop the x87 register stack.
FSUBP ST(i),ST(0)	DE E8+ <i>i</i>	Replace $ST(i)$ with $ST(i) - ST(0)$, and pop the x87 register stack.
FISUB mem 16int	DE /4	Replace ST(0) with ST(0) – mem16int.
FISUB mem32int	DA /4	Replace ST(0) with ST(0) – mem32int.

Related Instructions

FSUBRP, FISUBR, FSUBR

FSUBx 331

rFLAGS Affected

None

x87 Condition Code

x87 Condition Code	Value	Description			
CO	U				
	0	x87 stack underflow, if an x87 register stack fault was detected.			
C1	0	Result was rounded down, if a precision exception was detected.			
	1	Result was rounded up, if a precision exception was detected.			
C2	U				
C3	U				
A flag set to 1 or cleared to 0 is M (modified). Unaffected flags are blank. Undefined flags are U.					

Exceptions

		Virtual		
Exception	Real	8086	Protected	Cause of Exception
Device not available, #NM	Х	Х	X The emulate bit (EM) or the task switch bit (TS) of the control register (CR0) was set to 1.	
Stack, #SS	Х	Х	Х	A memory address exceeded the stack segment limit or was non-canonical.
General protection, #GP	Х	Х	X A memory address exceeded a data segment limit or w canonical.	
			Х	A null data segment was used to reference memory.
Page fault, #PF		Х	Х	A page fault resulted from the execution of the instruction.
Alignment check, #AC		Х	Х	An unaligned memory reference was performed while alignment checking was enabled.
x87 floating-point exception pending, #MF	Х	Х	Х	An unmasked x87 floating-point exception was pending.
		x87	Floating-Poi	int Exception Generated, #MF
Invalid-operation exception (IE)	Х	Х	Х	A source operand was an SNaN value or an unsupported format.
	X	Х	Х	+infinity was subtracted from +infinity.
	Χ	Х	Х	-infinity was subtracted from -infinity.

332 FSUBx

Exception	Real	Virtual 8086	Protected	Cause of Exception
Invalid-operation exception (IE) with stack fault (SF)	Х	Х	X	An x87 stack underflow occurred.
Denormalized-oper- and exception (DE)	Х	Х	Х	A source operand was a denormal value.
Overflow exception (OE)	Х	Х	Х	A rounded result was too large to fit into the format of the destination operand.
Underflow exception (UE)	Х	Х	Х	A rounded result was too small to fit into the format of the destination operand.
Precision exception (PE)	Х	Х	Х	A result could not be represented exactly in the destination format.

FSUBR FSUBRP FISUBR

Floating-Point Subtract Reverse

Subtracts the value in a floating-point register from the value in another register or a memory location, and stores the result in the first specified register. Values in memory can be in single-precision or double-precision floating-point, word integer, or short integer format.

If one operand is specified, the instruction subtracts the value in ST(0) from the value in memory and stores the result in ST(0).

If two operands are specified, it subtracts the value in ST(0) from the value in another floating-point register or vice versa.

The FSUBRP instruction pops the x87 register stack after performing the subtraction.

The no-operand version of the instruction always pops the register stack. In some assemblers, the mnemonic for this instruction is FSUBR rather than FSUBRP.

The FISUBR instruction converts a signed integer operand to double-extended-precision format before performing the subtraction.

The FSUBR instructions perform the reverse operations of the FSUB instructions.

Mnemonic	Opcode	Description
FSUBR ST(0),ST(i)	D8 E8+ <i>i</i>	Replace ST(0) with ST(i) - ST(0).
FSUBR ST(i),ST(0)	DC E0+ <i>i</i>	Replace ST(i) with ST(0) - ST(i)
FSUBR mem32real	D8/5	Replace ST(0) with mem32real - ST(0).
FSUBR mem64real	DC /5	Replace ST(0) with mem64real - ST(0).
FSUBRP	DE E1	Replace $ST(1)$ with $ST(0)$ - $ST(1)$ and pop x87 stack.
FSUBRP ST(i),ST(0)	DE E0+ <i>i</i>	Replace $ST(i)$ with $ST(0)$ - $ST(i)$ and pop x87 stack.
FISUBR mem 16int	DE/5	Replace ST(0) with mem16int - ST(0).
FISUBR mem32int	DA /5	Replace ST(0) with mem32int - ST(0).

334 FSUBRx

Related Instructions

FSUB, FSUBP, FISUB

rFLAGS Affected

None

x87 Condition Code

x87 Condition Code	Value	Description			
CO	U				
	0	x87 stack underflow, if an x87 register stack fault was detected.			
C1	0	Result was rounded down, if a precision exception was detected.			
	1	Result was rounded up, if a precision exception was detected.			
C2	U				
C3	U				
A flag set to 1 or cleared to 0 is M (modified). Unaffected flags are blank. Undefined flags are U.					

Exception	Real	Virtual 8086	Protected	Cause of Exception
Device not available, #NM	Х	Х	Х	The emulate bit (EM) or the task switch bit (TS) of the control register (CR0) is set to 1.
Stack, #SS	Х	Х	Х	A memory address exceeded the stack segment limit or was non-canonical.
General protection, #GP	Х	Х	Х	A memory address exceeded a data segment limit or was non-canonical.
			Х	A null data segment was used to reference memory.
Page fault, #PF		Х	Х	A page fault resulted from the execution of the instruction.
Alignment check, #AC		Х	Х	An unaligned memory reference was performed while alignment checking was enabled.
x87 floating-point exception pending, #MF	Х	Х	Х	An unmasked x87 floating-point exception was pending.

Exception	Real	Virtual 8086	Protected	Cause of Exception
		x87 F	loating-Poir	nt Exception Generated, #MF
Invalid-operation exception (IE)	Х	Х	Х	A source operand was an SNaN value or an unsupported format.
. , ,	Х	Х	Х	+infinity was subtracted from +infinity.
	Χ	Х	Х	-infinity was subtracted from -infinity.
Invalid-operation exception (IE) with stack fault (SF)	Х	Х	Х	An x87 stack underflow occurred.
Denormalized-oper- and exception (DE)	Х	Х	Х	A source operand was a denormal value.
Overflow exception (OE)	Х	Х	Х	A rounded result was too large to fit into the format of the destination operand.
Underflow exception (UE)	Х	Х	Х	A rounded result was too small to fit into the format of the destination operand.
Precision exception (PE)	Х	Х	Х	A result could not be represented exactly in the destination format.

336 FSUBRx

FTST

Floating-Point Test with Zero

Compares the value in ST(0) with 0.0, and sets the condition code flags in the x87 status word as shown in the x87 Condition Code table below. The instruction ignores the sign distinction between -0.0 and +0.0.

Mnemonic	Opcode	Description
FTST	D9 E4	Compare ST(0) to 0.0.

Related Instructions

FCOM, FCOMP, FCOMP, FCOMI, FCOMIP, FICOM, FICOMP, FUCOMIP, FUCOMP, FUCOMP, FUCOMP, FXAM

rFLAGS Affected

None

x87 Condition Code

C 3	C 2	C1	CO	Compare Result
0	0	0	0	ST(0) > 0.0
0	0	0	1	ST(0) < 0.0
1	0	0	0	ST(0) = 0.0
1	1	0	1	ST(0) was unordered

Exception	Real	Virtual 8086	Protected	Cause of Exception
Device not available, #NM	Х	Х	Х	The emulate bit (EM) or the task switch bit (TS) of the control register (CRO) was set to 1.
x87 floating-point exception pending, #MF	Х	Х	Х	An unmasked x87 floating-point exception was pending.
		x87 F	loating-Poin	t Exception Generated, #MF
Invalid-operation exception (IE)	Х	Х	Х	A source operand was a SNaN value, a QNaN value, or an unsupported format
Invalid-operation exception (IE) with stack fault (SF)	Х	Х	Х	An x87 stack underflow occurred.
Denormalized-oper- and exception (DE)	Х	Х	Х	A source operand was a denormal value.

338 FTST

FUCOMP FUCOMPP

Floating-Point Unordered Compare

Compares the value in ST(0) to the value in another x87 register, and sets the condition codes in the x87 status word as shown in the x87 Condition Code table below.

If no source operand is specified, the instruction compares the value in ST(0) to that in ST(1).

After making the comparison, the FUCOMP instruction pops the x87 stack register and the FUCOMPP instruction pops the x87 stack register twice.

The instruction carries out the same comparison operation as the FCOM instructions, but sets the invalid-operation exception (IE) bit in the x87 status word to 1 when either or both operands are an SNaN or are in an unsupported format. If either or both operands is a QNaN, it sets the condition code flags to unordered, but does not set the IE bit. The FCOM instructions, on the other hand, raise an IE exception when either or both of the operands are a NaN value or are in an unsupported format.

Mnemonic	Opcode	Description
FUCOM	DD E1	Compare ST(0) to ST(1) and set condition code flags to reflect the results of the comparison.
FUCOM ST(i)	DD E0+ <i>i</i>	Compare ST(0) to ST(i) and set condition code flags to reflect the results of the comparison.
FUCOMP	DD E9	Compare ST(0) to ST(1), set condition code flags to reflect the results of the comparison, and pop the x87 register stack.
FUCOMP ST(i)	DD E8+ <i>i</i>	Compare ST(0) to ST(i), set condition code flags to reflect the results of the comparison, and pop the x87 register stack.
FUCOMPP	DA E9	Compare ST(0) to ST(1), set condition code flags to reflect the results of the comparison, and pop the x87 register stack twice.

Related Instructions

FCOM, FCOMPP, FCOMI, FCOMIP, FICOM, FICOMP, FTST, FUCOMI, FUCOMIP, FXAM

rFLAGS Affected

None

x87 Condition Code

C 3	C 2	C1	Co	Compare Result
0	0	0	0	ST(0) > source
0	0	0	1	ST(0) < source
1	0	0	0	ST(0) = source
1	1	0	1	Operands were unordered

Exceptions

Exception	Real	Virtual 8086	Protected	Cause of Exception
Device not available, #NM	Х	Х	Х	The emulate bit (EM) or the task switch bit (TS) of the control register (CRO) was set to 1.
x87 floating-point exception pending, #MF	Х	Х	Х	An unmasked x87 floating-point exception was pending.
		x87	Floating-Po	int Exception Generated, #MF
Invalid-operation exception (IE)	Х	Х	Х	A source operand was an SNaN value or an unsupported format.
Invalid-operation exception (IE) with stack fault (SF)	Х	Х	Х	An x87 stack underflow occurred.
Denormalized-oper- and exception (DE)	Х	Х	Х	A source operand was a denormal value.

340 FUCOMx

FUCOMI FUCOMIP

Floating-Point Unordered Compare and Set Eflags

Compares the contents of ST(0) with the contents of another floating-point register, and sets the zero flag (ZF), parity flag (PF), and carry flag (CF) as shown in the rFLAGS Affected table below.

Unlike FCOMI and FCOMIP, the FUCOMI and FUCOMIP instructions do not set the invalid-operation exception (IE) bit in the x87 status word for QNaNs.

After completing the comparison, FUCOMIP pops the x87 register stack.

Mnemonic	Opcode	Description
FUCOMI ST(0),ST(i)	DB E8+ <i>i</i>	Compare $ST(0)$ to $ST(i)$ and set eflags to reflect the result of the comparison.
FUCOMIP ST(0),ST(i)	DF E8+ <i>i</i>	Compare ST(0) to ST(i), set eflags to reflect the result of the comparison, and pop the x87 register stack.

Related Instructions

FCOM, FCOMPP, FCOMI, FCOMIP, FICOM, FICOMP, FTST, FUCOM, FUCOMP, FUCOMPP, FXAM

FUCOMIX 341

rFLAGS Affected

ZF	PF	CF	Compare Result
0	0	0	ST(0) > source
0	0	1	ST(0) < source
1	0	0	ST(0) = source
1	1	1	Operands were unordered

x87 Condition Code

Value	Description
0	
	Value 0

A flag set to 1 or cleared to 0 is M (modified). Unaffected flags are blank. Undefined flags are U.

Exceptions

Exception	Real	Virtual 8086	Protected	Cause of Exception
Device not available, #NM	Х	Х	Х	The emulate bit (EM) or the task switch bit (TS) of the control register (CR0) is set to 1.
x87 floating-point exception pending, #MF	Х	Х	Х	An unmasked x87 floating-point exception was pending.
		x87	Floating-Poi	nt Exception Generated, #MF
Invalid-operation exception (IE)	Х	Х	Х	A source operand was an SNaN value or an unsupported format.
Invalid-operation exception (IE) with stack fault (SF)	Х	Х	Х	An x87 stack underflow occurred.
Denormalized-oper- and exception (DE)	Х	Х	Х	A source operand was a denormal value.

342 FUCOMIX

FWAIT (WAIT)

Wait for Unmasked x87 Floating-Point Exceptions

Forces the processor to test for pending unmasked floating-point exceptions before proceeding.

If there is a pending floating-point exception and CR0.NE = 1, a numeric exception (#MF) is generated. If there is a pending floating-point exception and CR0.NE = 0, FWAIT asserts the FERR output signal, then waits for an external interrupt.

This instruction is useful for insuring that unmasked floating-point exceptions are handled before altering the results of a floating point instruction.

FWAIT and WAIT are synonyms for the same opcode.

Mnemonic	Opcode	Description
FWAIT	9B	Check for any pending floating-point exceptions.

Related Instructions

None

rFLAGS Affected

None

x87 Condition Code

x87 Condition Code	Value	Description				
CO	U					
C1	U					
C2	U					
C3	U					
A flag set to 1 or cleared	A flag set to 1 or cleared to 0 is M (modified). Unaffected flags are blank. Undefined flags are U.					

Exception	Real	Virtual 8086	Protected	Cause of Exception
Device not available, #NM	Х	Х	Х	The monitor coprocessor bit (MP) and the task switch bit (TS) of the control register (CR0) were both set to 1.
x87 floating-point exception pending, #MF	Х	Х	X	An unmasked x87 floating-point exception was pending.

FXAM

Floating-Point Examine

Examines the value in ST(0) and sets the C0, C2, and C3 condition code flags in the x87 status word as shown in the x87 Condition Code table below to indicate whether the value is a NaN, infinity, zero, empty, denormal, normal finite, or unsupported value. The instruction also sets the C1 flag to indicate the sign of the value in ST(0) (0 = positive, 1 = negative).

Mnemonic	Opcode	Description
FXAM	D9 E5	Characterize the number in the ST(0) register.

Related Instructions

FCOM, FCOMP, FCOMP, FCOMI, FCOMIP, FICOM, FICOMP, FTST, FUCOM, FUCOMI, FUCOMP, FUCOMPP

rFLAGS Affected

None

x87 Condition Code

C 3	C2	C1	CO	Meaning
0	0	0	0	+unsupported format
0	0	0	1	+NaN
0	0	1	0	-unsupported format
0	0	1	1	-NaN
0	1	0	0	+normal
0	1	0	1	+infinity
0	1	1	0	-normal
0	1	1	1	-infinity
1	0	0	0	+0
1	0	0	1	empty

FXAM 345

C 3	C2	C1	CO	Meaning
1	0	1	0	-0
1	0	1	1	empty
1	1	0	0	+denormal
1	1	1	0	-denormal

Exception	Real	Virtual 8086	Protected	Cause of Exception
Device not available, #NM	X	Х	Х	The emulate bit (EM) or the task switch bit (TS) of the control register (CR0) is set to 1.
x87 floating-point exception pending, #MF	Х	Х	Х	An unmasked x87 floating-point exception was pending.

346 FXAM

FXCH

Floating-Point Exchange

Exchanges the value in ST(0) with the value in any other x87 register. If no operand is specified, the instruction exchanges the values in ST(0) and ST(1).

Use this instruction to move a value from an x87 register to ST(0) for subsequent processing by a floating-point instruction that can only operate on ST(0).

Mnemonic	Opcode	Description
FXCH	D9 C9	Exchange the contents of ST(0) and ST(1).
FXCH ST(i)	D9 C8+ <i>i</i>	Exchange the contents of $ST(0)$ and $ST(i)$.

Related Instructions

FLD, FST, FSTP

rFLAGS Affected

None

x87 Condition Code

x87 Condition Code	Value	Description			
CO	U				
C1	0				
C2	U				
C3	U				
A flag set to 1 or cleared to 0 is M (modified). Unaffected flags are blank. Undefined flags are U.					

FXCH 347

Exception	Real	Virtual 8086	Protected	Cause of Exception
Device not available, #NM	Х	Х	Х	The emulate bit (EM) or the task switch bit (TS) of the control register (CR0) was set to 1.
x87 floating-point exception pending, #MF	Х	Х	Х	An unmasked x87 floating-point exception was pending.
		x87	Floating-Po	int Exception Generated, #MF
Invalid-operation exception (IE) with stack fault (SF)	Х	Х	Х	An x87 stack underflow occurred.

348 FXCH

FXRSTOR

Restore XMM, MMX™, and x87 State

Restores the XMM, MMX, and x87 state. The data loaded from memory is the state information previously saved using the FXSAVE instruction. Restoring data with FXRSTOR that had been previously saved with an FSAVE (rather than FXSAVE) instruction results in an incorrect restoration.

If FXRSTOR results in set exception flags in the loaded x87 status word register, and these exceptions are unmasked in the x87 control word register, a floating-point exception occurs when the next floating-point instruction is executed (except for the no-wait floating-point instructions).

If the restored MXCSR register contains a set bit in an exception status flag, and the corresponding exception mask bit is cleared (indicating an unmasked exception), loading the MXCSR register from memory does not cause a SIMD floating-point exception (#XF).

FXRSTOR does not restore the x87 error pointers (last instruction pointer, last data pointer, and last opcode), except in the relatively rare cases in which the exception-summary (ES) bit in the x87 status word is set to 1, indicating that an unmasked x87 exception has occurred.

The architecture supports two memory formats for FXRSTOR, a 512-byte 32-bit legacy format and a 512-byte 64-bit format. Selection of the 32-bit or 64-bit format is accomplished by using the corresponding effective operand size in the FXRSTOR instruction. If software running in 64-bit mode executes an FXRSTOR with a 32-bit operand size (no REX-prefix operand-size override), the 32-bit legacy format is used. If software running in 64-bit mode executes an FXRSTOR with a 64-bit operand size (requires REX-prefix operand-size override), the 64-bit format is used. For details about the memory image restored by FXRSTOR, see "Saving Media and x87 Processor State" in volume 2.

If the fast-FXSAVE/FXRSTOR (FFXSR) feature is enabled in EFER, FXRSTOR does not restore the XMM registers (XMM0-XMM15) when executed in 64-bit mode at CPL 0. MXCSR is restored whether fast-FXSAVE/FXRSTOR is enabled or not. Software can use CPUID to determine whether the fast-FXSAVE/FXRSTOR feature is available. (See "CPUID" in Volume 3.)

If the operating-system FXSAVE/FXRSTOR support bit (OSFXSR) of CR4 is cleared to 0, the saved image of XMM0–XMM15 and MXCSR is not loaded into the processor. A general-protection exception occurs if there is an attempt to load a non-zero value to the bits in MXCSR that are defined as reserved (bits 31–16).

.

Mnemonic	Opcode	Description
FXRSTOR mem512env	0F AE /1	Restores XMM, MMX [™] , and x87 state from 512-byte memory location.

Related Instructions

FWAIT, FXSAVE

rFLAGS Affected

None

MXCSR Flags Affected

FZ	R	C	PM	UM	ОМ	ZM	DM	IM	DAZ	PE	UE	OE	ZE	DE	IE
М	М	М	M	M	М	M	M	М	M	M	M	М	M	М	М
15	14	13	12	11	10	9	8	7	6	5	4	3	2	1	0

Note:

Exceptions

Exception	Real	Virtual 8086	Protected	Cause of Exception
Invalid opcode, #UD	X	X	Х	The FXSAVE/FXRSTOR instructions are not supported, as indicated by bit 24 of CPUID standard function 1 or extended function 8000_0001h.
	Χ	Х	Х	The emulate bit (EM) of CR0 was set to 1.
Device not available, #NM	Χ	Х	X	The task-switch bit (TS) of CR0 was set to 1.

350 FXRSTOR

A flag that can be set to one or zero is M (modified). Unaffected flags are blank. Shaded fields are reserved.

Exception	Real	Virtual 8086	Protected	Cause of Exception
Stack, #SS	Х	Х	Х	A memory address exceeded the stack segment limit, or was non-canonical.
General protection, #GP	Х	Х	Х	A memory address exceeded the data segment limit or was non-canonical.
			Х	A null data segment was used to reference memory.
	Х	Х	Х	The memory operand was not aligned on a 16-byte boundary.
	Х	Х	Х	Ones were written to the reserved bits in MXCSR.
Page fault, #PF		Х	Х	A page fault resulted from the execution of the instruction.

FXSAVE

Save XMM, MMX™, and x87 State

Saves the XMM, MMX, and x87 state. A memory location that is not aligned on a 16-byte boundary causes a general-protection exception.

Unlike FSAVE and FNSAVE, FXSAVE does not alter the x87 tag bits. The contents of the saved MMX/x87 data registers are retained, thus indicating that the registers may be valid (or whatever other value the x87 tag bits indicated prior to the save). To invalidate the contents of the MMX/x87 data registers after FXSAVE, software must execute an FINIT instruction. Also, FXSAVE (like FNSAVE) does not check for pending unmasked x87 floating-point exceptions. An FWAIT instruction can be used for this purpose.

FXSAVE does not save the x87 pointer registers (last instruction pointer, last data pointer, and last opcode), except in the relatively rare cases in which the exception-summary (ES) bit in the x87 status word is set to 1, indicating that an unmasked x87 exception has occurred.

The architecture supports two memory formats for FXSAVE, a 512-byte 32-bit legacy format and a 512-byte 64-bit format. Selection of the 32-bit or 64-bit format is accomplished by using the corresponding effective operand size in the FXSAVE instruction. If software running in 64-bit mode executes an FXSAVE with a 32-bit operand size (no REX-prefix operand-size override), the 32-bit legacy format is used. If software running in 64-bit mode executes an FXSAVE with a 64-bit operand size (requires REX-prefix operand-size override), the 64-bit format is used. For details about the memory image restored by FXRSTOR, see "Saving Media and x87 Processor State" in volume 2.

If the fast-FXSAVE/FXRSTOR (FFXSR) feature is enabled in EFER, FXSAVE does not save the XMM registers (XMM0-XMM15) when executed in 64-bit mode at CPL 0. MXCSR is saved whether fast-FXSAVE/FXRSTOR is enabled or not. Software can use CPUID to determine whether the fast-FXSAVE/FXRSTOR feature is available. (See "CPUID" in Volume 3.)

If the operating-system FXSAVE/FXRSTOR support bit (OSFXSR) of CR4 is cleared to 0, FXSAVE does not save the image of XMM0–XMM15 or MXCSR. For details about the CR4.OSFXSR bit, see "FXSAVE/FXRSTOR Support (OSFXSR) Bit" in volume 2.

Mnemonic	Opcode	Description
FXSAVE mem512env	0F AE /0	Saves XMM, MMX $^{\text{TM}}$, and x87 state to 512-byte memory location.

352 FXSAVE

Related Instructions

FINIT, FNSAVE, FRSTOR, FSAVE, FXRSTOR, LDMXCSR, STMXCSR

rFLAGS Affected

None

MXCSR Flags Affected

None

Exception	Real	Virtual 8086	Protected	Cause of Exception
Invalid opcode, #UD	Х	Х	Х	The FXSAVE/FXRSTOR instructions are not supported, as indicated by bit 24 of CPUID standard function 1 or extended function 8000_0001h.
	Х	Х	Х	The emulate bit (EM) of CR0 was set to 1.
Device not available, #NM	Х	Х	Х	The task-switch bit (TS) of CR0 was set to 1.
Stack, #SS	Х	Х	Х	A memory address exceeded the stack segment limit, or was non-canonical.
General protection, #GP	Х	Х	Х	A memory address exceeded the data segment limit or was non-canonical.
			Х	A null data segment was used to reference memory.
			Х	The destination operand was in a non-writable segment.
	Х	Х	Х	The memory operand was not aligned on a 16-byte boundary.
Page fault, #PF		Х	Х	A page fault resulted from the execution of the instruction.

FXTRACT

Floating-Point Extract Exponent and Significand

Extracts the exponent and significand portions of the floating-point value in ST(0), stores the exponent in ST(0), and then pushes the significand onto the x87 register stack. After this operation, the new ST(0) contains a real number with the sign and value of the original significand and an exponent of 3FFFh (biased value for true exponent of zero), and ST(1) contains a real number that is the value of the original value's true (unbiased) exponent.

The FXTRACT instruction is useful for converting a double-extended-precision number to its decimal representation.

If the zero-divide-exception mask (ZM) bit of the x87 control word is set to 1 and the source value is ± 0 , then the instruction stores $\pm zero$ in ST(0) and an exponent value of $-\infty$ in register ST(1).

Mnemonic	Opcode	Description
FXTRACT	D9 F4	Extract the exponent and significand of ST(0), store the exponent in ST(0), and push the significand onto the x87 register stack.

Related Instructions

FABS, FPREM, FRNDINT, FCHS

rFLAGS Affected

None

x87 Condition Code

x87 Condition Code	Value	Description				
CO	U					
C1	0	x87 stack underflow, if an x87 register stack fault was detected.				
Ci	1	x87 stack overflow, if an x87 register stack fault was detected.				
C2	U					
C3	U					
A flag set to 1 or cleared to 0 is M (modified). Unaffected flags are blank. Undefined flags are U.						

354 FXTRACT

Exception	Real	Virtual 8086	Protected	Cause of Exception
Device not available, #NM	Х	Х	Х	The emulate bit (EM) or the task switch bit (TS) of the control register (CR0) is set to 1.
x87 floating-point exception pending, #MF	Х	Х	Х	An unmasked x87 floating-point exception was pending.
		x87 l	Floating-Poi	nt Exception Generated, #MF
Invalid-operation exception (IE)	Х	Х	Х	A source operand was an SNaN value or an unsupported format.
Invalid-operation exception (IE) with	Х	Х	Х	An x87 stack underflow occurred.
stack fault (SF)	X	Χ	Х	An x87 stack overflow occurred.
Denormalized-oper- and exception (DE)	Х	Х	Х	A source operand was a denormal value.
Zero-divide exception (ZE)	Х	Х	Х	The source operand was ±zero.

FYL2X

Floating-Point $y * Log_2(x)$

Computes $(ST(1) * log_2(ST(0)))$, stores the result in ST(1), and pops the x87 register stack. The value in ST(0) must be greater than zero.

If the zero-divide-exception mask (ZM) bit in the x87 control word is set to 1 and ST(0) contains ±zero, the instruction returns ∞ with the opposite sign of the value in register ST(1).

Mnemonic	Opcode	Description
FYL2X	D9 F1	Replace $ST(1)$ with $ST(1) * log_2(ST(0))$, then pop the x87 register stack.

Related Instructions

FYL2XP1, F2XM1

rFLAGS Affected

None

x87 Condition Code

x87 Condition Code	Value	Description	
C0	U		
	0	x87 stack underflow, if an x87 register stack fault was detected.	
C1	0	Result was rounded down, if a precision exception was detected.	
	1	Result was rounded up, if a precision exception was detected.	
C2	U		
A flag set to 1 or cleared to 0 is M (modified). Unaffected flags are blank. Undefined flags are U.			

356 FYL2X

Exception	Real	Virtual 8086	Protected	Cause of Exception
Device not available, #NM	Х	Х	Х	The emulate bit (EM) or the task switch bit (TS) of the control register (CR0) was set to 1.
x87 floating-point exception pending, #MF	Х	Х	Х	An unmasked x87 floating-point exception was pending.
	•	x87	Floating-Poi	nt Exception Generated, #MF
Invalid-operation exception (IE)	Х	Х	Х	A source operand was an SNaN value or an unsupported format.
. , ,	Х	Х	Х	The source operand in ST(0) was a negative finite value (not -zero).
	X	Х	X	The source operand in ST(0) was +1 and the source operand in ST(1) was ±infinity.
	Х	Х	Х	The source operand in ST(0) was -infinity.
	X	Х	Х	The source operand in ST(0) was ±zero or ±infinity and the source operand in ST(1) was ±zero.
Invalid-operation exception (IE) with stack fault (SF)	Х	Х	Х	An x87 stack underflow occurred.
Denormalized-oper- and exception (DE)	Х	Х	Х	A source operand was a denormal value.
Zero-divide exception (ZE)	Х	Х	Х	The source operand in ST(0) was ±zero and the source operand in ST(1) was a finite value.
Overflow exception (OE)	Х	Х	Х	A rounded result was too large to fit into the format of the destination operand.
Underflow exception (UE)	Х	Х	Х	A rounded result was too small to fit into the format of the destination operand.
Precision exception (PE)	Х	Х	Х	A result could not be represented exactly in the destination format.

FYL2XP1

Floating-Point $y * Log_2(x+1)$

Computes $(ST(1) * log_2(ST(0) + 1.0))$, stores the result in ST(1), and pops the x87 register stack. The value in ST(0) must be in the range sqrt(1/2)-1 to sqrt(2)-1.

Mnemonic	Opcode	Description
FYL2XP1	D9 F9	Replace ST(1) with $ST(1) * log_2(ST(0) + 1.0)$, then pop the x87
		register stack.

Related Instructions

FYL2X, F2XM1

rFLAGS Affected

None

x87 Condition Code

x87 Condition Code	Value	Description	
CO	U		
	0	x87 stack underflow, if an x87 register stack fault was detected.	
C1	0	Result was rounded down, if a precision exception was detected.	
	1	Result was rounded up, if a precision exception was detected.	
C2	U		
C3	U		
A flag set to 1 or cleared to 0 is M (modified). Unaffected flags are blank. Undefined flags are U.			

358 FYL2XP1

Exception	Real	Virtual 8086	Protected	Cause of Exception
Device not available, #NM	Х	Х	Х	The emulate bit (EM) or the task switch bit (TS) of the control register (CRO) was set to 1.
x87 floating-point exception pending, #MF	Х	Х	Х	An unmasked x87 floating-point exception was pending.
	•	x87	Floating-Poi	nt Exception Generated, #MF
Invalid-operation exception (IE)	Х	Х	Х	A source operand was an SNaN or unsupported format.
. , ,	Х	Х	Х	The source operand in $ST(0)$ was ± 0 and the source operand in $ST(1)$ was $\pm infinity$.
Invalid-operation exception (IE) with stack fault (SF)	Х	Х	Х	An x87 stack underflow occurred.
Denormalized-oper- and exception (DE)	Х	Х	Х	A source operand was a denormal value.
Overflow exception (OE)	Х	Х	Х	A rounded result was too large to fit into the format of the destination operand.
Underflow exception (UE)	Х	Х	Х	A rounded result was too small to fit into the format of the destination operand.
Precision exception (PE)	Х	Х	Х	A result could not be represented exactly in the destination format.

26569-Rev. 3.04-September 2003

360 FYL2XP1

Index

Numerics	FCOMIx	252
16-bit mode xvii	FCOMx	249
32-bit mode xvii		254
64-bit mode xvii	FDECSTP	256
A	FDIVRx	261
	FDIVx	258
addressing	FEMMS	21
RIP-relative xxiii	FFREE	264
В	FICOMx	265
biased exponent xvii		267
C	FINCSTP	269
commit xviii		271
compatibility mode xviii	FISTx	27 3
condition codes	FLD	276
x87		278
CVTPD2PI 4	FLDCW	279
CVTPI2PD		281
CVTPI2PS		283
CVTPS2PI		285
CVTTPD2PI		287
CVTTPS2PI		289
CV11F32F1 1/		291
D		293
direct referencing xviii	flush	xix
displacements xviii		294
double quadword xviii		245
doubleword xviii		271
E	FNOP	297
eAX-eSP register xxiv	FNSAVE 22,	312
effective address size xix		325
effective operand size xix		327
eFLAGS register xxv	FNSTSW	329
eIP register xxv	FPATAN	298
element xix		300
EMMS 20	FPREM1	303
endian order xxvii		306
exceptions xix		308
exponent xvii	FRSTOR 24,	310
F	FSAVE	312
-	FSCALE	314
F2XM1	FSIN	316
FABS		318
FADDx	FSQRT	320
FBLD		322
FBSTP 241	FSTCW	325
FCHS		327
FCLEX		329
FCMOVcc		334

FSUBx	0
FTST 337	octword xxi
FUCOMIx 341	offset xxi
FUCOMx 339	overflowxxii
FWAIT 343	P
FXAM 345	•
FXCH	packed xxii
FXRSTOR	PACKSSDW44
FXSAVE	PACKSSWB
FXTRACT	PACKUSWB 48
FYL2X	PADDB 50
FYL2XP1	PADDD 52
F1L2AP1 35/	PADDQ 54
	PADDSB 56
IGNxx	PADDSW 58
indirect xx	PADDUSB
instructions	PADDUSW
3DNow! TM	PADDW
64-bit media	PAND
SSE	PANDN 68
x87	
X0/	PAVGB 70
L	PAVGUSB 72
legacy mode xx	PAVGW 74
legacy x86 xx	PCMPEQB
long mode xx	PCMPEQD 78
LSBxx	PCMPEQW 80
lsbxx	PCMPGTB 82
	PCMPGTD 84
M .	PCMPGTW 86
mask xxi	PEXTRW 88
MASKMOVQ 31	PF2ID 90
MBZ xxi	PF2IW 92
modes	PFACC 95
16-bit xvii	PFADD
32-bit xvii	PFCMPEQ
64-bit xvii	PFCMPGE 104
compatibility xvii	PFCMPGT
legacy xx	PFMAX
long xx	PFMIN
protected xxii	
real xxii	PFMUL
virtual-8086 xxiv	PFNACC
moffset xxiv	PFPNACC
	PFRCP 125
MOVD 33	PFRCPIT1 128
MOVDQ2Q	PFRCPIT2 131
MOVNTQ	PFRSQIT1 134
MOVQ 40	PFRSQRT 137
MOVQ2DQ	PFSUB 140
MSB xxi	PFSUBR 143
msb xxi	PI2FD 146
MSR xxv	PI2FW
	PINSRW 150
	130

PMADDWD	152
PMAXSW	154
PMAXUB	156
PMINSW	158
PMINUB	160
PMOVMSKB	162
PMULHRW	164
PMULHUW	166
PMULHW	168
PMULLW	170
PMULUDQ	172
POR	174
protected mode	xxii
PSADBW	176
PSHUFW	178
PSLLD	181
PSLLQ	183
PSLLW	185
PSRAD	187
PSRAW	189
PSRLD	192
PSRLQ	194
PSRLW	196
PSUBB	198
PSUBD	200
PSUBQ	202
PSUBSB	204
PSUBSW	206
PSUBUSB	208
PSUBUSW	210
PSUBW	212
PSWAPD	214
PUNPCKHBW	216
PUNPCKHDQ	218
PUNPCKHWD	220
PUNPCKLBW	222
PUNPCKLDQ	224
PUNPCKLWD	226
PXOR	228
0	
quadword	vvii
-	ЛЛП
R	
r8-r15	
rAX-rSP	
RAZ	xxii
real address mode. See real mode	
real mode	xxii
registers	
eAX-eSP	
eFLAGS	
eIP	XXV

r8–r15	XXV
rAX-rSP	xxvi
rFLAGS	xxvi
rIP	xxvi
relative	
revision history	. xiii
rFLAGS register	xxvi
rIP register	xxvi
RIP-relative addressing	xxiii
S	
set	xxiii
SSE	xxiii
SSE-2	xxiii
sticky bits	xxiii
Т	
TSS	xxiii
U	
underflow	xxiii
V	
vector	xxiii
virtual-8086 mode	xxiv

26569-Rev. 3.04-September 2003

362 Index